

HR ANALYTICS DASHBOARD

Human Resources

Research & Develop...

Sales

Gender

Male

Female

150

87

Count of Employee

1470

Attrition Count

237

Count of Employee

16.1%

Average Age

37

Average Salary

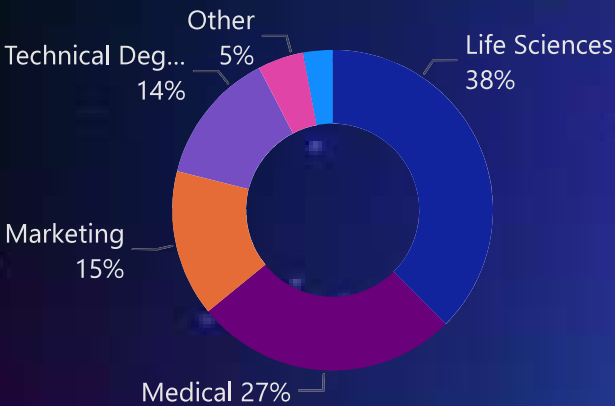
6.5K

Average yrs

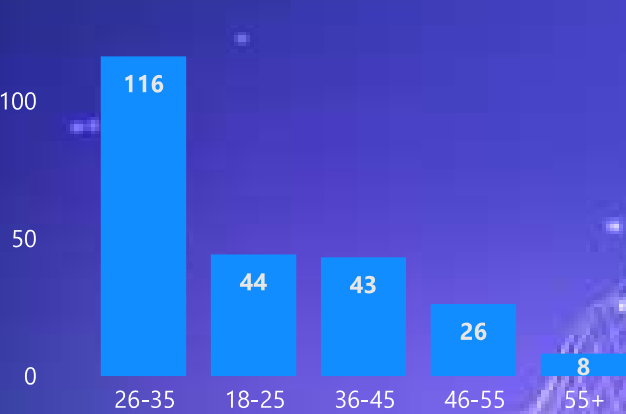
7

MaritalStatus

Attrition by EducationField

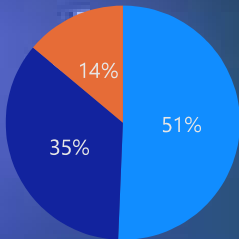


Attrition by Age

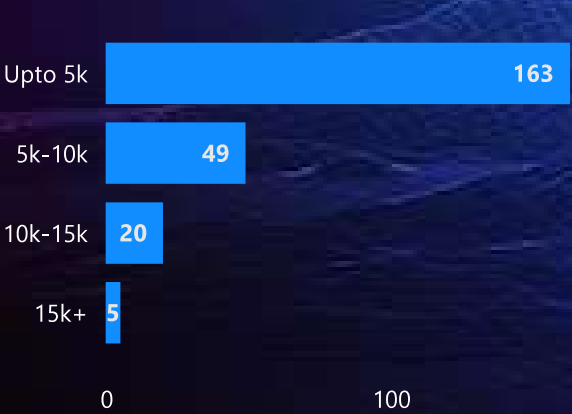


Attrition by Rating

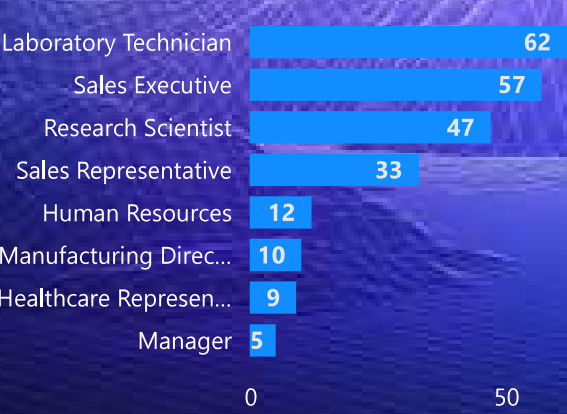
| JobRole | 1 | 2 | 3 | 4 | Total |
|---------------------------|----|----|----|---|-------|
| Laboratory Technician | 14 | 15 | 27 | 6 | 62 |
| Sales Executive | 6 | 18 | 29 | 4 | 57 |
| Research Scientist | 3 | 12 | 27 | 5 | 47 |
| Sales Representative | 0 | 6 | 19 | 8 | 33 |
| Human Resources | 0 | 2 | 9 | 1 | 12 |
| Manufacturing Director | 1 | 2 | 6 | 1 | 10 |
| Healthcare Representative | 1 | 2 | 5 | 1 | 9 |
| Manager | 0 | 1 | 3 | 1 | 5 |
| Research Director | 0 | 0 | 2 | 0 | 2 |



Attrition by Department



Attrition by Job Role



Attrition by Job Role

