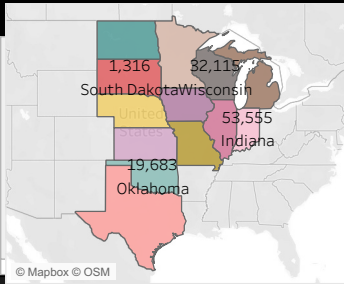


## Primary Region

Primary Re..

Central

	Central
Avg. Sales Per Order	427
Count Of Orders	2,323
Discount	558
Number of Orders	1,175
No. Of Product Sales	1,310
Number Of Customers	629
Total Sales	501,240
Profit	39,706
Central	1/3/2014

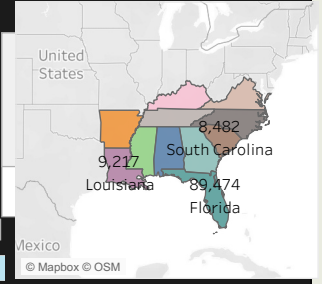


## Secondary Region

Secondary ..

South

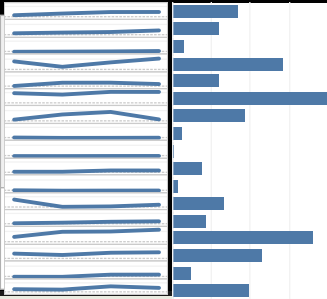
	South
Avg. Sales Per Ord..	477
Count Of Orders	1,620
Discount	239
Number of Orders	822
No. Of Product Sal..	1,057
Number Of Custom..	512
Total Sales	771,733



South 1/6/2014

## Primary Region - Sales

Sub-Catego..	Max. Sales	Min. Sales	Total Sales
Accessories	\$1,928.78	\$1.98	\$33,956.08
Appliances	\$2,405.20	\$0.44	\$23,582.03
Art	\$209.94	\$1.34	\$5,765.34
Binders	\$9,892.74	\$0.56	\$56,923.28
Bookcases	\$2,396.27	\$67.99	\$24,157.18
Chairs	\$3,504.90	\$26.64	\$85,230.65
Copiers	\$17,499.95	\$319.98	\$37,259.57
Envelopes	\$604.66	\$1.63	\$4,636.87
Fasteners	\$58.37	\$1.81	\$778.03
Furnishings	\$1,336.44	\$1.89	\$15,254.37
Labels	\$491.55	\$2.09	\$2,451.47



## Secondary Region - Sales

Sub-Categ..	Max. Sales	Min. Sales	Total Sales
Accessories	\$2,249.91	\$1.58	\$27,276.75
Appliances	\$2,104.55	\$5.20	\$19,525.33
Art	\$265.86	\$1.34	\$4,655.62
Binders	\$6,354.95	\$1.17	\$37,030.34
Bookcases	\$1,628.82	\$61.96	\$10,899.36
Chairs	\$2,803.92	\$33.94	\$45,176.45
Copiers	\$2,999.95	\$479.98	\$9,299.76
Envelopes	\$311.15	\$2.90	\$3,345.56
Fasteners	\$55.10	\$1.98	\$503.32
Furnishings	\$1,196.86	\$2.78	\$17,306.68
Labels	\$491.55	\$2.61	\$2,353.18

