

Build A Employee Travel Approval Application

821920114021- S.G.Rangith

821920114019-R.Rahul

821920114012-S.Krishnan

821920114011-R.Kabilan



23 Items - Sorted By App Name - Filtered By All categories/home - Toggle Time

	App Name	Developer Name	Description	Last Modified	App	Vis	
1	All Tools	AllToolSet		02/11/2023, 9.	Classic		
2	Analytics Studio	Analytics	Build CRM Anal.	02/11/2023, 9.	Classic		
3	App Launcher	AppLauncher	App Launcher fu.	02/11/2023, 9.	Classic		
4	Build Solutions	LightningBuild	Builder and im.	02/11/2023, 9.	Lightning		
5	Community	Community	Salesforce CRM	02/11/2023, 9.	Classic		
6	Custom	Custom	Salesforce CRM	02/11/2023, 9.	Classic		
7	Data Manager	DataManager	Use Data Manag.	02/11/2023, 9.	Lightning		
8	Digital Experie.	SalesforceMR	Marketing cont.	02/11/2023, 9.	Lightning		
9	Lightning Page	LightningPage	Use Adaptive u.	02/11/2023, 9.	Lightning		
10	Marketing	Marketing	Start-to-End u.	02/11/2023, 9.	Classic		
11	Platform	Platform	The Fundament	02/11/2023, 9.	Classic		
12	Quote Manage.	QuoteManage.	Create and man.	02/11/2023, 9.	Lightning		
13	Sales	Sales	The world's mos.	02/11/2023, 9.	Classic		
14	Sales	LightningSales	Manage your sal.	02/11/2023, 9.	Lightning		
15	Sales Console	LightningSalesC.	vLightning Expe.	02/11/2023, 9.	Lightning		
16	Salesforce Chat.	Chatbot	The Salesforce	02/11/2023, 9.	Classic		
17	Salesforce SaaS	LightningSaaS	Set up personal	02/11/2023, 9.	Lightning		
18	Service	Service	Manage custom.	02/11/2023, 9.	Classic		
19	Service Console	LightningService	vLightning Expe.	02/11/2023, 9.	Lightning		
20	Site.com	Sites	Build presen.	02/11/2023, 9.	Classic		
21	Salesforce.com At.	BusinessFlowC	Get started with	02/11/2023, 9.	Lightning		

App Details & Branding

Lightning app a name and description. Upload an image and choose the highlight color for its navigation bar.

App Details

• App Name ⓘ

Travel approval

• Developer Name ⓘ

Travel_approvals

Description ⓘ

Enter a description...

App Branding

Image ⓘ



Primary Color Hex

Value ⓘ



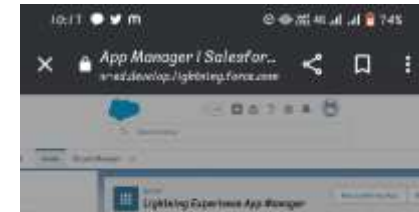
#0070D2

Org Theme Options

☐ Use the app's image and color instead of the org's custom theme

App Launcher Preview





Please note that this page is a work in progress and the layout of the page is subject to change without notice. We are currently working on the page and will update it as soon as it is ready.

Navigation and Home Feature

- Navigation Style
 - Navigation Style
 - Navigation Style

- Navigation Style
 - Navigation Style
 - Navigation Style

- Navigation Style
 - Navigation Style
 - Navigation Style

Navigation and Home Feature

- Navigation Style
 - Navigation Style
 - Navigation Style

- Navigation Style
 - Navigation Style
 - Navigation Style

- Navigation Style
 - Navigation Style
 - Navigation Style

Add utility item

Full
page
width
at

The utility bar is a fixed footer that opens components in docked panels. Available only when the app is viewed in Lightbox Experience on a desktop.



To enable the utility bar for this app, add a utility item.

Full

Stop

Play

Use

Can

Use

Discover
using Global Search.

Management solution from Service Cloud.

Discover

Get Started

Navigation Items

Available on  Check for updates



New Lightning App

Navigation Items

Choose the items to include in the app, and arrange the order in which they appear. Users can personalize the navigation to add or remove items, but users can't remove or rename the items that you add. Some navigation items are available only for phone or only for desktop. These items are dropped from the navigation bar when the app is shown in a format that the item doesn't support.

Available Items

-  Account
-  Alert Settings
-  All Sites
-  Alternative Payment M.
-  Assignment
-  App Launcher
-  Appointment Categories
-  Appointment Locations
-  Approval Requests
-  Recent Action Items

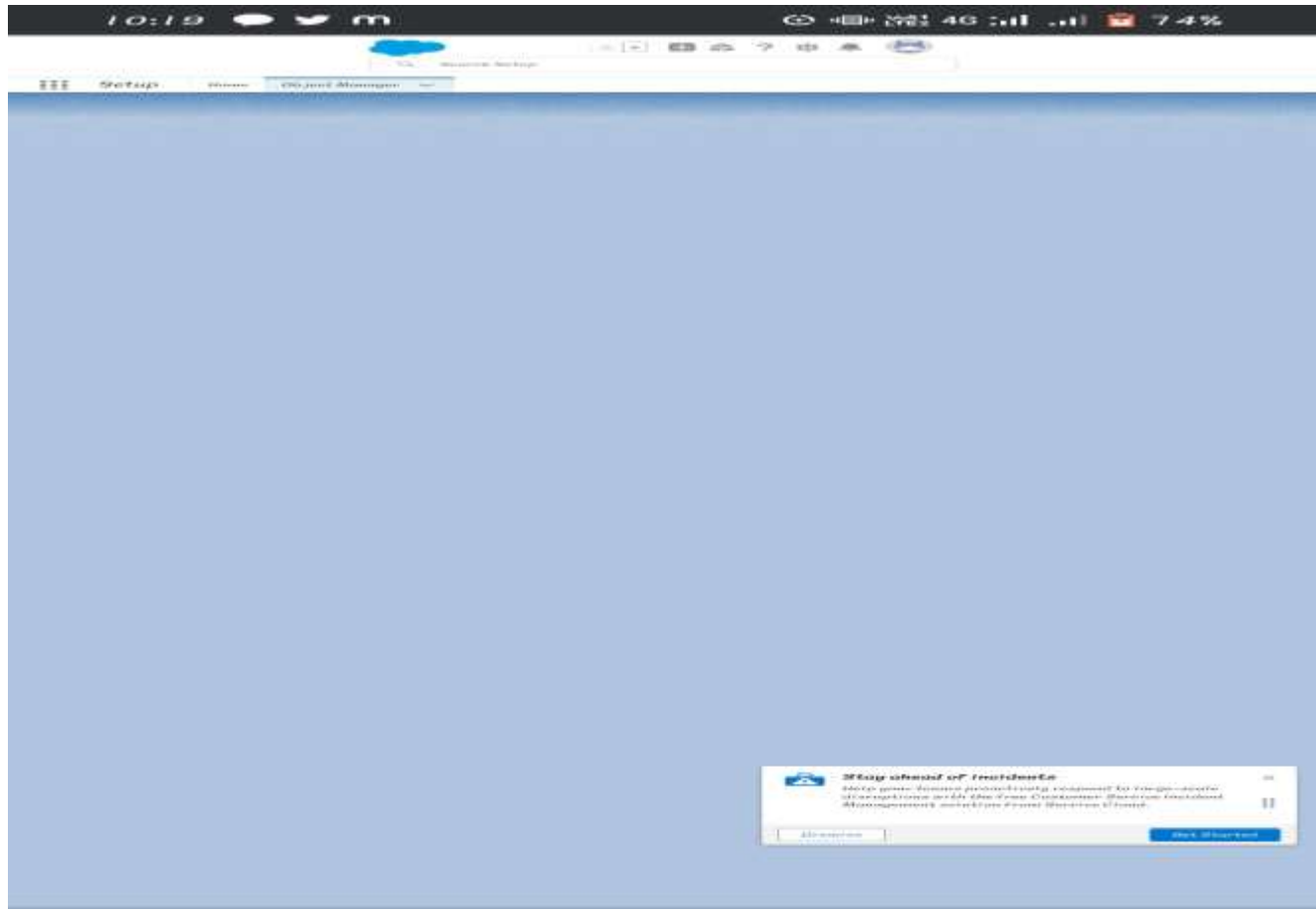
Selected Items

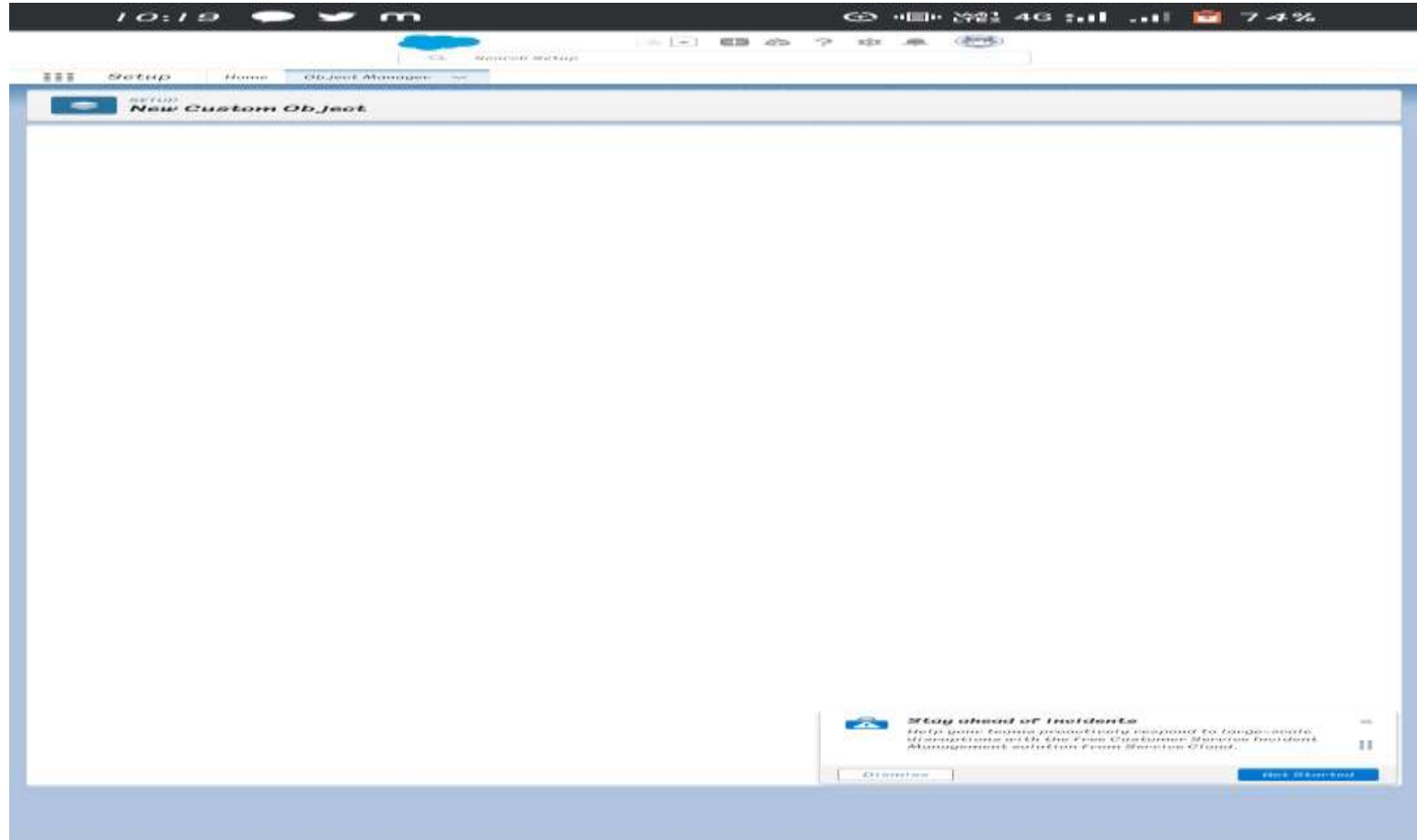
No items selected

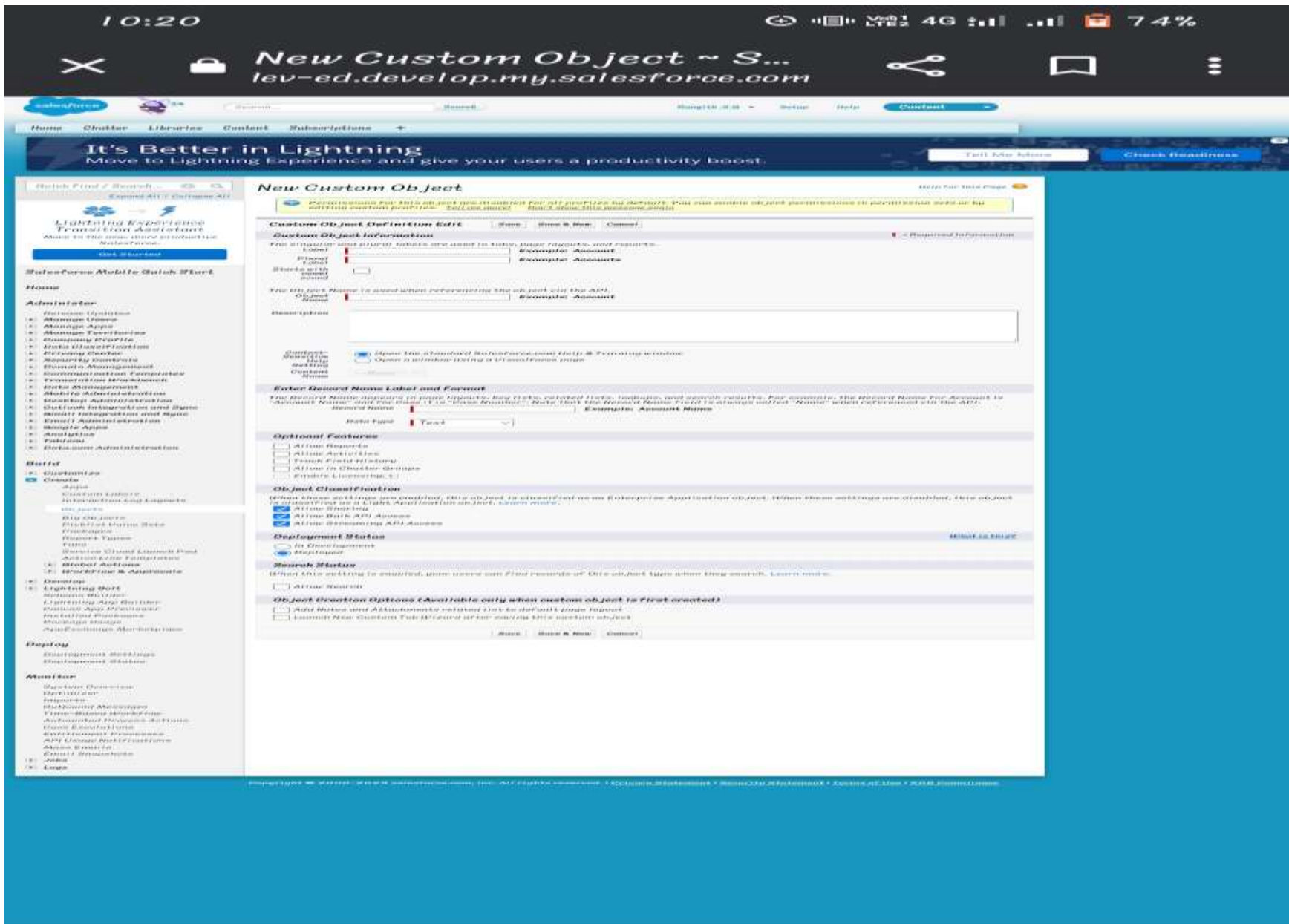
Back

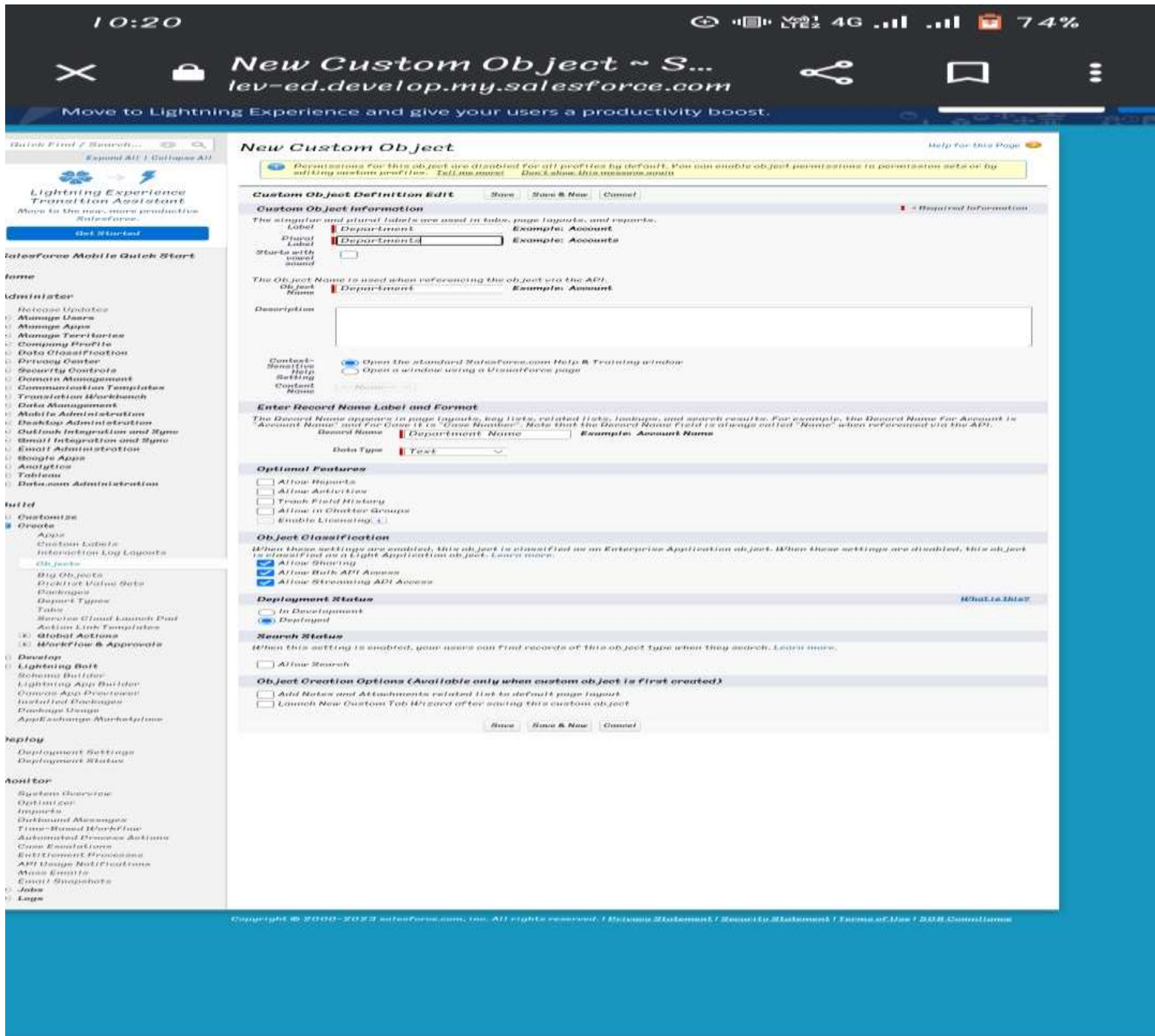
Next











10:21

4G 74%



New Custom Object ~ S...
lev-ed.develop.my.salesforce.com



abled, your users can find records of t

ions (Available only when custom o

achments related list to default page l

n Tab Wizard after saving this custom

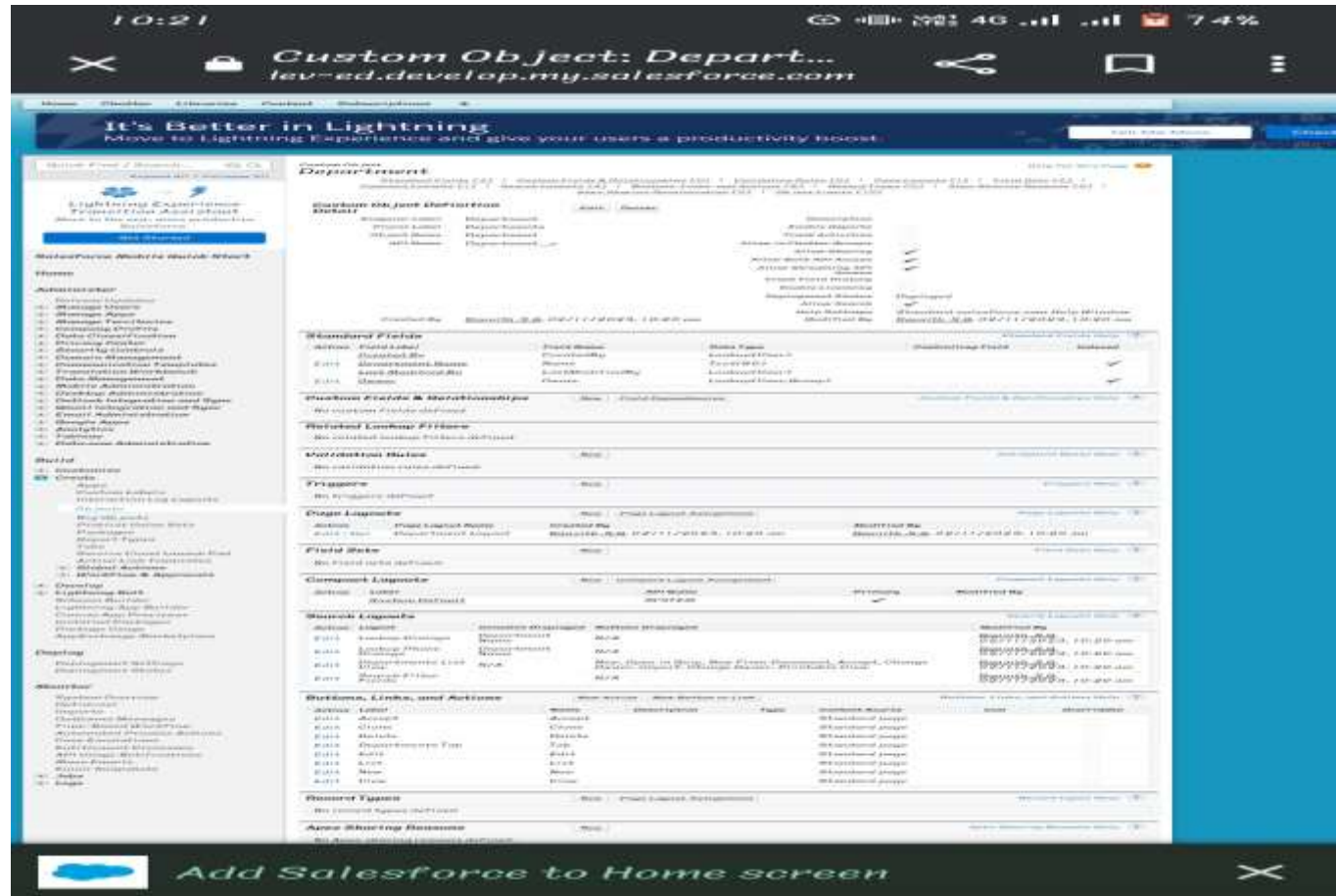
Saving...

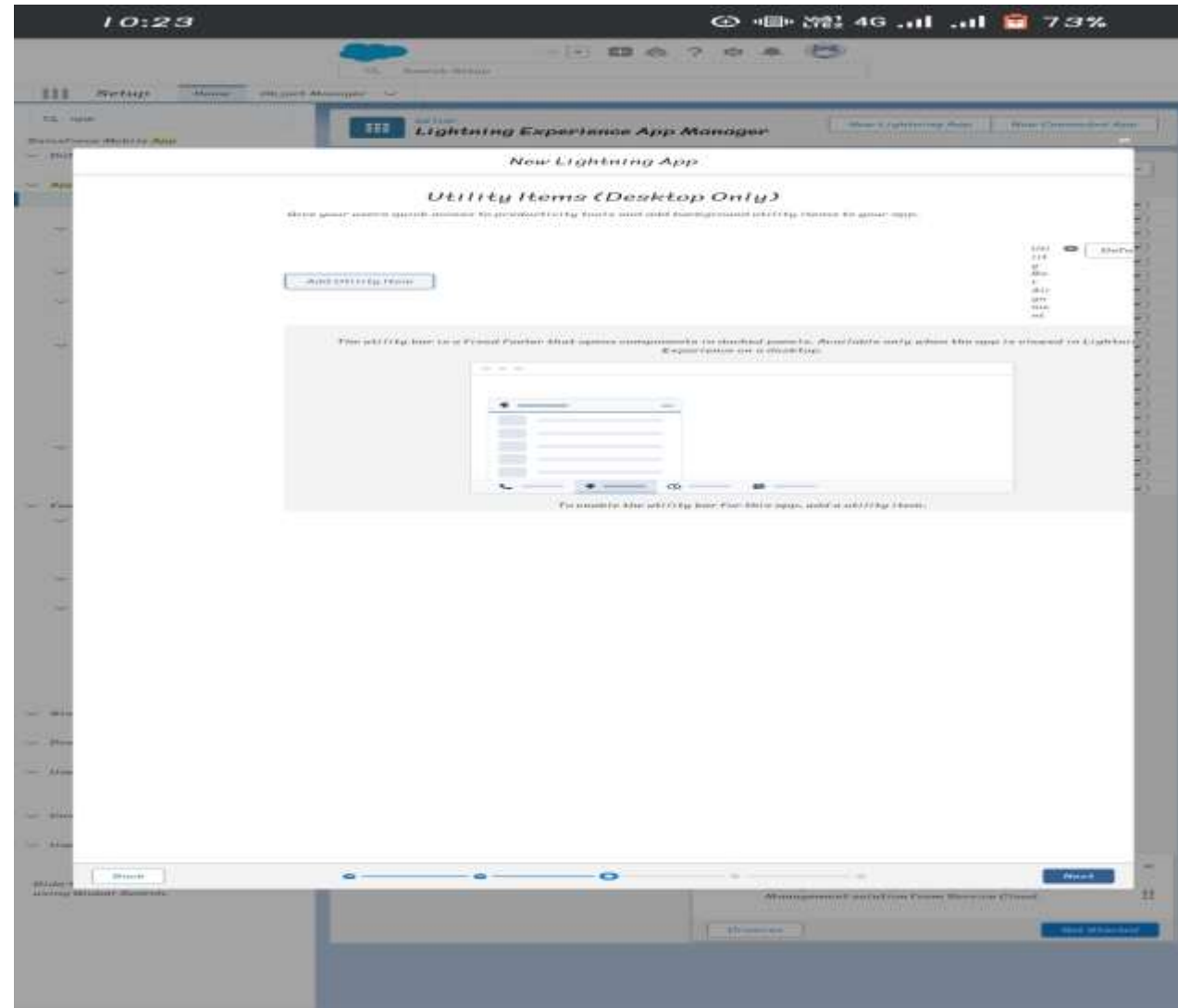
Saving...



Add Salesforce to Home screen







11:12 4G 68%

ed.develop.my.salesforce.com

Home Chatter Libraries Content Subscriptions

It's Better in Lightning
Move to Lightning Experience and give your users a productivity boost.

Lightning Experience Transition Assistant

Get Started

Administer

Reference Architecture

Manage Users

Manage Apps

Manage Territories

Company Profile

Data Classification

Erasing Center

Security Controls

Domain Management

Communication Templates

Translation Workbench

Data Management

Mobile Administration

Desktop Administration

Outlook Integration and Sync

Email Integration and Sync

Email Administration

Google Apps

Analytics

Yammer

Data.com Administration

Build

Customize

Create

Apps

Custom Labels

Integration Log Loader

Site Maps

Product Matrix Maps

Protections

Report Pages

Flows

Service Cloud Launch Pad

Account Link Management

Global Actions

Workflow & Approvals

Develop

Lightning Tools

Reference Architecture

Lightning App Builder

Custom App Resources

New Custom Object

Permissions for this object are disabled for all profiles by default. You may enable object permissions in editing custom profiles. [Full document](#) [Don't show this message again](#)

Custom Object Definition Edit

Save Back & Stop Import

Custom Object Information

The singular and plural labels are used in tabs, page reports, and reports.

Label

Expense Item

Example: Account

Plural Label

Expense Items

Example: Accounts

Share with users

☐

The Object Name is used when referencing the object via the API.

Object Name

Expense_Item

Example: Account

Description

Default Settings

Open the standard Salesforce.com Help & Training window

Open a window using a Visualforce page

Enter Record Name Label and Format

The Record Name appears in page reports, log data, related lists, layouts, and search results. For example, the record "Account Name" and for this it is "Expense Number". Note that the Record Name field is always called "Name" when it is used.

Record Name

Expense Item Name

Example: Account Name

Data Type

Text

Optional Features

☐ Allow Reports

☐ Allow Analytics

☐ Enable Field History

☐ Allow in Chatter Groups

☐ Enable Lightning

Object Classification

When these settings are enabled, this object is classified as an Enterprise Application Object. When these settings are disabled, this object is classified as a Lightning Application Object. Learn more.

☒ Allow Sharing

☒ Allow Bulk API Access

☒ Allow Streaming API Access

Deployment Status

☐ In Development

☒ Deployed

Search Status

When this setting is enabled, your users can find records of this object type when they search. Learn more.

☐ Allow Search

Object Creation Options (Available only when custom object is first created)

☐ Add Notes and Attachments related list to default page layout

Add Salesforce to Home screen

11:13 4G 68%

id.develop.lightning.force.com

Search Setup

Setup

Home

Object Manager

Tab

Feature Settings

Analytics

Tableau

Tableau Embedding

User Interface

Loaded Console Tab Limit

Rename Tabs and Labels

Tab

Didn't find what you're looking for? Try using Global Search.

SETUP Home

Get Started with Einstein Bots

Launch an AI-powered bot to automate your digital connections.

Get Started

Most Recently Used

4 Items

NAME

Expenses Item

Travel Approval

Department

Rangith .S.G

