

Sales Insight Dashboard

ORDER

2012

2013

2014

2015

Total Quantity

178.31K

Total Order

51.29K

Total Discount

7.33K

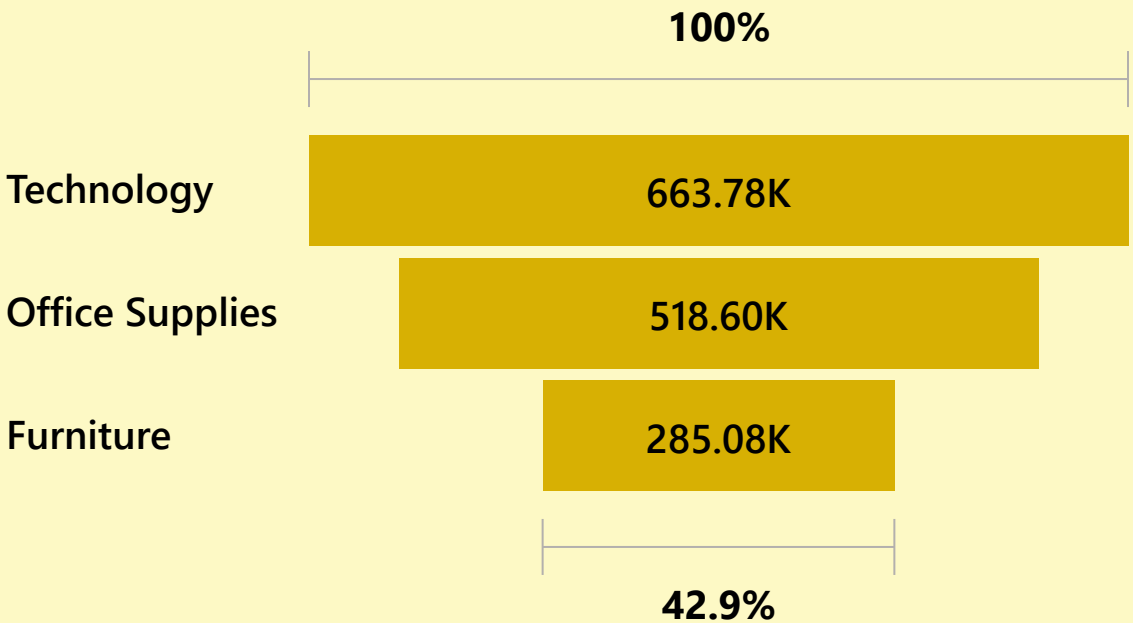
Total Sales

12.64M

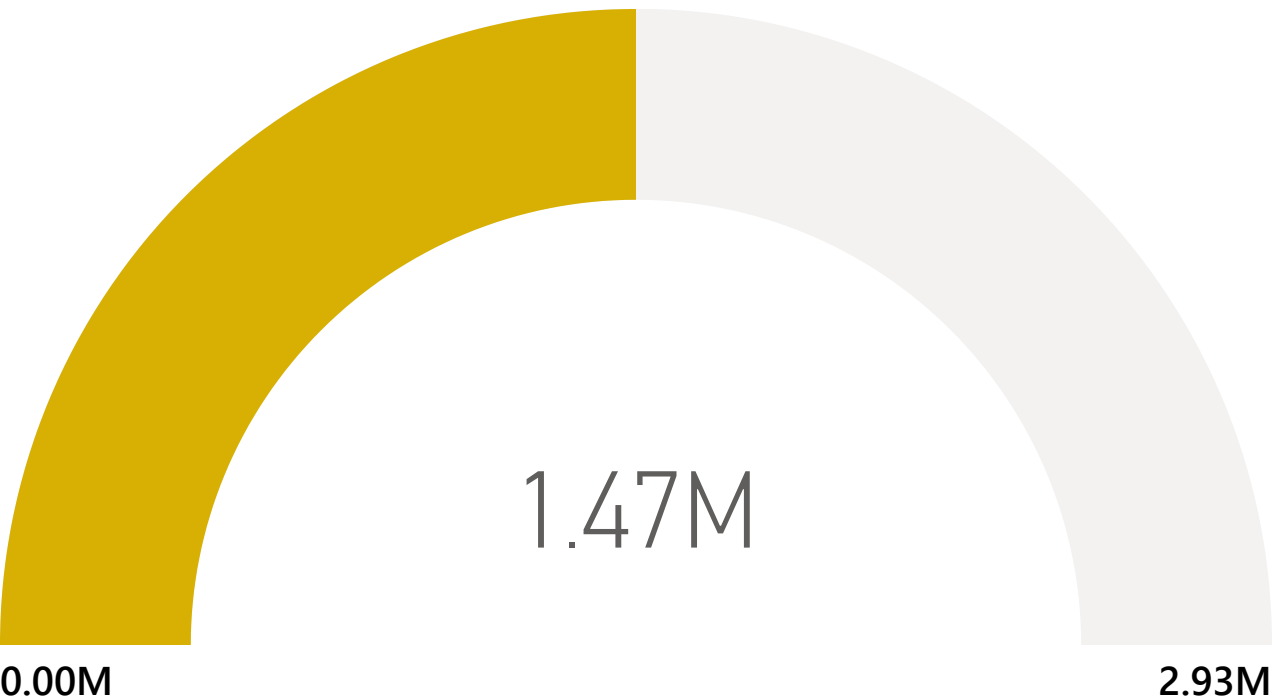
Total Profit

1.47M

Profit by Category



Profit by sales



Sales Insight Dashboard

CATEGORY

2012

2013

2014

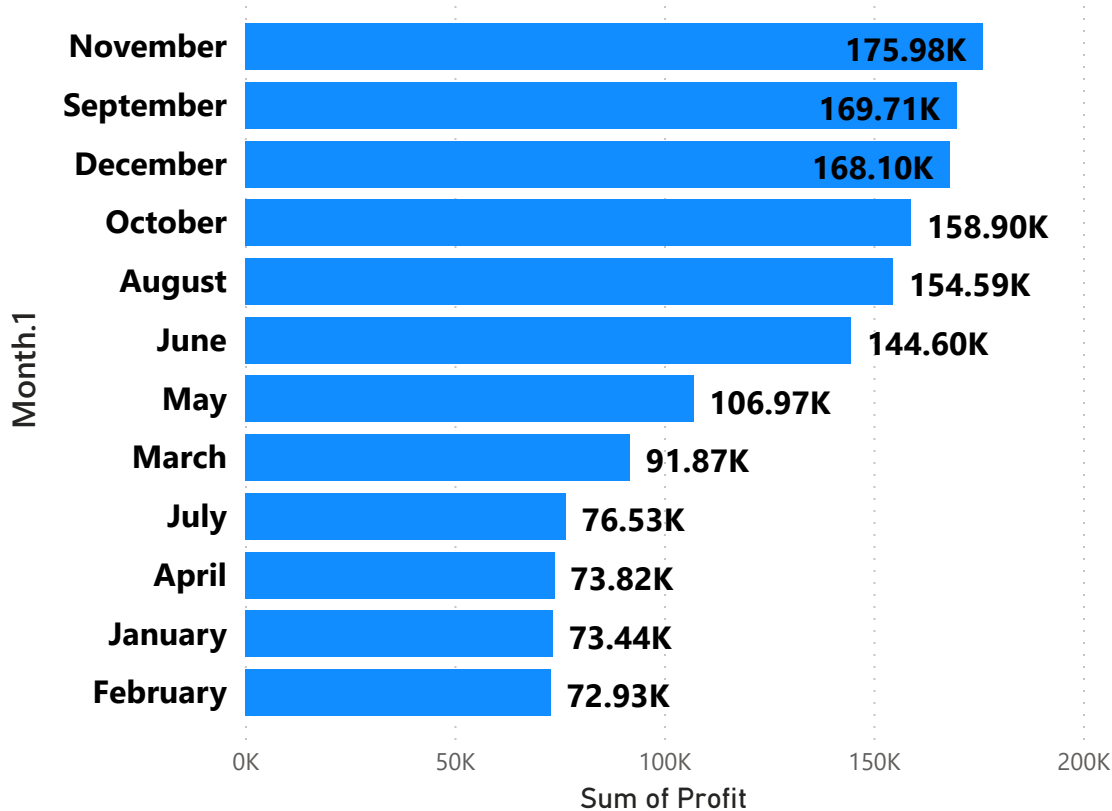
2015

Furniture

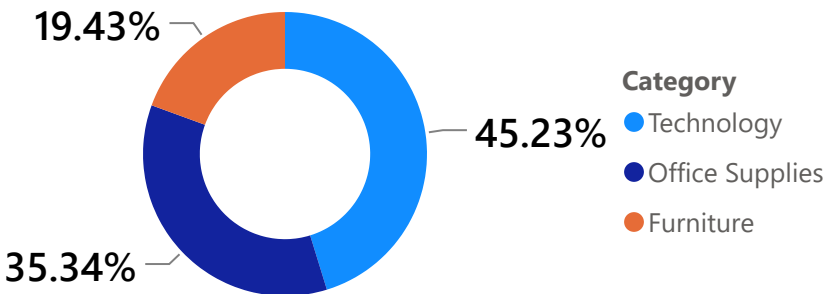
Office Supplies

Technology

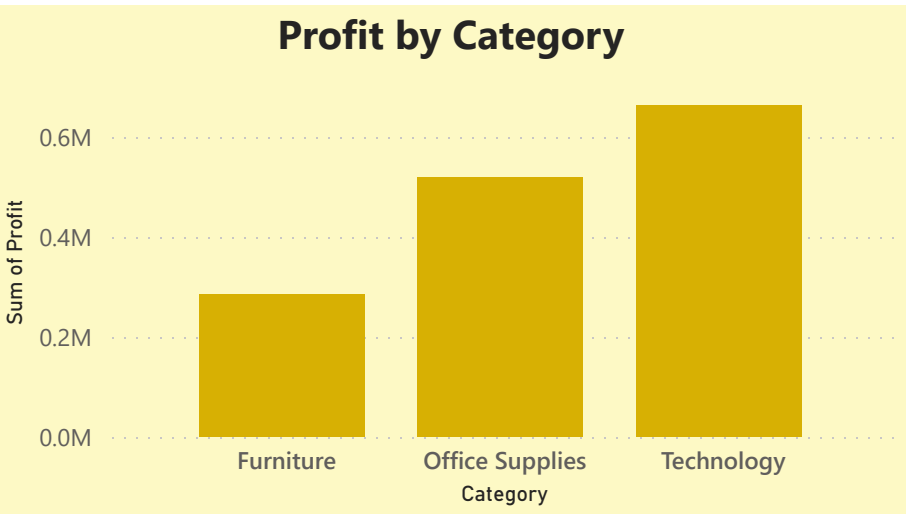
Profit by Month



Profit by sales



Profit by Category



Total Profit

1.47M

Total Sales

12.64M

Total Quantity

178.31K

Total Order

51.29K

Sales Insight Dashboard

CATEGORY

2012

2013

2014

2015

- ☐ Australia
- ☐ Bangladesh
- ☐ China
- ☐ Cuba
- ☐ El Salvador
- ☐ France
- ☐ Germany
- ☐ India
- ☐ Japan
- ☐ Mexico
- ☐ Nicaragua
- ☐ Russia
- ☐ Spain
- ☐ United Kingd...
- ☐ United States

Profit by Month

Category ● Furniture ● Office Supplies ● Technology



Microsoft Bing

© 2022 TomTom, © 2023 Microsoft Corporation, © OpenStreetMap

Country with city by sales

Country	City	Sum of Sales	Sum of Profit
United States	New York City	44363	10,196.17
United States	Seattle	23534	5,074.84
United Kingdom	London	20135	4,793.30
Nicaragua	Managua	18389	4,708.64
United States	Minneapolis	10631	4,695.20
United States	San Francisco	30987	4,293.07
United States	Los Angeles	28876	4,096.55
Austria	Vienna	16999	4,072.56
El Salvador	San Salvador	11100	3,369.75
Japan	Fuji	7507	3,033.99
China	Shanghai	9043	2,931.87
Australia	Gold Coast	16659	2,819.21
China	Suzhou	11594	2,817.87
Total		269296	62,004.98

Sales Insight Dashboard

RETURN

2012

2013

2014

2015

Total Quantity

178.31K

Total Order

51.29K

Total Return

1079

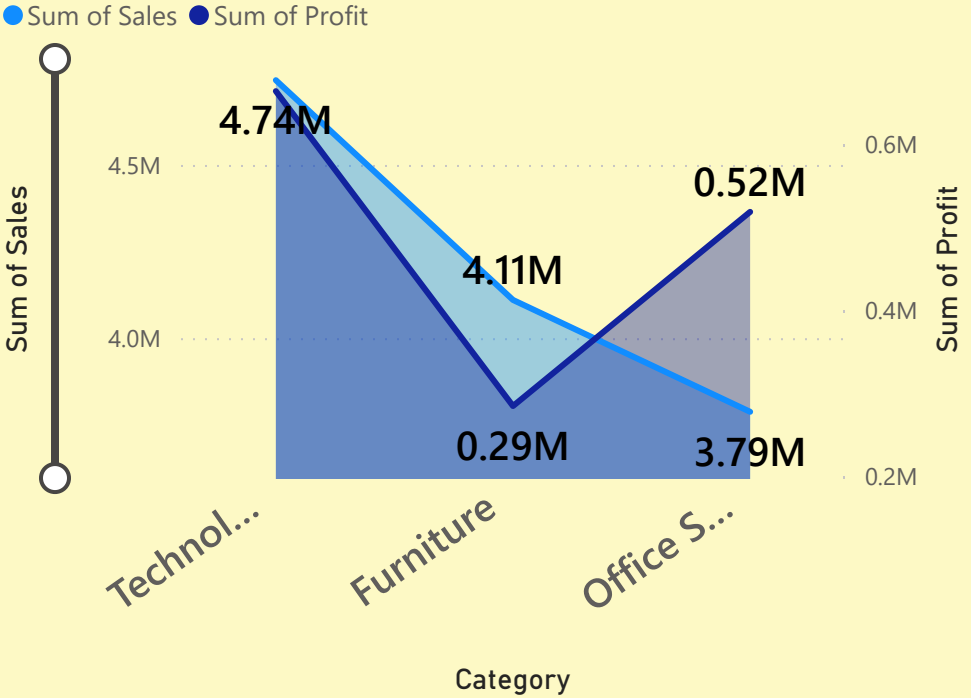
Total Sales

12.64M

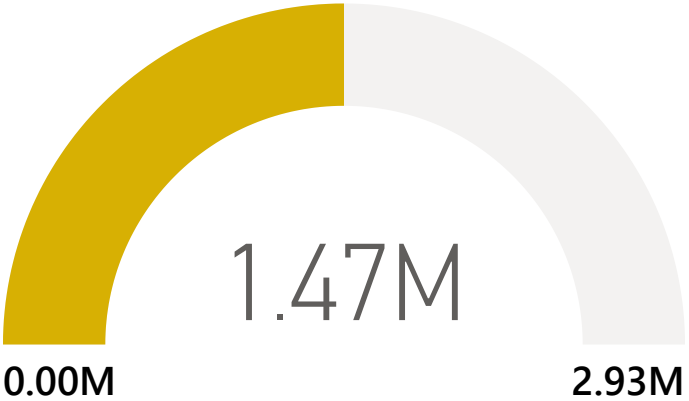
Total Profit

1.47M

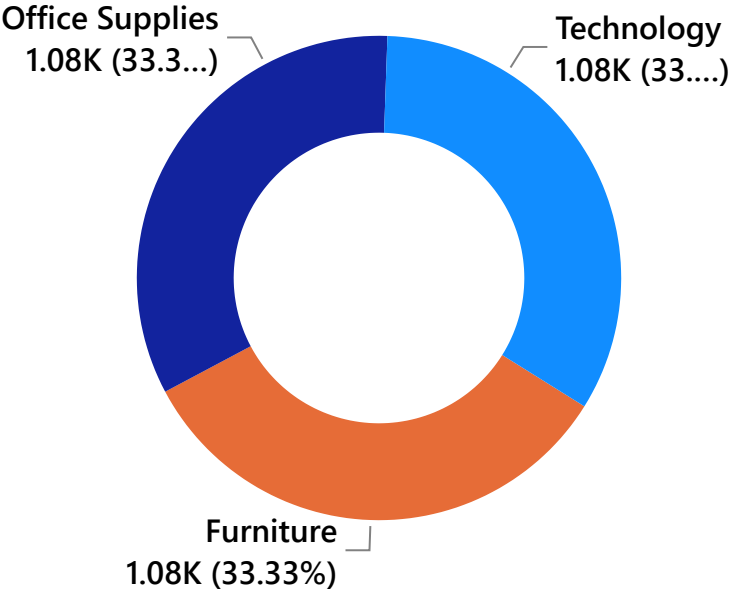
Profit by Category



Profit by sales



Return by Category



Sales Insight Dashboard

RETURN

Total Quantity

178.31K

Total Order

51.29K

Total Discount

7.33K

Total Sales

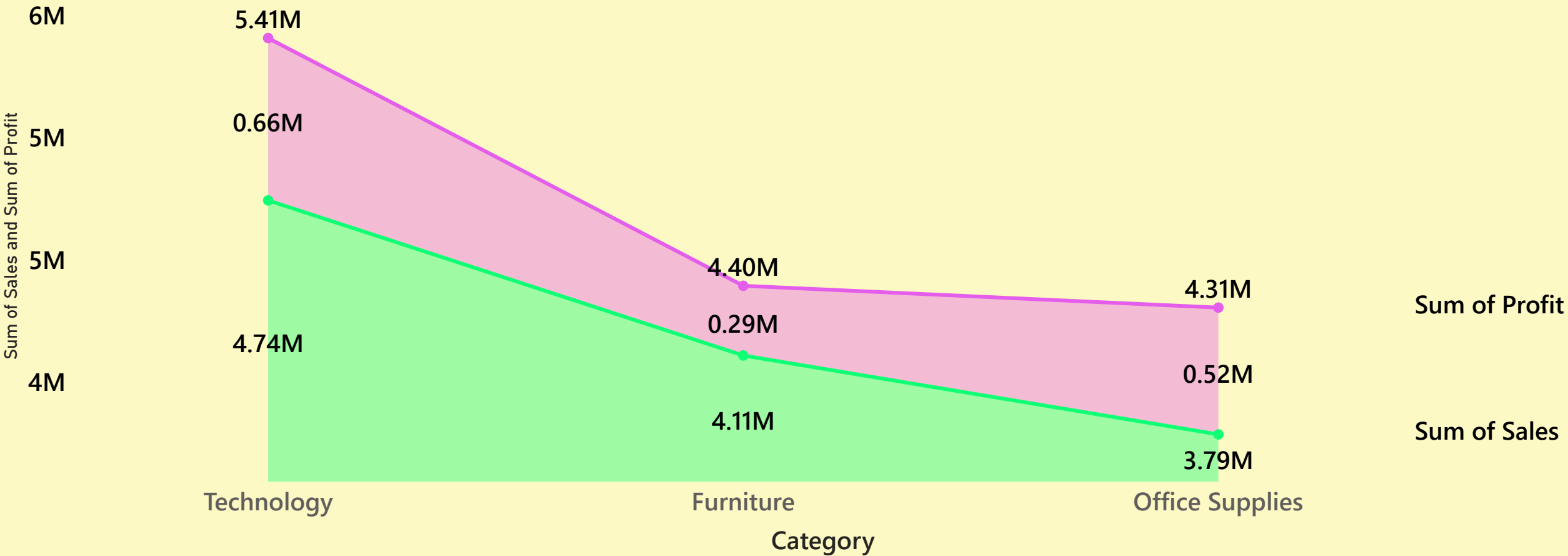
12.64M

Total Profit

1.47M

Sales With Profit By Category

● Sum of Sales ● Sum of Profit



Sales Insight Dashboard

Order

Total Quantity

178.31K

Total Order

51.29K

Total Discount

7.33K

Total Sales

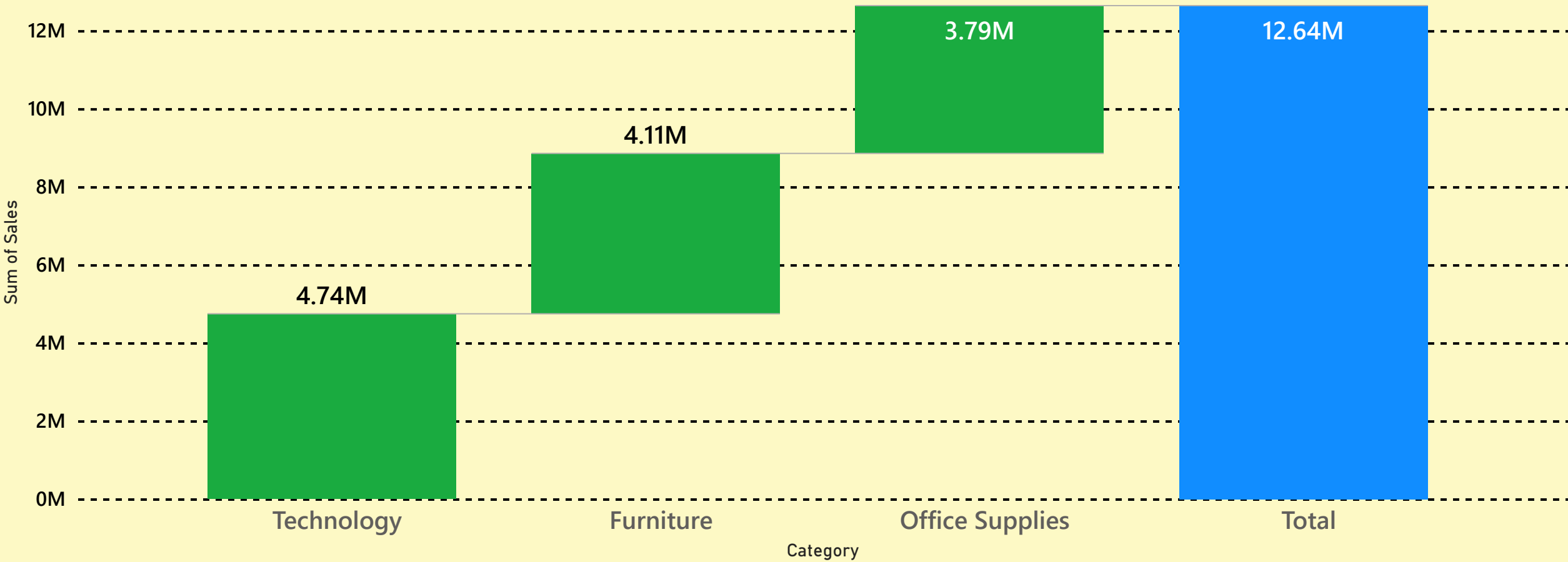
12.64M

Total Profit

1.47M

Sales With Profit By Category

● Increase ● Decrease ● Total



Sales Insight Dashboard

MAP

Total Quantity

6123

Total Order

1593

Total Discount

232.82

Total Sales

359.91K

Total Profit

29.69K

Country with city

Country

- ☐ Australia
- ☒ Brazil
- ☐ China
- ☐ Cuba
- ☐ El Salvador
- ☐ France
- ☐ Germany
- ☐ Guatemala
- ☐ India
- ☐ Iran
- ☐ Mexico
- ☐ Nicaragua
- ☐ Spain
- ☐ United Kingdom
- ☐ United States

Sales by Region



Sales With Profit By Category



Category ● Furniture ● Office Supplies ● Technology