

Credit Card Customer Dashboard

Total Revenue

55M

Total Interest

7.8M

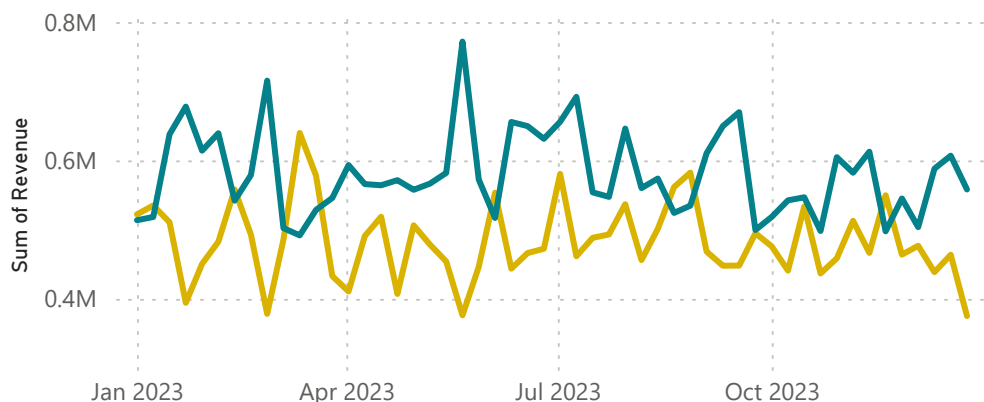
Total Income

576M

CSS

3.19

Revenue vs Gender



Q4

Q3

Q2

Q1

Week_Start_Date

All

M

F

Low

Med

High

30M

25M

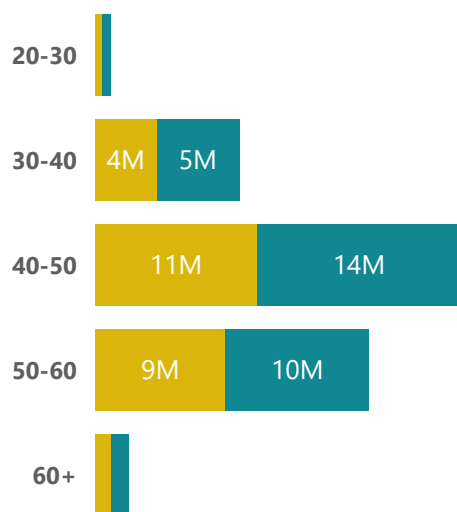
Silver

Blue

Gold

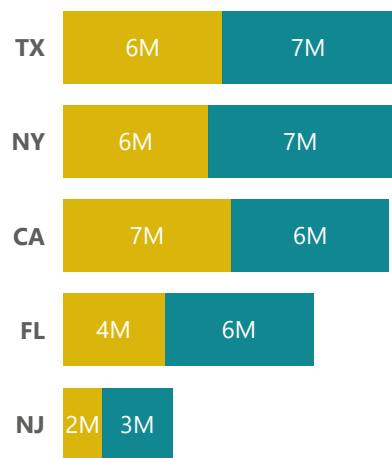
Platinum

Age Group

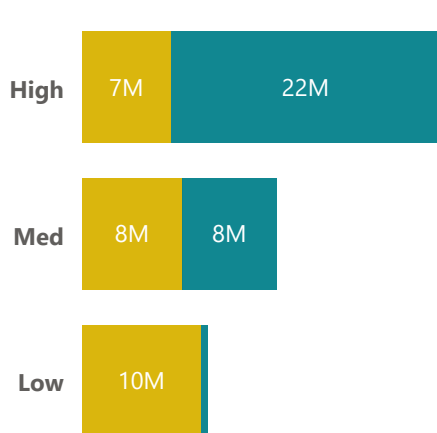


Customer_Job	Sum of Revenue	Sum of Interest_Earned	Sum of Income
Businessman	17387832	2539390	186959919
White-collar	10114656	1441074	103930055
Govt	8111701	1160016	88773989
Selfemployeed	8261758	1119742	75313288
Blue-collar	6904279	952801	72262158
Retirees	4535184	630359	48675030
Total	55315410	7843382	575914439

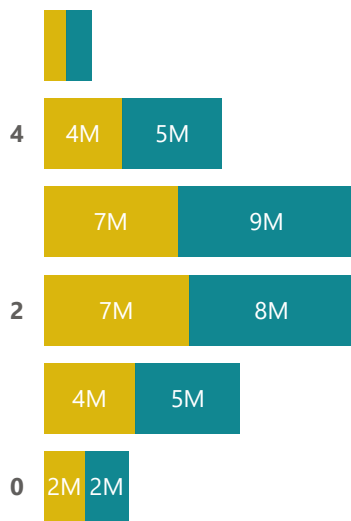
Top 5 States



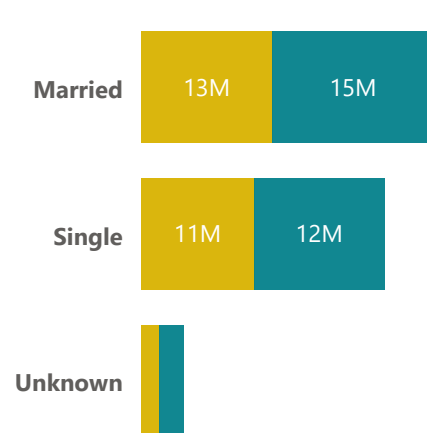
Salary Group



Dependent Count



Marital Status



Education Level

