

# BANK LOAN REPORT | SUMMARY



Summary

Overview

Details

State

All

Grade

All

Purpose

All

Total Loan Application

38.6K

MTD

4.3K

MoM

6.9%

Total Funded Amount

\$435.8M

MTD

\$54.0M

MoM

13.0%

Total Amount Recived

\$473.1M

MTD

\$58.1M

MoM

15.8%

Average Interest Rate

12.0%

MTD

12.4%

MoM

3.5%

Average DTI

13.3%

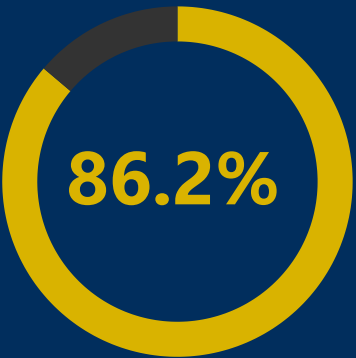
MTD

13.7%

MoM

2.7%

## GOOD LOAN ISSUE



Good Loan Applications

33.2K

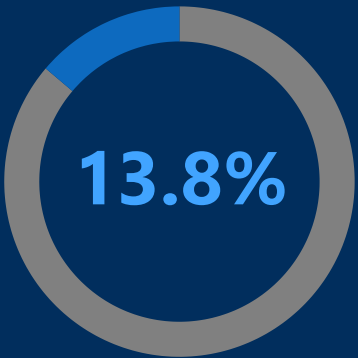
Good Loan Funded Amount

\$370.2M

Good Loan Recived Amount

\$435.8M

## BAD LOAN ISSUE



Bad Loan Applications

5.3K

Bad Loan Funded Amount

\$65.5M

Bad Loan Recived Amount

\$37.3M

## LOAN STATUS

Loan_status	Total Loan applications	Total Funded Amount	Total Amount Received	MTD Funded Amount	MTD Total Amount Recived	Avg Interest Rate	Average DTI
Charged Off	5333	\$65,532,225	\$37,284,763	\$8,732,775	\$5,324,211	13.88%	14.00%
Current	1098	\$18,866,500	\$24,199,914	\$3,946,625	\$4,934,318	15.10%	14.72%
Fully Paid	32145	\$351,358,350	\$411,586,256	\$41,302,025	\$47,815,851	11.64%	13.17%
Grand Total	38576	\$435,757,075	\$473,070,933	\$53,981,425	\$58,074,380	12.05%	13.33%

# BANK LOAN REPORT | OVERVIEW



Summary

Overview

Details

Select Measure

Total Loan applications

State

All

Grade

All

Good vs Bad Loans

All

Total Loan Application

38.6K

MTD

4.3K

MoM

6.9%

Total Funded Amount

\$435.8M

MTD

\$54.0M

MoM

13.0%

Total Amount Recived

\$473.1M

MTD

\$58.1M

MoM

15.8%

Average Interest Rate

12.0%

MTD

12.4%

MoM

3.5%

Average DTI

13.3%

MTD

13.7%

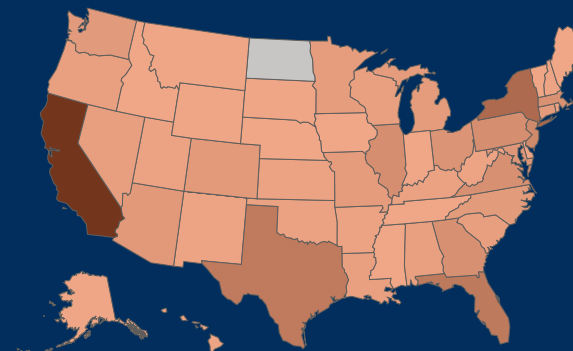
MoM

2.7%

Total Loan applications by Month

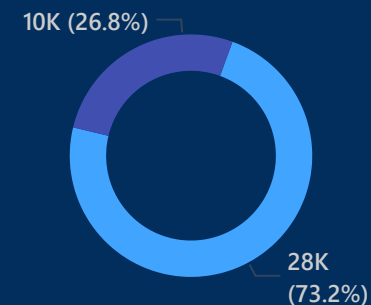


Total Loan applications by State

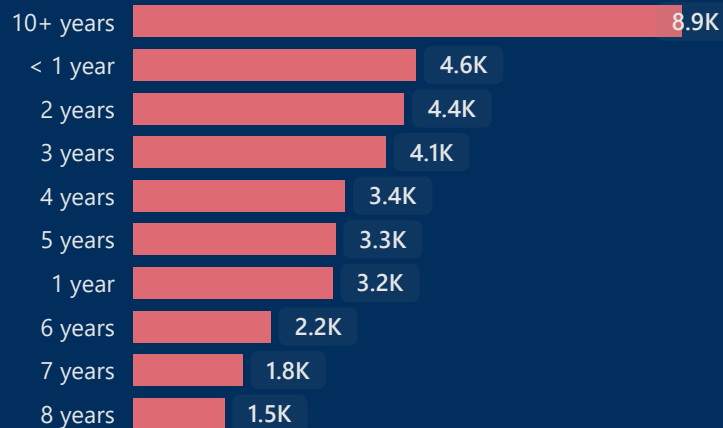


Total Loan applications by term

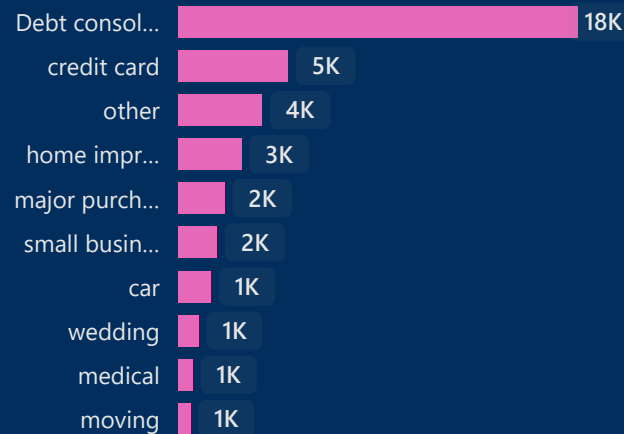
36 months 60 months



Total Loan applications by Employee Length



Total Loan applications by Purpose



Total Loan applications by Home Ownership

RENT

18K

MORTGAGE

17K

# BANK LOAN REPORT | DETAILS



Summary

Overview

Details

State

All

Grade

All

Good vs Bad Loans

All

Total Loan Application

38.6K

MTD

4.3K

MoM

6.9%

Total Funded Amount

\$435.8M

MTD

\$54.0M

MoM

13.0%

Total Amount Recived

\$473.1M

MTD

\$58.1M

MoM

15.8%

Average Interest Rate

12.0%

MTD

12.4%

MoM

3.5%

Average DTI

13.3%

MTD

13.7%

MoM

2.7%

Id	Purpose	Home Ownership	Grade	Sub Grade	Issue Date	Funded Amount	Int Rate	Sum of installment	Amount Received
54734	Debt consolidation	RENT	B	B4	Monday, August 09, 2021	\$25,000	0.12	829.10	\$29,330
55742	credit card	RENT	B	B5	Saturday, May 08, 2021	\$7,000	0.11	228.22	\$8,216
57245	Debt consolidation	OWN	C	C2	Wednesday, March 10, 2021	\$1,200	0.13	40.50	\$1,458
57416	Debt consolidation	RENT	C	C3	Tuesday, November 09, 2021	\$10,800	0.14	366.86	\$13,208
58915	Debt consolidation	RENT	B	B3	Thursday, April 08, 2021	\$7,500	0.10	162.34	\$5,844
59006	credit card	MORTGAGE	C	C5	Thursday, September 09, 2021	\$3,000	0.14	102.92	\$3,705
61390	credit card	MORTGAGE	A	A5	Wednesday, February 10, 2021	\$4,000	0.08	125.13	\$4,452
61419	Debt consolidation	RENT	D	D2	Wednesday, February 10, 2021	\$5,600	0.15	194.02	\$6,475
62102	Debt consolidation	RENT	B	B1	Saturday, April 10, 2021	\$3,200	0.10	103.08	\$3,414
65426	car	MORTGAGE	B	B1	Monday, August 09, 2021	\$4,000	0.11	131.22	\$2,755
65640	home improvement	MORTGAGE	C	C2	Saturday, May 08, 2021	\$5,000	0.11	87.19	\$3,154
66431	Debt consolidation	RENT	B	B5	Tuesday, February 09, 2021	\$2,525	0.12	84.12	\$3,028
66749	Debt consolidation	MORTGAGE	C	C4	Wednesday, December 08, 2021	\$10,625	0.13	360.43	\$12,975
66943	Debt consolidation	RENT	B	B4	Tuesday, August 10, 2021	\$2,800	0.11	61.57	\$3,144
66964	Debt consolidation	MORTGAGE	D	D3	Tuesday, June 08, 2021	\$7,500	0.13	253.58	\$9,129
67503	Debt consolidation	MORTGAGE	A	A4	Saturday, October 09, 2021	\$10,000	0.09	316.11	\$11,280
68163	small business	MORTGAGE	A	A3	Wednesday, February 10, 2021	\$3,000	0.07	92.82	\$3,342
68381	Debt consolidation	RENT	A	A5	Monday, March 08, 2021	\$6,625	0.09	209.54	\$7,542
68817	major purchase	MORTGAGE	C	C1	Monday, March 08, 2021	\$10,000	0.11	327.53	\$11,709