



COFFEE SHOPE SALES

Sales Report

FILTER PANEL

Month

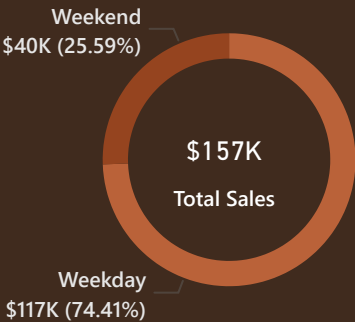
May 2023

May 2023

Mon	Tue	Wed	Thu	Fri	Sat	Sun
1	2	3	4	5	6	7
8	9	10	11	12	13	14
15	16	17	18	19	20	21
22	23	24	25	26	27	28
29	30	31				

Hover on this visual to see details

Sales by Weekday / Weekend



Sales by Store Location

Hell's Kitchen \$52.60K	▲ +30.5% +12.3K VS LM
Astoria \$52.43K	▲ +32.8% +13.1K VS LM
Lower Manhattan \$51.70K	▲ +32.0% +12.5K VS LM

Total Sales

\$157K

▲ +31.8% | +37.8K VS LM



Total Orders

33527

▲ +32.3% | +8.2K VS LM



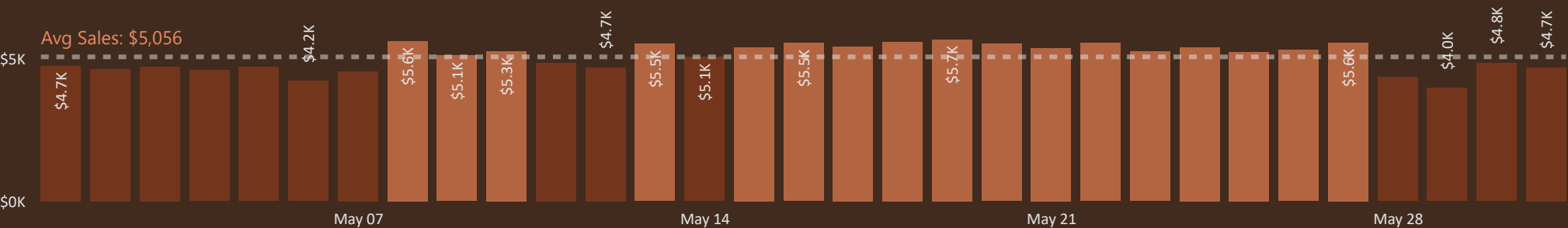
Total quantity Sold

48233

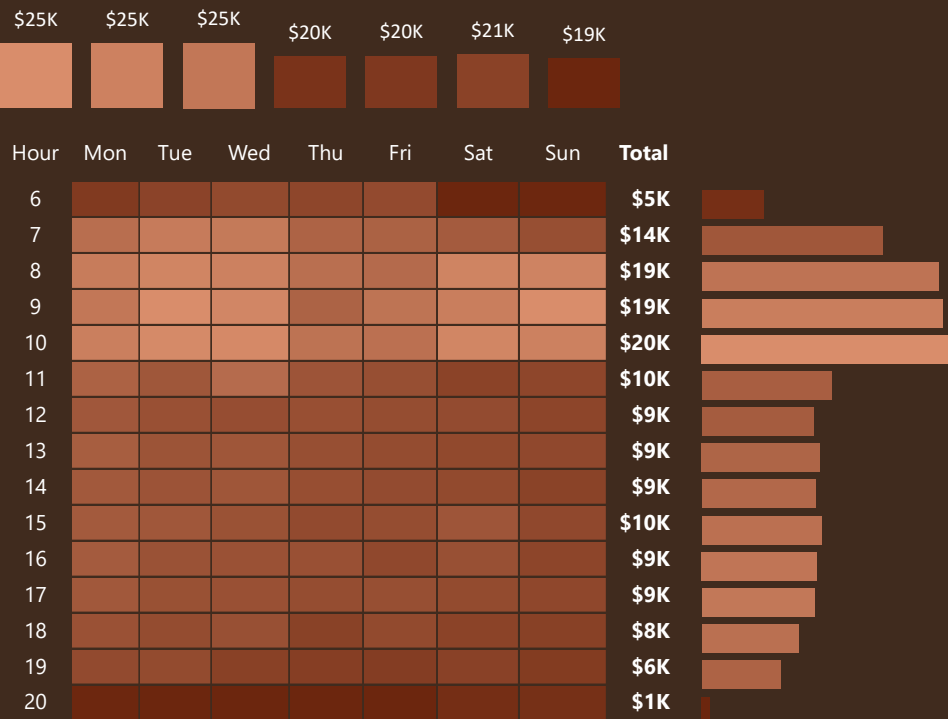
▲ +32.3% | +11.8K VS LM



Sales Trend over the period



Sales by Day | Hour



Sales by product Category

Coffee \$60.36K	▲ +31.3%
Tea \$44.54K	▲ +33.5%
Bakery \$18.57K	▲ +32.4%
Drinking Chocolate \$16.32K	▲ +33....
Coffee beans \$8.77K	
Branded \$2.89K	
Loose Tea \$2.40K	
Flavours \$1.91K	
Packaged Chocolate \$0.98K	

Sales by product Category

Barista Espresso \$20.42K
Brewed Chai tea \$17.43K
Hot chocolate \$16.32K
Gourmet brewed coffee \$15.56K
Brewed herbal tea \$10.93K
Brewed Black tea \$10.78K
Premium brewed coffee \$8.74K
Organic brewed coffee \$8.35K
Scone \$8.31K
Drip coffee \$7.29K
Pastry \$5.84K
Brewed Green tea \$5.40K
Biscotti \$4.42K
Premium Beans \$3.12K
Organic Beans \$1.76K
Gourmet Beans \$1.65K
Housewares \$1.47K

Total Sales

Sunday, January 01, 2023

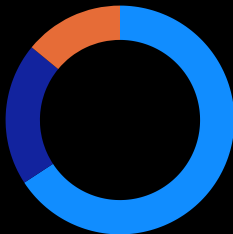
\$698,812

Total Orders

149116

Total quantity Sold

214470



● Sales

● Qty

● Orders



VS LM

Total Sales

Fri

Hour No: 12

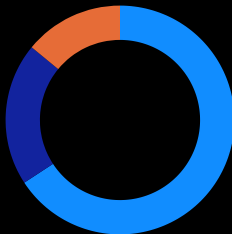
\$698,812

Total Orders

149116

Total quantity Sold

214470



● Sales

● Qty

● Orders



VS LM