

MAHTO ECOMMERCE SALES DASHBOARD

Qtr 1

Qtr 2

Qtr 3

Qtr 4

All



438k

Sum of Amount



37k

Sum of Product



5615K

Sum of Quantity



121K

Sum of AOV

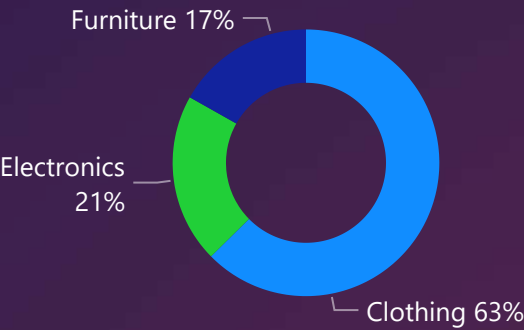
Sum of Amount by State



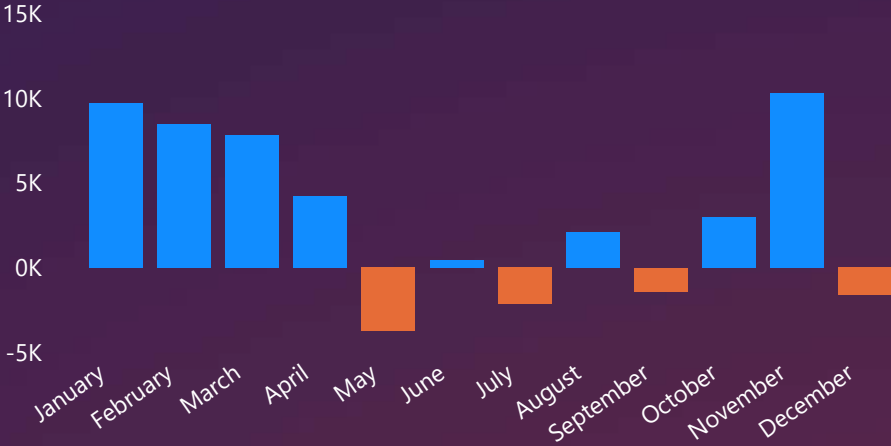
0.0M

0.1M

Sum of Quantity by Category



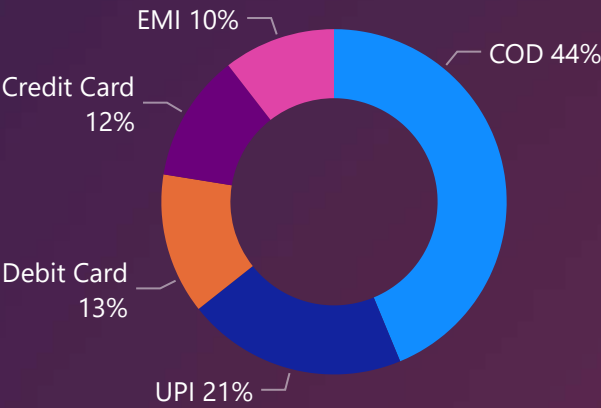
Profit by Month



Sum of Amount by CustomerName



Sum of Quantity by PaymentMode



Sum of Profit by Sub-Category

