


# BEVERAGE RETAILER ANALYSIS



Quarter

Qtr 1

Qtr 2

Qtr 3

Qtr 4

Month

January

February

March

April

May

June

\$8.68M

Sum of Total Sales

17M

Sum of Units Sold

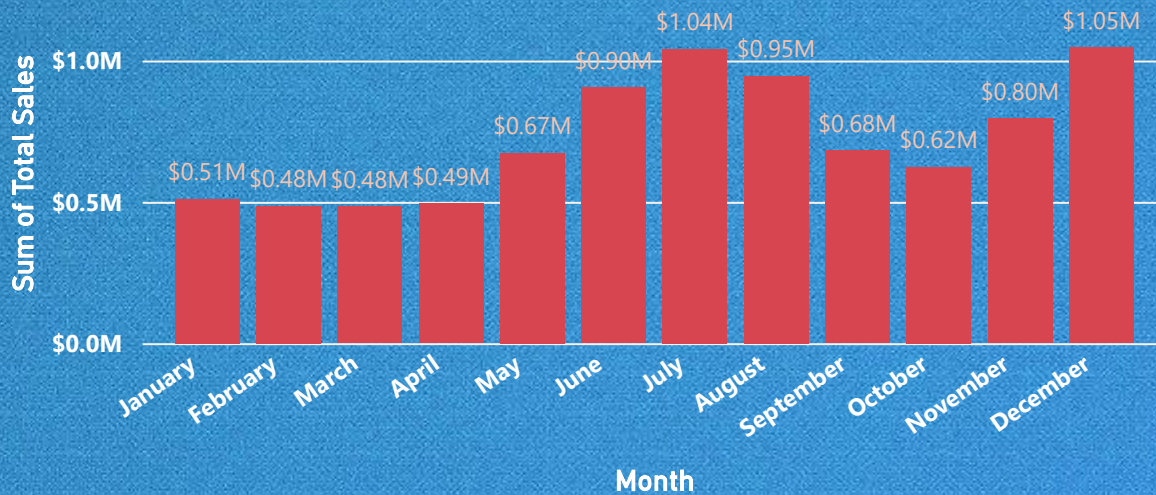
3.17M

Sum of Operating ...

1.41K

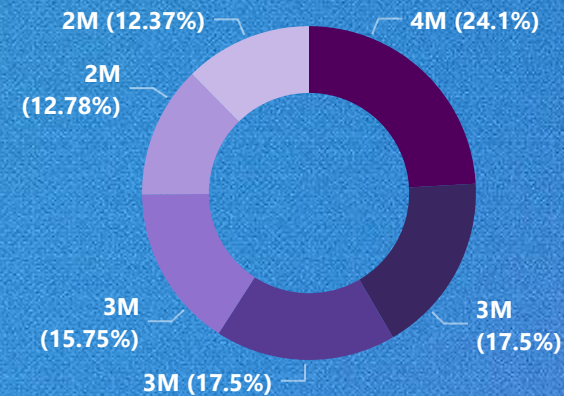
Sum of Operating ...

Sum of Total Sales by Month

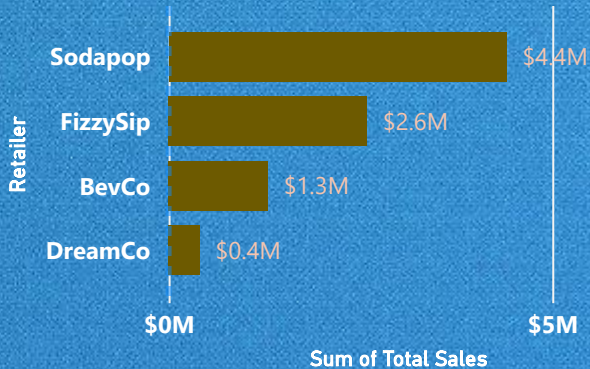


Sum of Units Sold by Beverage Brand

Beverage... ● Coca-Cola ● Diet Coke ● Dasani ...

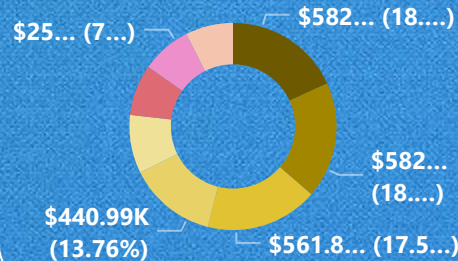


Sum of Total Sales by Retailer

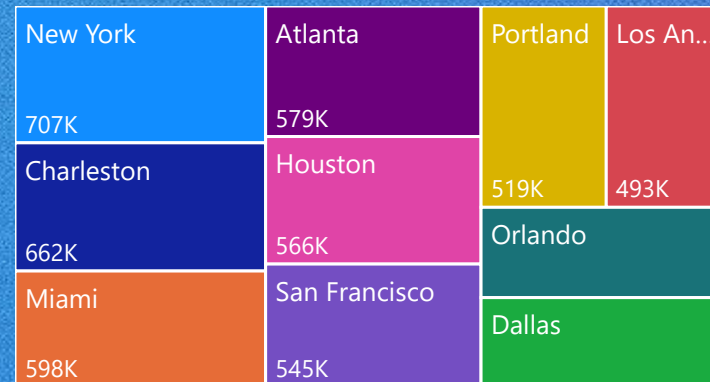


Sum of Total Sales by State

State ● New York ● California



Sum of Units Sold by City



Region

Midwest

Northeast

South

Southeast

West

Beverage ...

All

Retailer

BevCo

DreamCo

FizzySip

Sodapop

# Sum of Operating Profit by Beverage Brand

Beverag... ● Coca-C... ● Dasani ... ● Diet Co...

