













## Filters

market All  
division All  
region All

All values are in USD

## Top 10 Perfomance(Products)

Products	2020	2021	2020 vs 2021
AQ Electron 4 3600 Desktop Processor	3.0M	19.4M	 641.26%
AQ GT 21	0.8M	4.4M	 561.14%
AQ Home Allin1	0.7M	5.2M	 768.99%
AQ LION x1	0.0M	0.8M	 1719.49%
AQ LION x2	0.1M	0.9M	 1768.87%
AQ LION x3	0.1M	1.2M	 1792.25%
AQ Mx NB	0.0M	1.4M	 5723.52%
AQ Pen Drive DRC	0.6M	3.8M	 587.66%
AQ Smash 2	0.4M	11.2M	 2589.49%
AQ Zion Saga	0.7M	3.6M	 528.55%
Grand Total	6.4M	52.0M	808.04%