



INSIGHTS AND TRENDS ON GLOBAL TERRORISM

The trend analysis on the global terrorism shows that from the year 1972 to 2017 terrorist has caused unrest in 205 countries in 12 regions of the world.

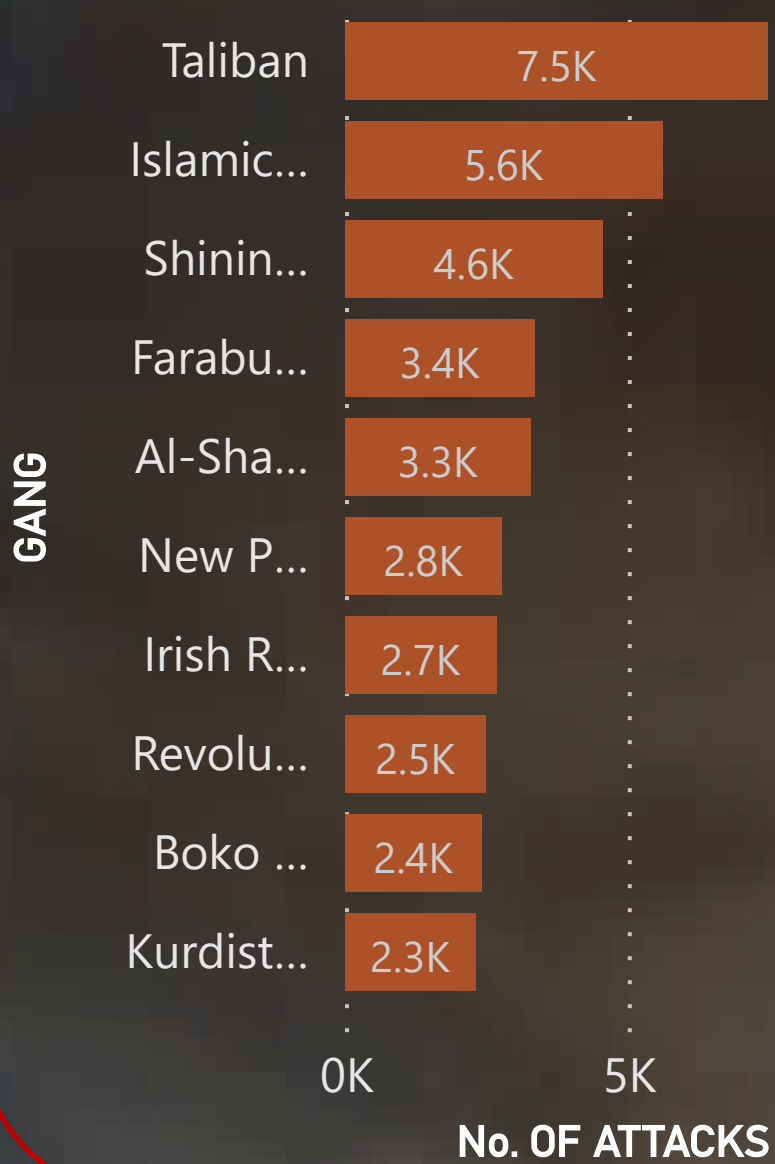
Analyzing the terrorism dataset, insights show that attacks in 2014 was about 57,236 higher than 1972 which had 1,261 attack i.e. for 47 years attack has increased from 1,262 to 57263, 2, to 3326 and 471 to 16,903 from all the types of attacks by terrorist.

Terrorist attack type is explosives and weapon type is firearms. Firearms caused the highest number of casualties at 174, 894 which accounts for 47.38% of casualties. Succide increased over the years at 6,633. The Middle East & North Africa is the most affected region which had the highest number of casualties at 34.42%.

The exact location of terrorism was gotten from the longitude and latitude of the countries. The country with the most terrorist attack is Iraq while the top gang that attack most is the Taliban. They target mostly private citizens and properties , hostages are kidnaped and ransom was demanded for the release of hostages, but not all ransom was paid and there were no rescue attempt while some were killed by the perpetrator and some escaped. Hostages killed not during rescue attempt is about 39,35% for hostage kidnap outcome.

N:B
Click on the slicers to filter through the dashboard and click the arrow to navigate the dashboard page

TERRORIST GANGS



6633

No. OF SUCCIDE

24.64K

IRAQ MOST TERRORISM

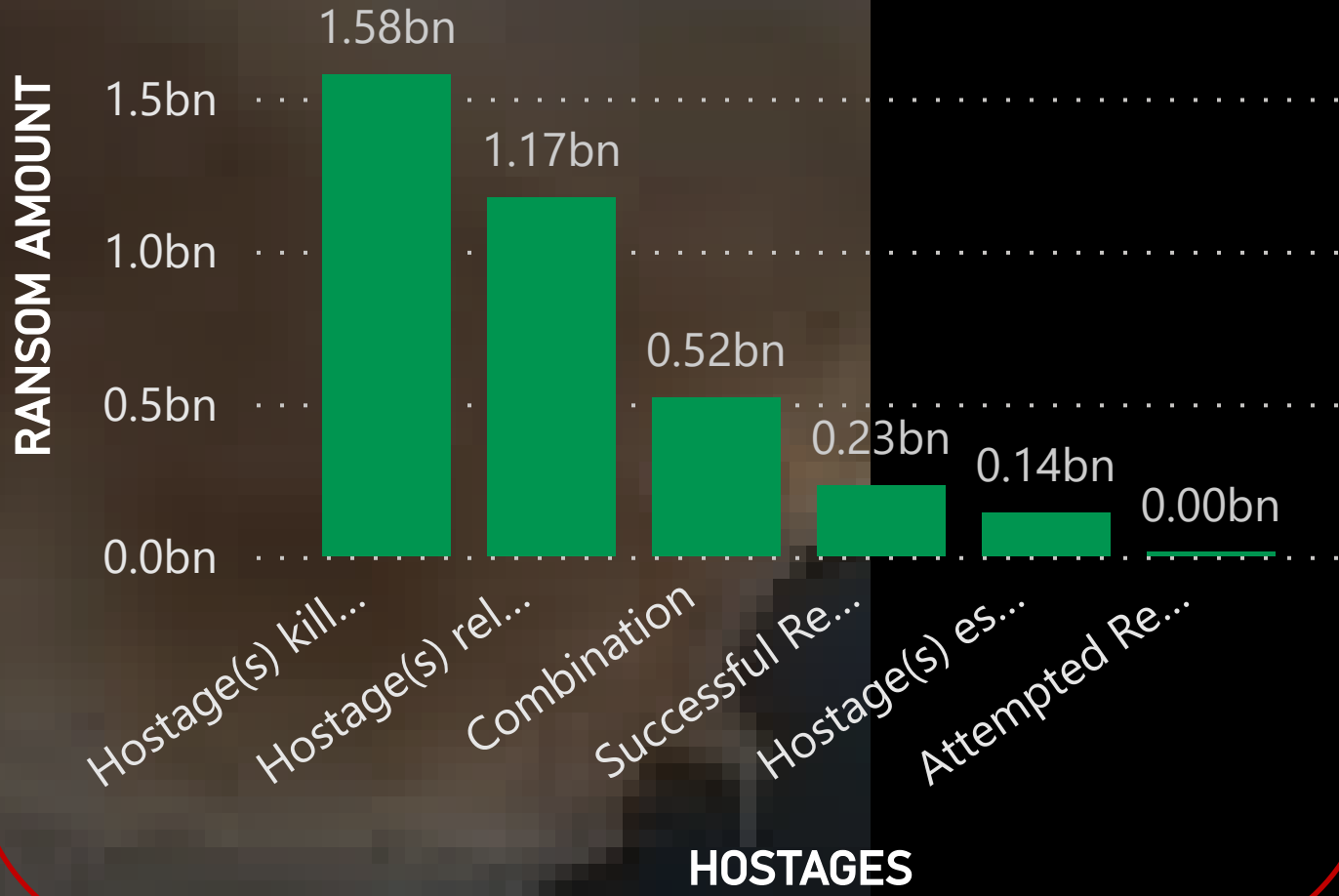
REGION

- ☐ Australasia & Oceania
- ☐ Central America & C...
- ☐ Central Asia


590K

No. OF ATTACK1

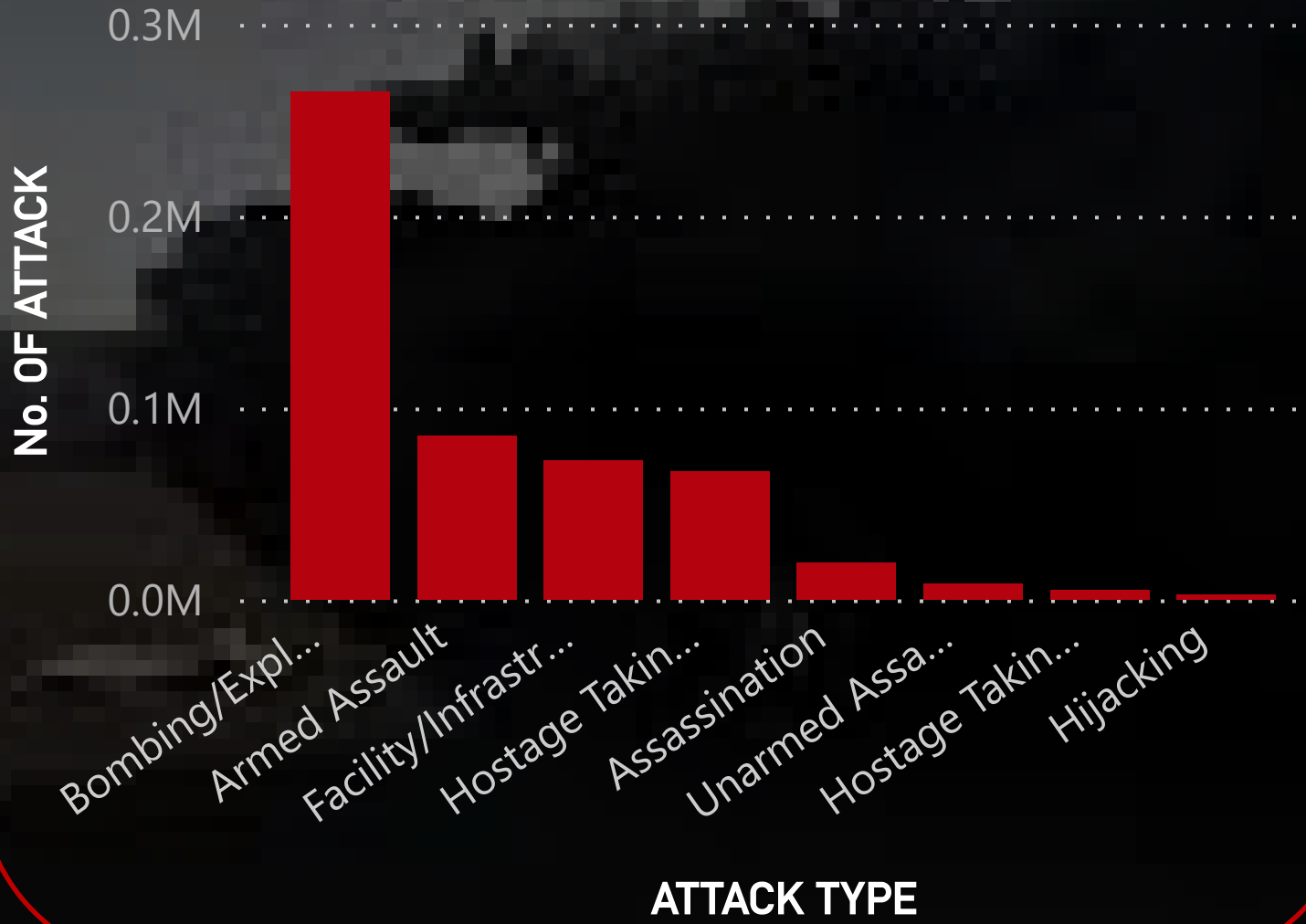
RANSOM PAID FOR HOSTAGES



TERRORIST TARGETS



TOTAL ATTACKS



No. OF RELEASED HOSTAGES

