

2.30M

Total Sales



286.40K

Total Profit



38K

Total Quantity



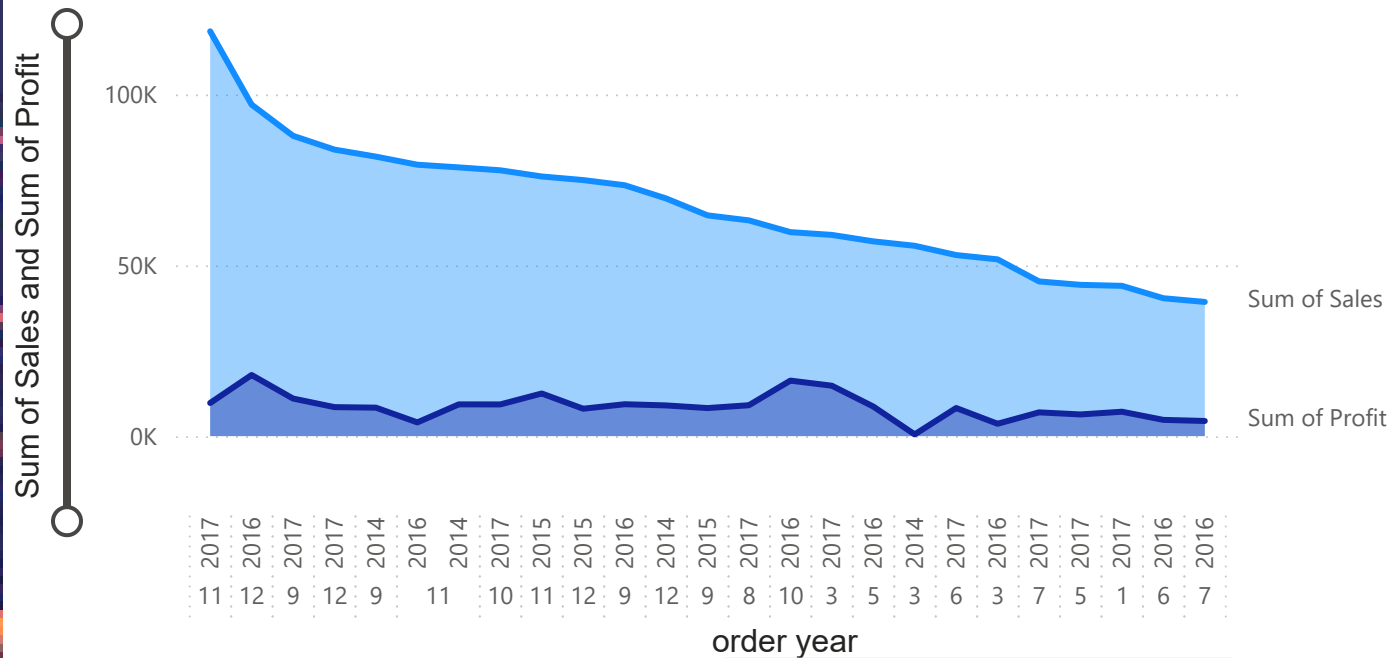
12.47%

Profit Margin %



### Sum of Sales, Sum of Profit and First Order Date by order month and order year

● Sum of Sales ● Sum of Profit



#### Region

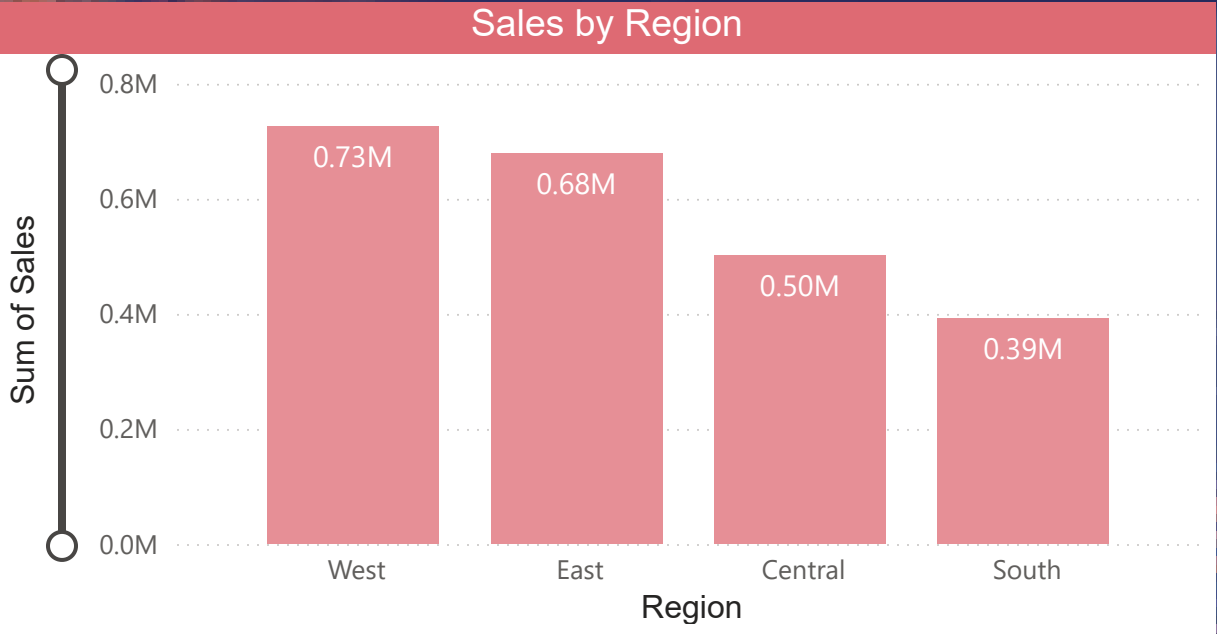
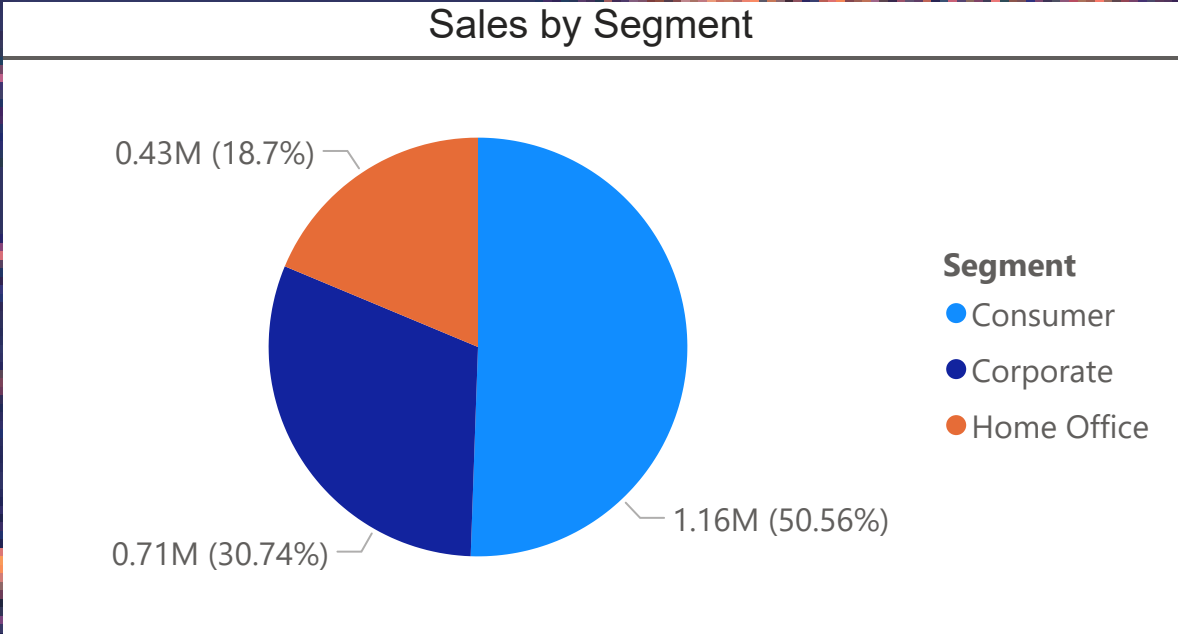
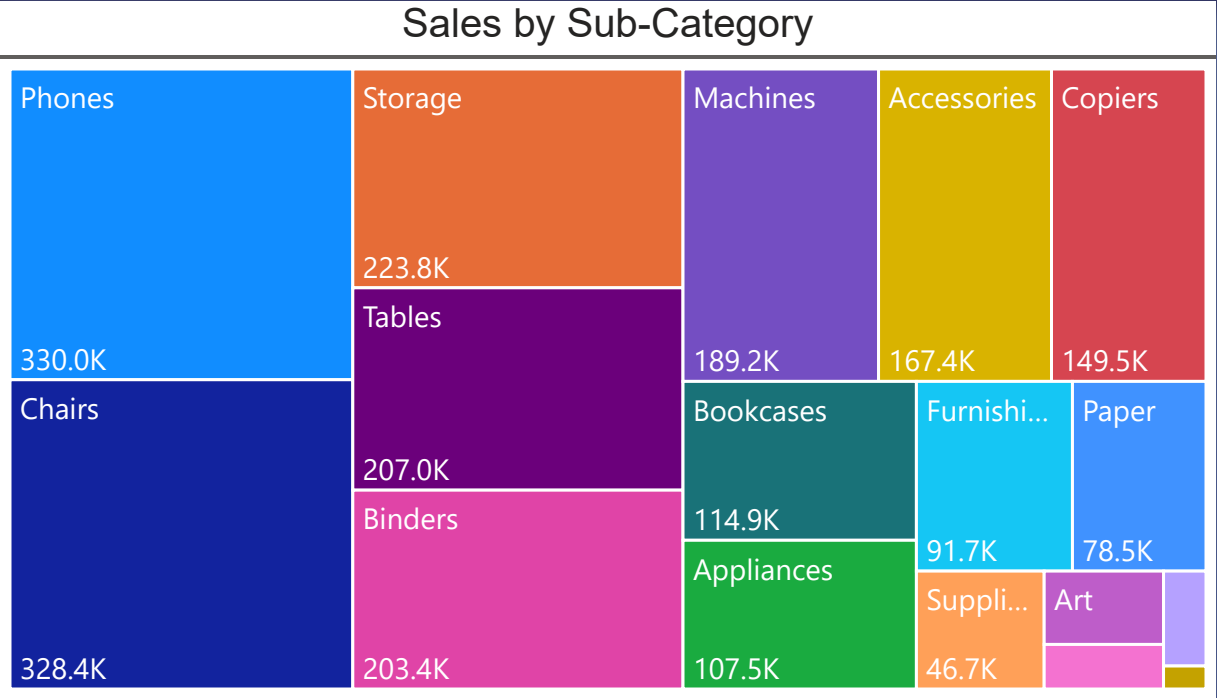
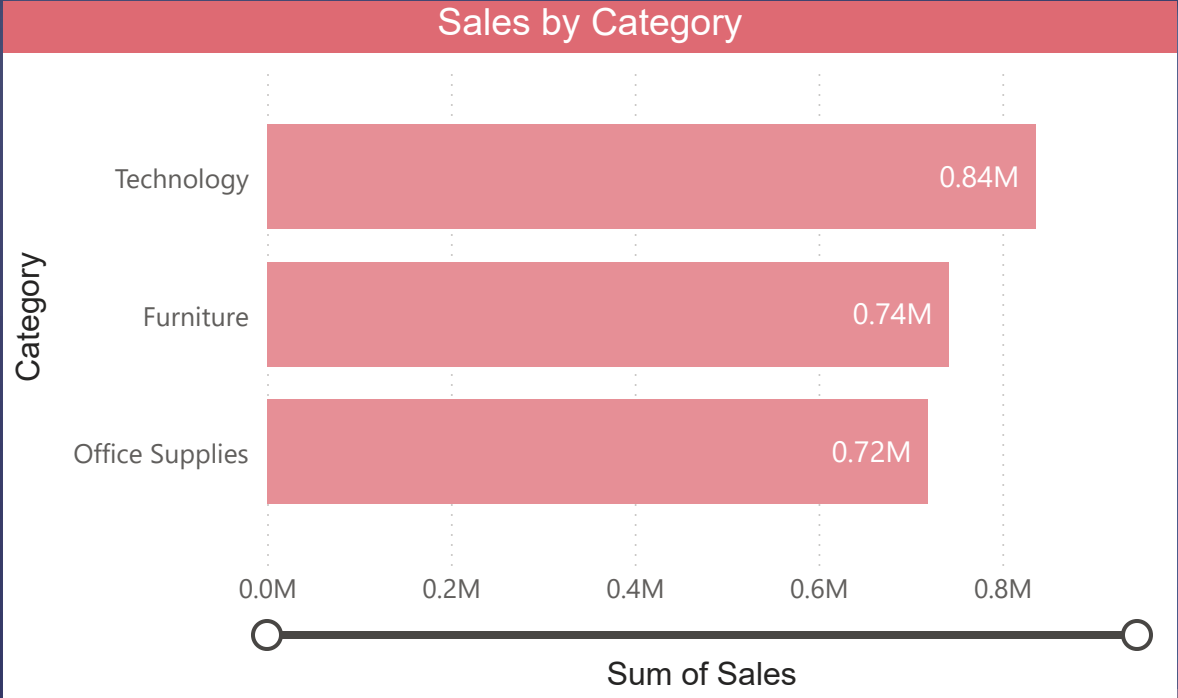
- ☐ Select all
- ☐ Central
- ☐ East
- ☐ South
- ☐ West

#### Category

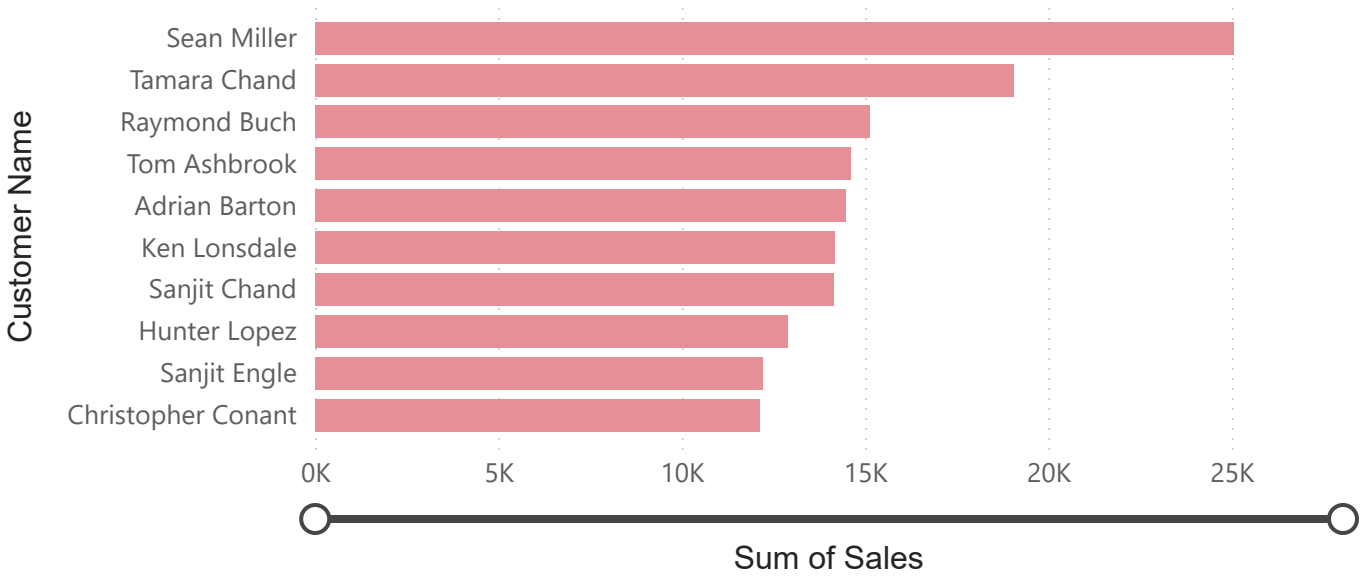
- ☐ Select all
- ☐ Furniture
- ☐ Office Supplies
- ☐ Technology

#### order year, order month, order day

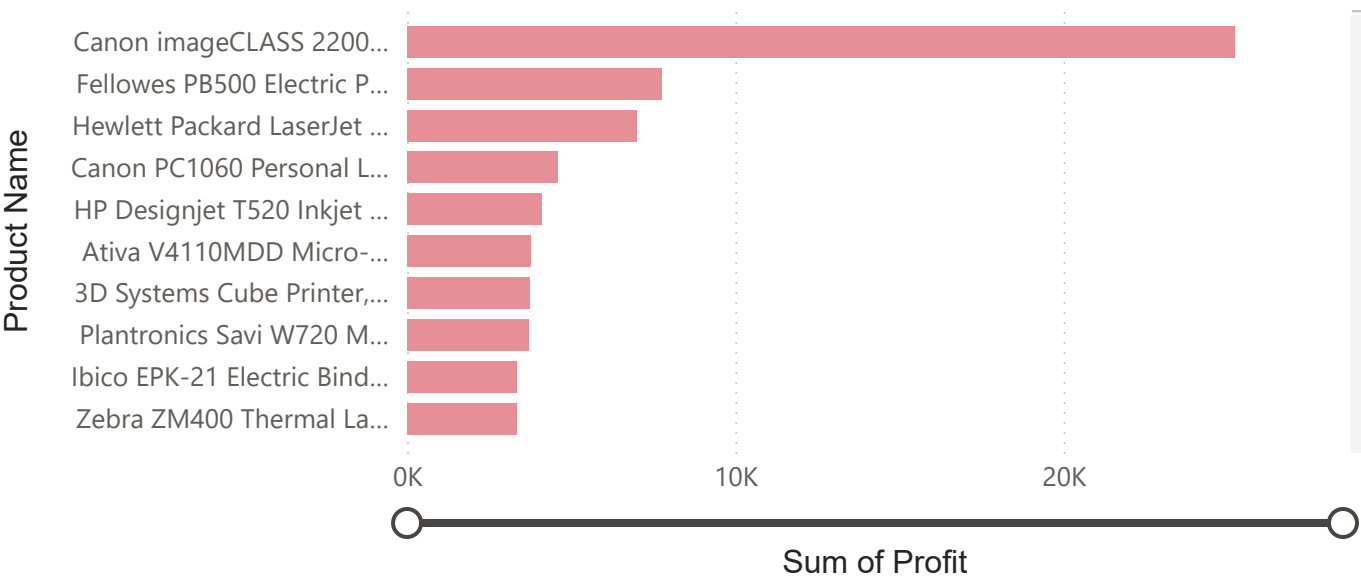
All



Top Customers by Sales



Top Products by Profit



Customer Name	Sum of Sales	Sum of Profit	Profit Margin %
Tamara Chand	19,052.22	8,981.32	0.47
Raymond Buch	15,117.34	6,976.10	0.46
Sanjit Chand	14,142.33	5,757.41	0.41
Hunter Lopez	12,873.30	5,622.43	0.44
Adrian Barton	14,473.57	5,444.81	0.38
Tom Ashbrook	14,595.62	4,703.79	0.32
Christopher Martinez	8,954.02	3,899.89	0.44
Keith Dawkins	8,181.26	3,038.63	0.37
Andy Reiter	6,608.45	2,884.62	0.44
Daniel Raglin	8,350.87	2,869.08	0.34
Tom Boeckenhauer	9,133.99	2,798.37	0.31
Nathan Mautz	6,459.34	2,751.68	0.43
Sanjit Engle	12,209.44	2,650.68	0.22
Bill Shonely	10,501.65	2,616.06	0.25
Harry Marie	8,236.76	2,437.98	0.30
Todd Sumrall	11,891.75	2,371.71	0.20
Brian Moss	7,294.19	2,199.28	0.30
Christopher Conant	12,129.07	2,177.05	0.18
Jane Waco	7,721.71	2,173.71	0.28
Helen Wasserman	9,300.25	2,164.16	0.23
Greg Tran	11,820.12	2,163.43	0.18
Laura Armstrong	8,673.22	2,059.12	0.24
Adam Bellavance	7,755.62	2,054.59	0.26
Fred Hopkins	6,987.20	2,050.28	0.29
Pete Kriz	8,646.93	2,038.27	0.24
Steven Roelle	4,345.89	1,990.42	0.46
Shirley Daniels	6,121.11	1,985.17	0.32
Clay Ludtke	10,880.55	1,933.78	0.18
Robert Marley	5,979.10	1,902.54	0.32
Alan Dominguez	6,106.88	1,869.93	0.31
Maria Etezadi	10,663.73	1,859.47	0.17
Mark Cousins	4,432.14	1,802.39	0.41
Yana Sorensen	6,720.44	1,778.29	0.26
Katrina Willman	4,416.52	1,756.14	0.40
Total	22,97,200.86	2,86,397.02	0.12