

HESA

## Top 25 Domicile

All



### Session

2017

2018

2019

2020

2021

### Region of HE Provider

England

Northern  
Ireland

Scotland

Wales

Region of HE  
Providers

4

Number of  
Domiciles

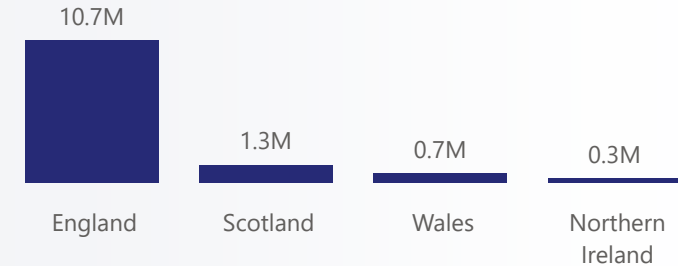
412

HE Students

13.02M

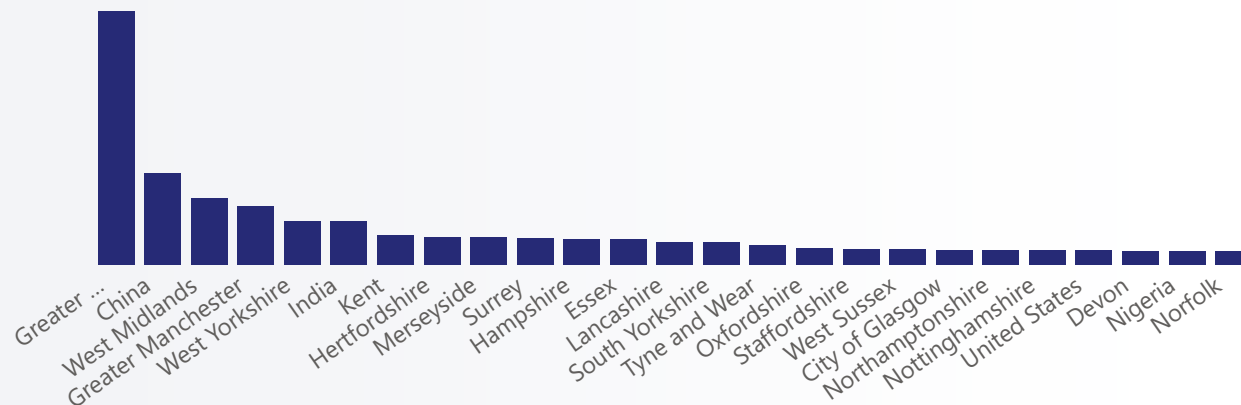
## Number of HE students by Region of HE Providers

(2017/18 - 2021/22 Session)



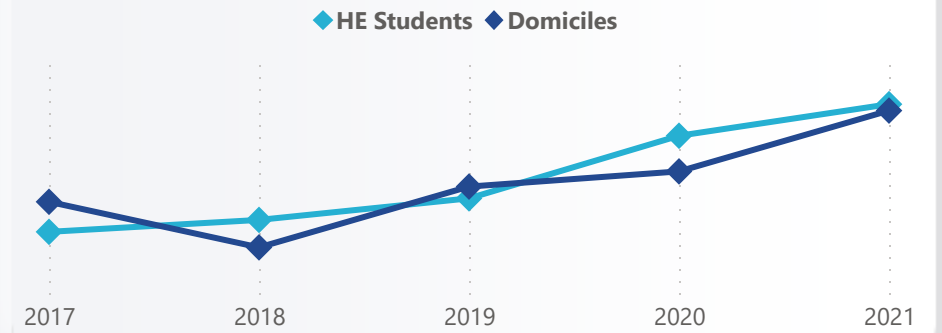
## Top 25 Domicile by Number of HE Students

(2017/18 - 2021/22 Session)



## Number of HE Students by Year

(2017/18 - 2021/22 Session)



HESA

HE Students

13.02M

Session

2017

2018

2019

2020

2021

Category

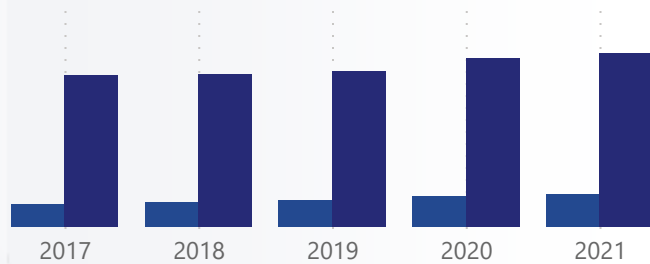
Non\_UK

UK

### Disability Status by Year

(2017/18 - 2021/22 Session)

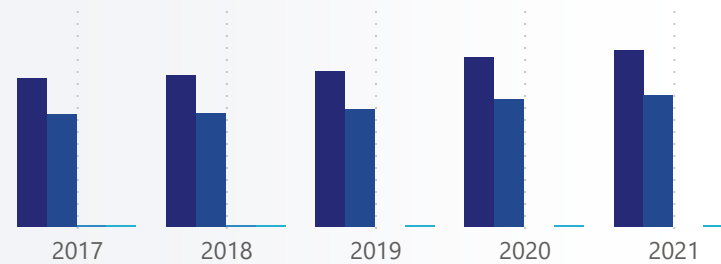
Known disability No known disability



### Gender by Year

(2017/18 - 2021/22 Session)

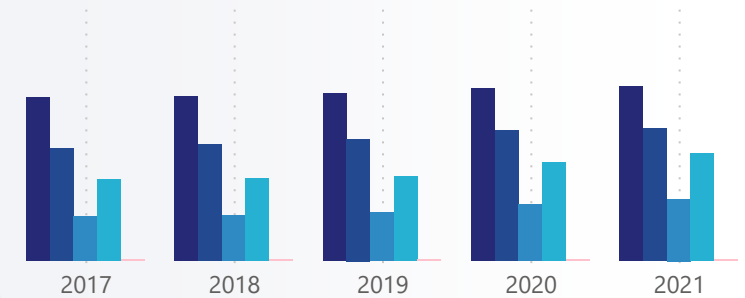
Female Male Not known Other



### Age group by Year

(2017/18 - 2021/22 Session)

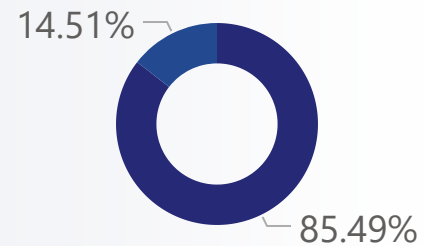
20 and under 21-24 years 25-29 years 30 years and ...



### HE Students by Disability Status

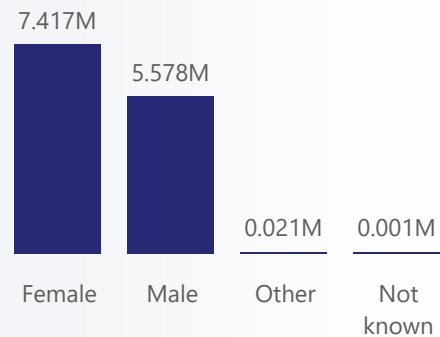
(2017/18 - 2021/22 Session)

No known disability Known disability



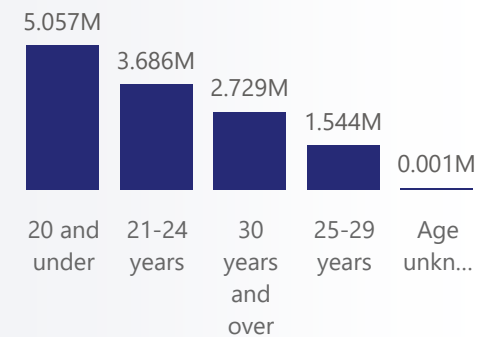
### HE Students by Gender

(2017/18 - 2021/22 Session)



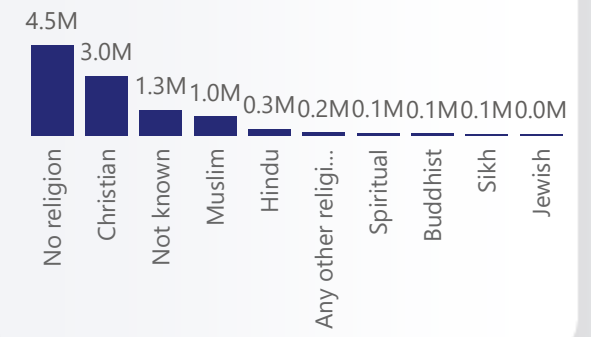
### HE Students by Age group

(2017/18 - 2021/22 Session)



### HE Students by Religion

(2017/18 - 2021/22 Session)



HESA

HE Students

13.02M

Category

- Non\_UK
- UK

Level of Study

- Postgraduate
- Undergraduate

Session

2017

2018

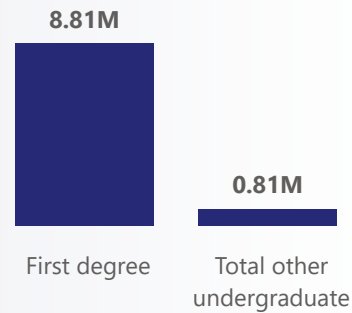
2019

2020

2021

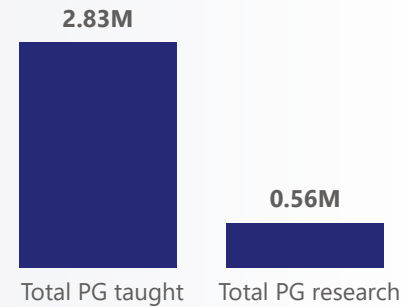
### Undergraduate HE Students

(2017/18 - 2021/22 Session)



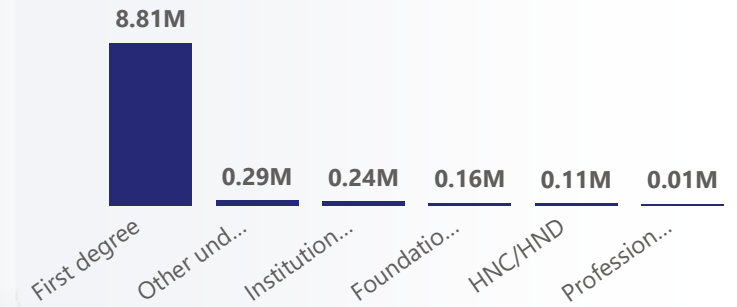
### Postgraduate HE Student

(2017/18 - 2021/22 Session)



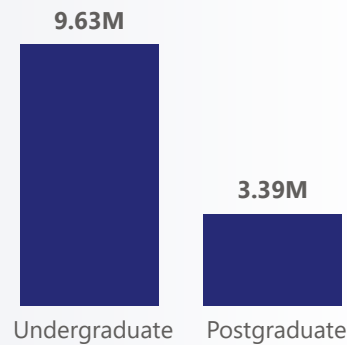
### HE Students by Various UG Level of Study

(2017/18 - 2021/22 Session)



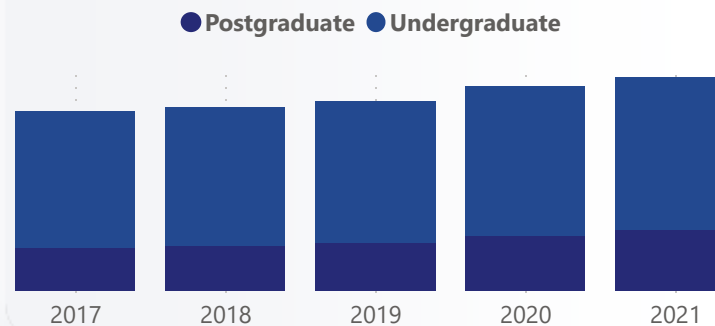
### HE Students by Level of Study

(2017/18 - 2021/22 Session)



### HE Students Inflow by Year

(2017/18 - 2021/22 Session)



### HE Student by Various PG Level of Study

(2017/18 - 2021/22 Session)

