

Healthcare waitlist

1/31/2018

3/31/2021

Case_Type

All

Specialty_Name

All

Total wait list comparison

679K

Latest month wait list

620K

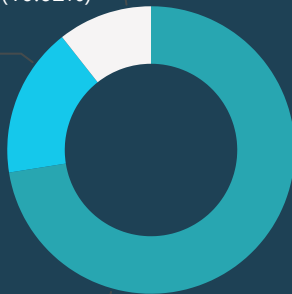
PY wait list

Wait list by case type

11.7489... (10.62%)

18.... (1...)

80.210... (72.49%)



Case_Type

● Outpatient

● Day Case

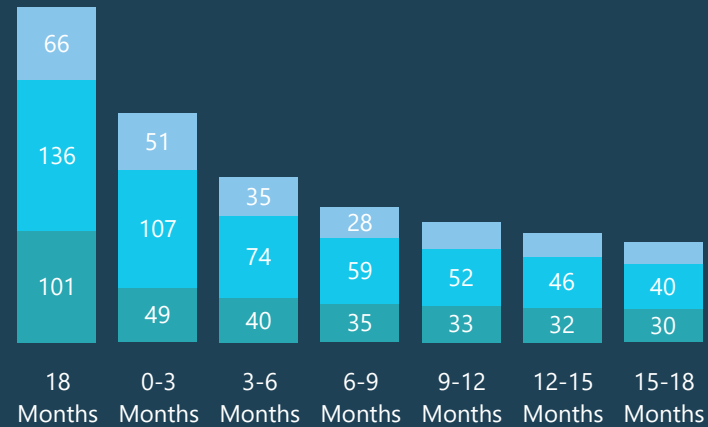
● Inpatient

Key Indicators - Patient Wait list (Average)

Average

Median

Age_Profile ● 0-15 ● 16-64 ● 65+



Time band vs Age profile

Top 5 wait list by Specialty

Paediatric Dermatology

167.89

Paediatric ENT

147.55

Paed Orthopaedic

114.50

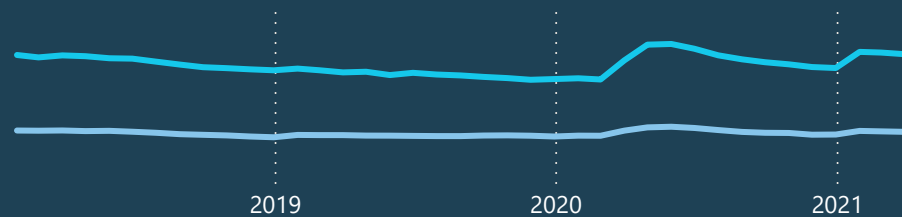
Accident & Emergency

111.19

Paed Cardiology

Trend Analysis - Day case , Inpatient Vs Outpatient

Case_Type ● Day Case ● Inpatient



Case_Type ● Outpatient

