

Credit Card Transaction Report

Q4

Q3

Q2

Q1

Week_Start_Date

All

Revenue

55M

Transaction

45M

Interest

8M

Volume

656K

| Card_Category | Sum of Revenue | Sum of Total_Trans_Amt | Sum of Interest_Earned |
|---------------|----------------|------------------------|------------------------|
|---------------|----------------|------------------------|------------------------|

| | | | |
|------|----------------|----------|--------------|
| Blue | 4,61,39,397.74 | 36957875 | 64,95,887.74 |
|------|----------------|----------|--------------|

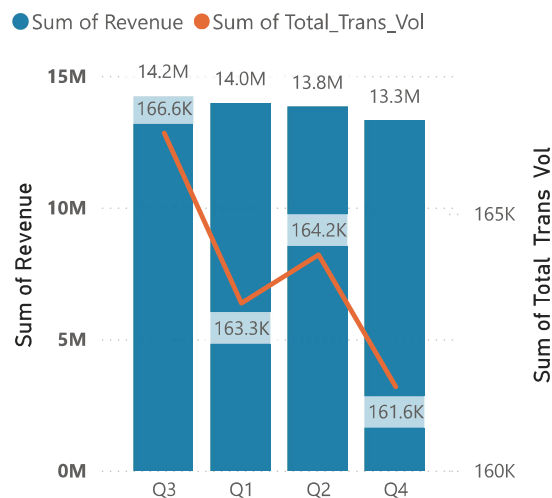
| | | | |
|------|--------------|---------|-------------|
| Gold | 24,54,072.16 | 2024078 | 3,73,784.16 |
|------|--------------|---------|-------------|

| | | | |
|----------|--------------|--------|-------------|
| Platinum | 11,35,608.05 | 953314 | 1,61,629.05 |
|----------|--------------|--------|-------------|

| | | | |
|--------|--------------|---------|-------------|
| Silver | 55,86,332.28 | 4586746 | 8,12,081.28 |
|--------|--------------|---------|-------------|

| | | | |
|--------------|-----------------------|-----------------|---------------------|
| Total | 5,53,15,410.23 | 44522013 | 78,43,382.23 |
|--------------|-----------------------|-----------------|---------------------|

QTR Revenue and Total_Trans_Count



F

M

Silver

Blue

Gold

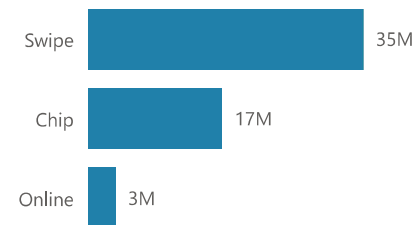
Platinum

Med

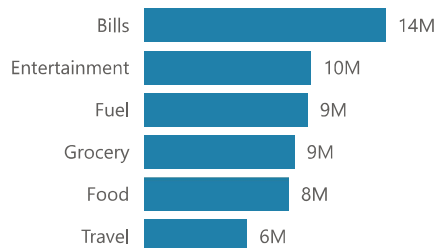
Low

high

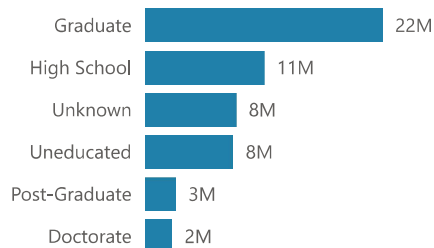
Sum of Revenue by Use Chip



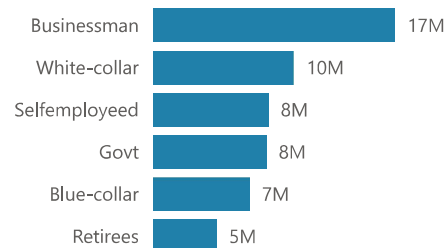
Sum of Revenue by Exp Type



Sum of Revenue by Education_Level



Sum of Revenue by Customer_Job



Sum of Revenue by Card_Category

