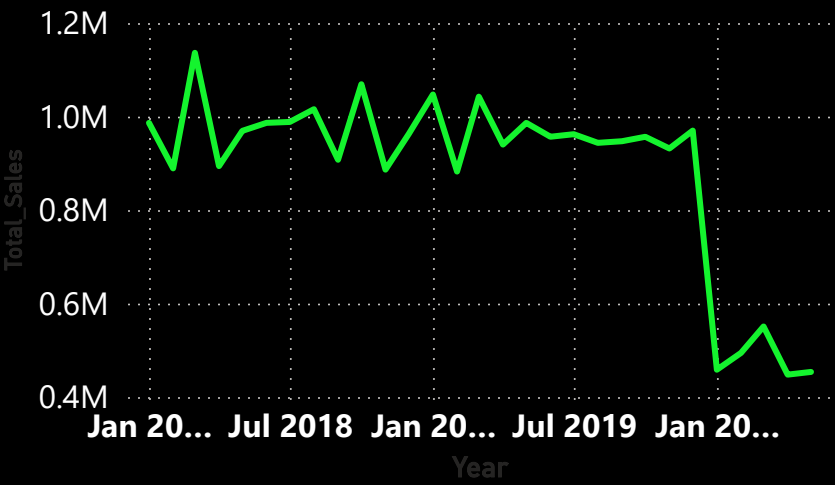


Sales Dashboard

Total_Sales by Year and Month



26M

Total_Sales

32.52%

Profit Percent

Year	
2018	2020
2019	2021

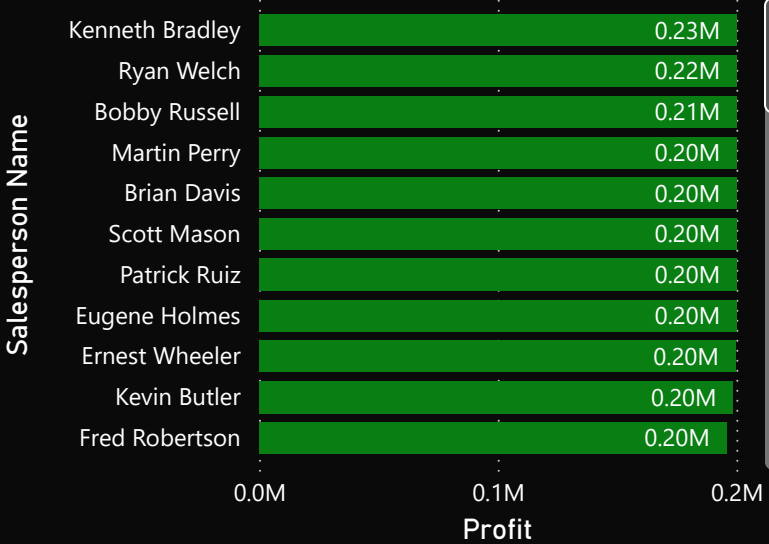
8M

Profit

Profit by County

Los Angeles County	Orange County	San Diego County	Alameda C...	Contra ...	Sacram...	Fresn...		
	San Bernardino County	Riverside County	Ventura Co...	Santa ...	Solano ...	Placer...		
					San Ma...		S...	

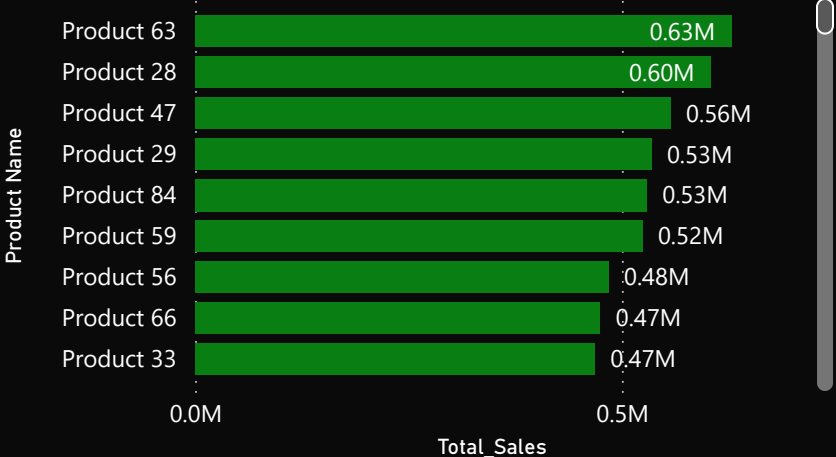
Profit by Salesperson Name



Total_Sales by Latitude and Longitude



Total_Sales by Product Name



MonthName

January	February	March	April	May	June	July	August	September	October	November	December
---------	----------	-------	-------	-----	------	------	--------	-----------	---------	----------	----------