

# ROAD ACCIDENT ANALYSIS

Road Surfaces

All

Weather Conditions

All

Total CY Casualties

195.7K

-11.9%

Total CY Accidents

144.4K

-11.7%

CY Fatal Accidents

2.9K

-33.3%

CY Serious Accidents

27.0K

-16.2%

CY Slight Accidents

165.8K

-10.6%

Casualties by Vehicle Type



Agricultural  
399



Bike  
15610



Bus  
6573



Car  
155804

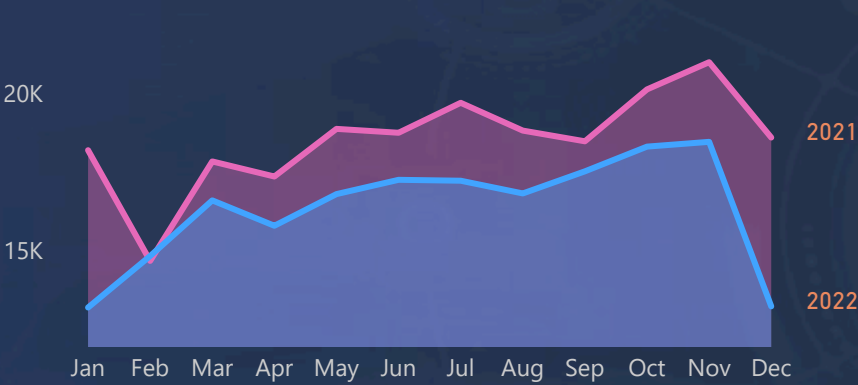


Goods  
15905

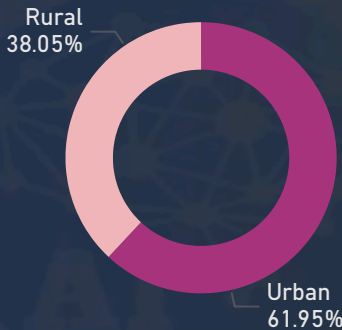


Other  
1446

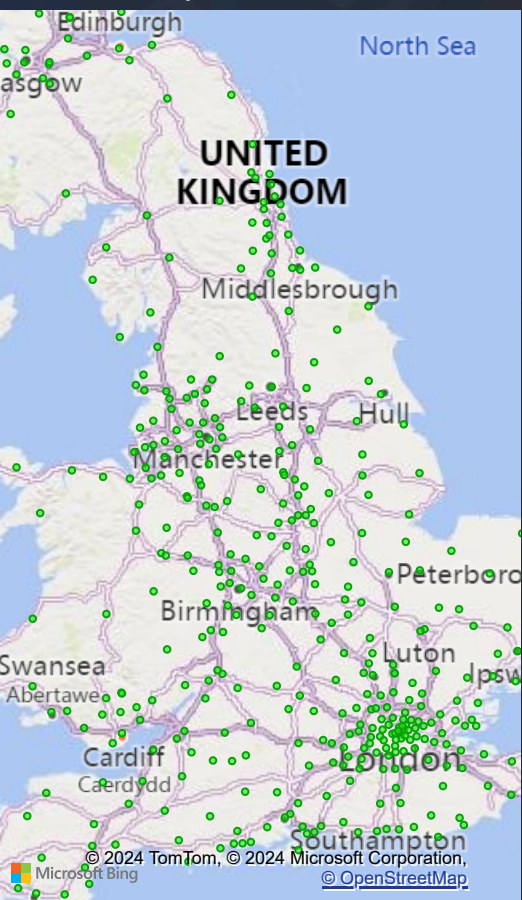
CY Casualties vs PY Casualties Monthly trend



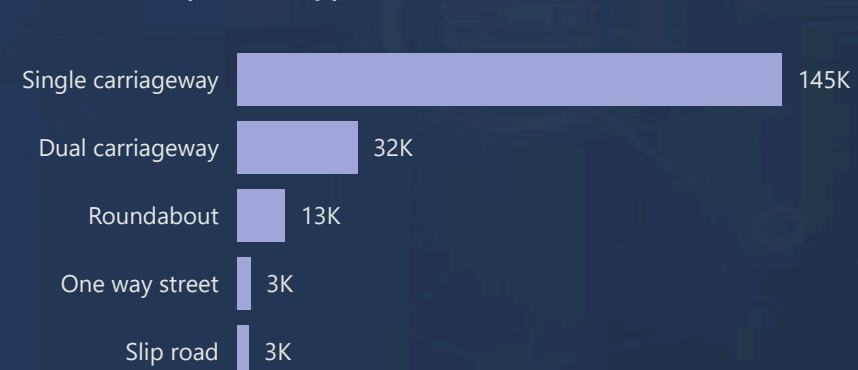
Casualties by Urban/Rural



Casualties by Location



Casualties by Road Type



Casualties by Light Condition

