

blinkit

Sri Lanka's Last Minute App

Outlet Location Ty...

All

Outlet Size

All

Item Type

All

\$1.20M

TOTAL SALES



\$141

AVG SALES



8523

NO OF ITEMS



3.9

AVG RATING

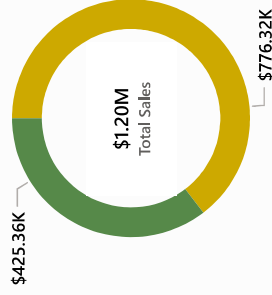
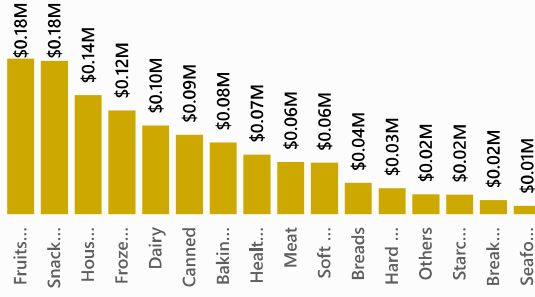


FAT CONTENT

Low Fat Regular

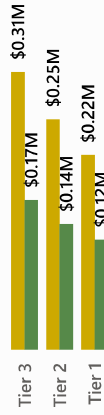
ITEM TYPE

Total Sales Avg Sales No of Items Avg Rating



FAT BY OUTLET

Low Fat Regular



OUTLET ESTABLISHMENT

\$250K

\$200K

\$150K

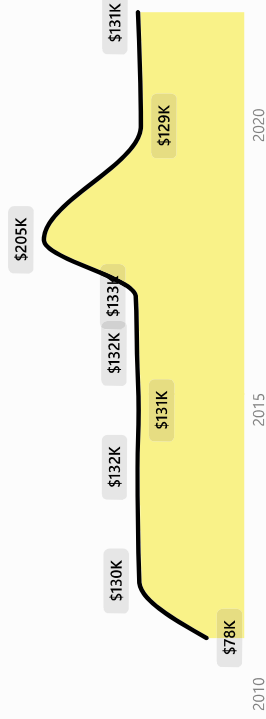
\$100K

\$50K

2010

2015

2020

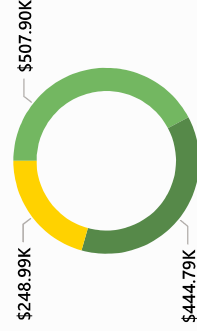


OUTLET SIZE

Medium Small High

OUTLET LOCATION

100%



Tier 3

Tier 2

Tier 1

472.13K

393.15K

336.40K

71.3%

OUTLET TYPE

Outlet Type Total Sales No of Items Avg Sales Avg Rating Item Visibility

Grocery Store	\$151.94K	1083	\$140	4	0.10
Supermarket Type2	\$131.48K	928	\$142	4	0.06
Supermarket Type1	\$787.55K	5577	\$141	4	0.06
Supermarket Type3	\$130.71K	935	\$140	4	0.06