



DMART SUPERSTORE SALES REPORT

2015

2016

2017

2018

Dashboard

Forecast

Order
9994

Customer
50

Revenue
15M

Profit
4M

Sales by Gender

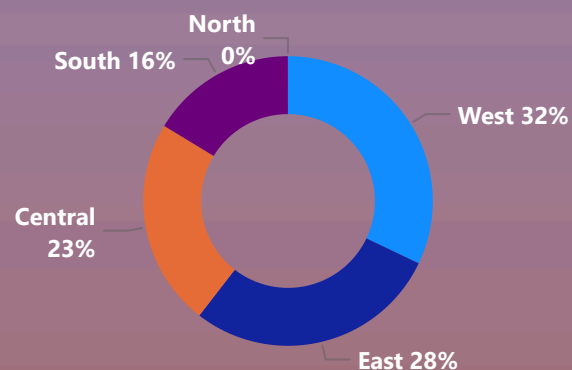
Male

10M

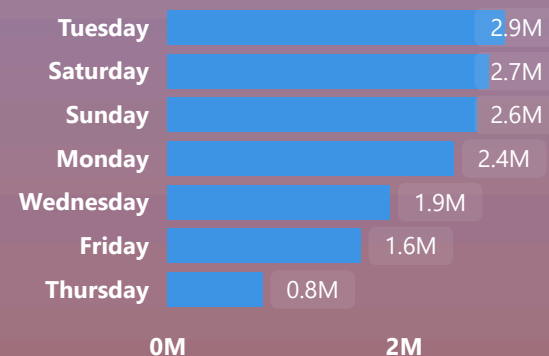
Female

5M


Sales by Region



Sum of Sales by Day Name



Sales by Season



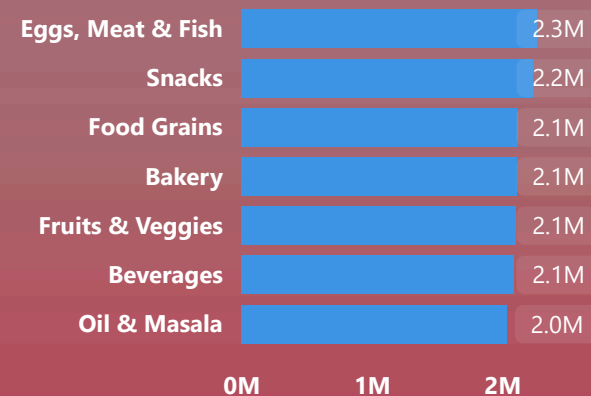
Sales vs Profit by City

City	Sum of Sales	Sum of Profit
Bodi	667177	1,73,655.13
Chennai	634963	1,60,921.33
Coimbatore	634748	1,57,399.41
Cumbum	626047	1,56,355.13
Dharmapuri	571553	1,41,593.05
Dindigul	575631	1,44,872.95
Kanyakumari	706764	1,72,217.74
Karur	642273	1,69,305.94
Krishnagiri	637273	1,60,477.48
Madurai	617836	1,52,548.61
Nagercoil	551435	1,37,848.47
Namakkal	598530	1,45,502.10
Ooty	599292	1,50,078.92
Perambalur	659738	1,71,132.19
Pudukottai	653179	1,64,072.63
Ramanadhapuram	634386	1,58,951.03
Salem	657093	1,60,899.30
Tenkasi	643652	1,56,230.72
Theni	579553	1,42,739.78
Tirunelveli	659812	1,65,169.01
Trichy	541403	1,36,059.94
Vellore	676550	1,74,073.01
Viluppuram	581274	1,44,200.64
Virudhunagar	606820	1,50,816.69
Total	14956982	37,47,121.20

Sales by Monthly Trends



Sales by Category

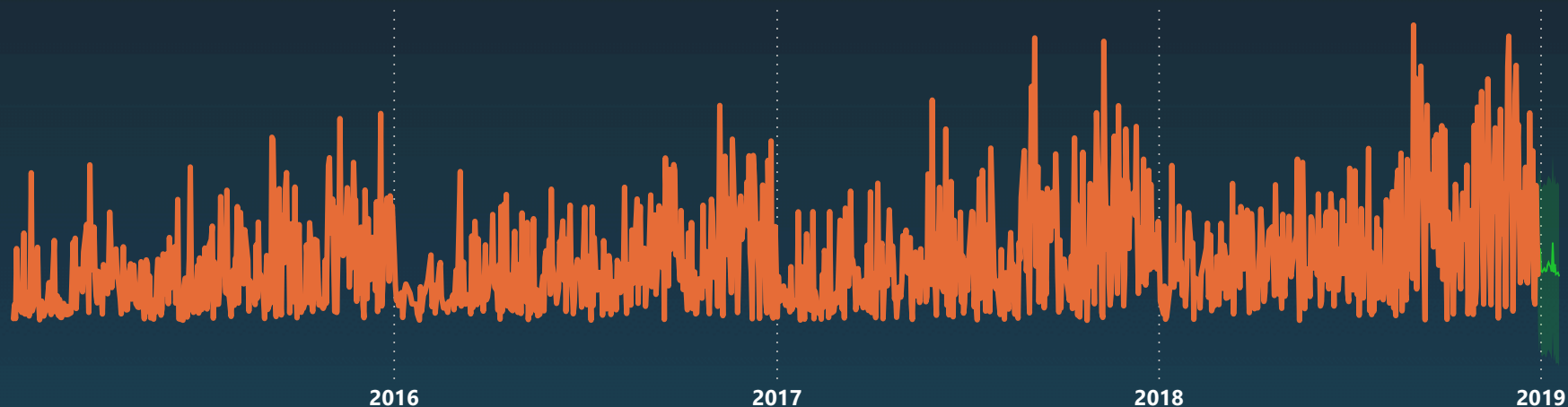


DMART SUPERSTORE SALES - 21 DAYS FORECAST

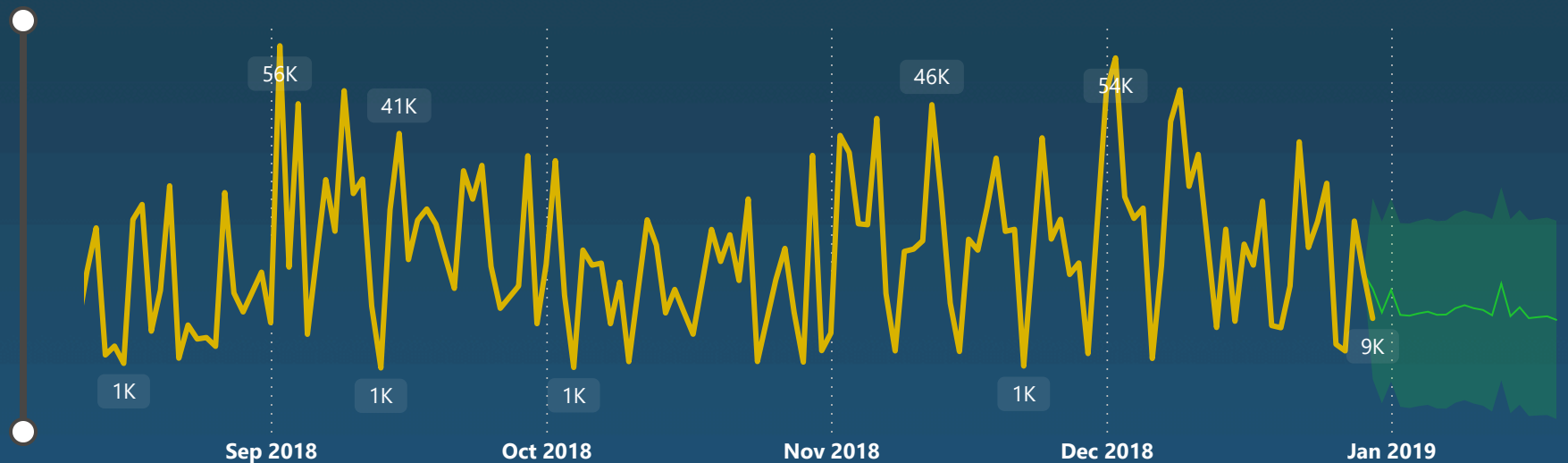
Dashboard

Forecast

Sales Forecast - 21 Days



Sales Forecast - 21 Days



Sales by City

Kanyakumari	0.71M
Vellore	0.68M
Bodi	0.67M
Tirunelveli	0.66M
Perambalur	0.66M
Salem	0.66M
Pudukottai	0.65M
Tenkasi	0.64M
Karur	0.64M
Krishnagiri	0.64M
Chennai	0.63M
Coimbatore	0.63M
Ramanadhapuram	0.63M
Cumbum	0.63M
Madurai	0.62M
Virudhunagar	0.61M
Ooty	0.60M
Namakkal	0.60M
Viluppuram	0.58M
Theni	0.58M
Dindigul	0.58M
Dharmapuri	0.57M
Nagercoil	0.55M
Trichy	0.54M

0.0M

0.5M