



Current Month Transaction

9,516!

Goal: 10094 (-5.73%)

Current Month Profit

\$36,909!

Goal: 39.44K (-6.41%)

Current Month Returns

256✓

Goal: 268 (+4.48%)

product_brand	Total Transactions	Total Profit	Profit Margin	Return Rate
Hermanos	2,796	\$11,233	58.71%	0.95%
Ebony	2,657	\$10,224	59.84%	0.78%
Tell Tale	2,642	\$10,168	58.01%	0.96%
Tri-State	2,597	\$10,130	58.64%	1.07%
High Top	2,537	\$10,006	60.46%	0.80%
Nationeel	2,319	\$9,642	60.43%	1.15%
Best Choice	2,206	\$9,510	60.88%	0.79%
Horatio	2,124	\$8,911	58.35%	1.44%
Fort West	2,096	\$7,908	59.88%	0.95%
Fast	2,094	\$8,322	61.24%	0.96%
Carrington	2,039	\$7,780	59.75%	0.65%
Red Wing	2,027	\$8,377	59.32%	1.02%
Sunset	1,992	\$7,072	60.40%	1.02%
Big Time	1,980	\$8,057	60.25%	1.02%
Cormorant	1,908	\$8,120	61.61%	0.94%
Super	1,902	\$7,253	60.67%	0.84%
High Quality	1,893	\$8,416	59.98%	1.20%
Imagine	1,848	\$7,734	61.23%	1.13%
BBB Best	1,827	\$6,646	62.21%	0.69%
PigTail	1,808	\$6,016	60.88%	1.07%
Golden	1,793	\$6,770	58.60%	0.70%
Plato	1,776	\$6,756	63.64%	1.11%
Denny	1,770	\$7,848	58.01%	1.03%
Landslide	1,656	\$5,313	58.61%	0.82%
CDR	1,558	\$6,020	58.84%	1.16%
Total	58,177	\$230,817	59.83%	0.96%

Select all

Canada

Mexico

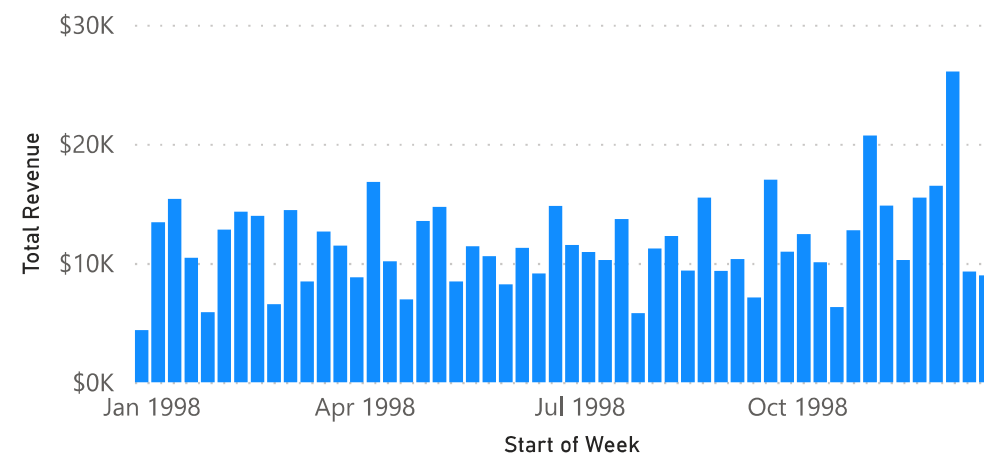
USA



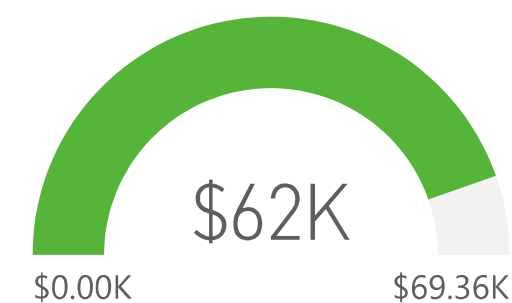
Total Transactions



Weekly Revenue Trending



Revenue vs. Target





Monthly Profit

\$71,682✓

Goal: 67.87K (+5.61%)

Most Sold Product

Great English Muffins

499

Quantity Sold

\$1,203

Total Revenue

Most Returned Product

Monarch Rice Medly

12

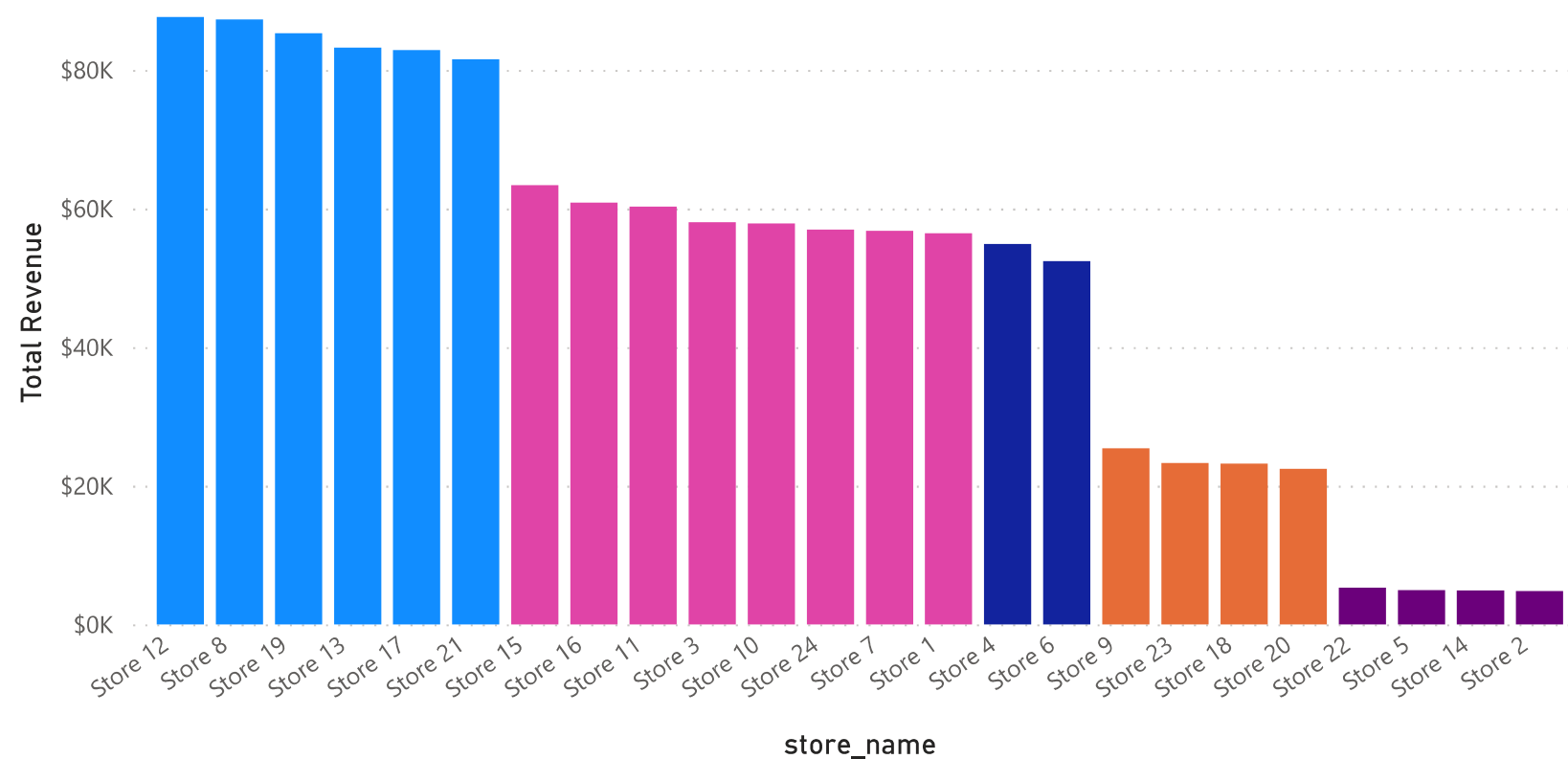
Quantity Returned

2.76%

Return Rate

Total Revenue of Stores

store_type Deluxe Supermarket Gourmet Supermarket Mid-Size Grocery Small Grocery Supermarket



store_name

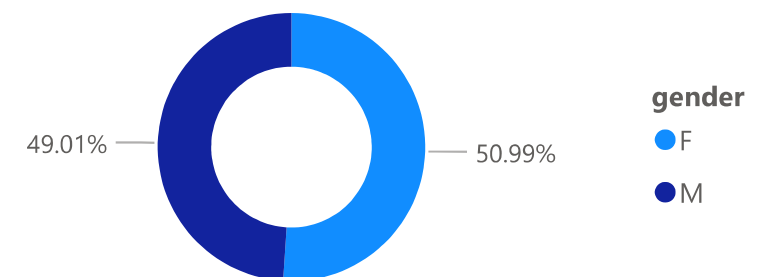
Select all

Canada

Mexico

USA

Revenue by gender



Revenue by Member Card

