



## General View

Track how customer numbers and revenue have evolved over time. This section helps you spot key growth patterns and trends, giving a clear picture of overall performance.



## Sales Mode View

Detailed breakdown of customers and revenue based on sales channels like agent, direct, app, and website. You can also explore how these metrics shift month by month.



## Age Group View

Explore customer age group data to understand how settlement percentages vary, identify preferred sales modes by age, and policy choices across different demographics.



Shield Insurance

General View

Month

city

policy\_id

Age Group

Revenue

Customers


DRG

DCG

Customer Trend

Revenue Trend

Customer Trend by Month



Customer Segmentation

city	Age Group	Total customers	Total revenue
Chennai	18-24	296	4.21M
Chennai	25-30	432	7.25M
Chennai	31-40	1236	36.98M
Chennai	41-50	531	21.89M
Chennai	51-65	262	15.80M
Chennai	65+	209	20.18M
Delhi NCR	18-24	1062	14.77M
Delhi NCR	25-30	1474	27.44M
Delhi NCR	31-40	4741	146.49M
Total		26841	989.25M

Customer Split

Revenue Split

city

Total Customers

Total revenue

Chennai

2966

106M

Delhi NCR

11007

402M

Hyderabad

4340

161M

Indore

2096

81M

Mumbai

6432

240M

Age Group

Total revenue

Total Customers

18-24

36.19M

2640

25-30

67.71M

3617

31-40

356.03M

11455

41-50

196.02M

4699

51-65

148.41M

2511

65+

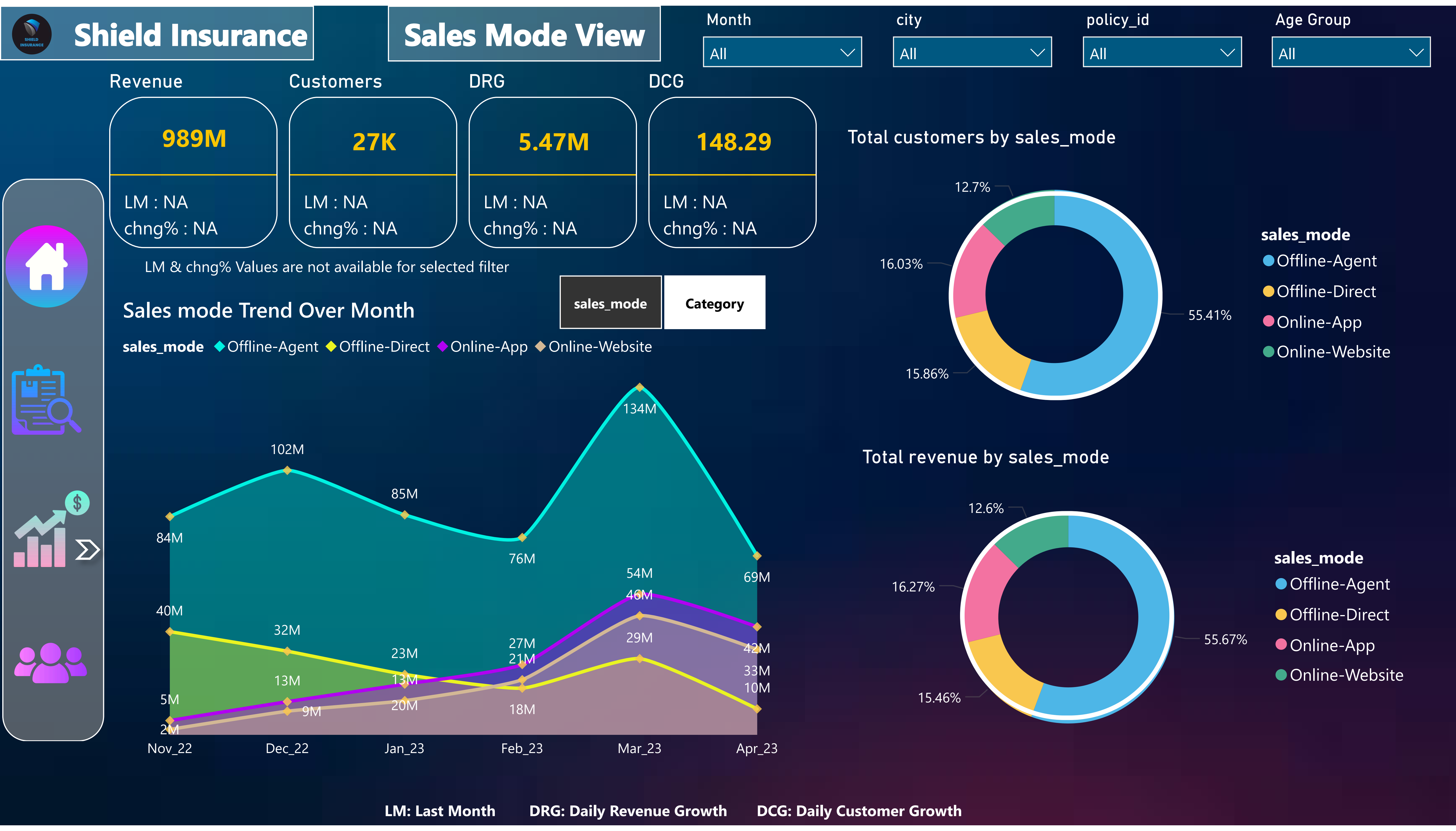
184.89M


1919

LM: Last Month

DRG: Daily Revenue Growth

DCG: Daily Customer Growth





Shield Insurance

Age group View

Month: All

city: All

policy\_id: All

Age Group: All

Revenue

989M

LM : NA  
chng% : NA

Customers

27K

LM : NA  
chng% : NA

DRG

5.47M

LM : NA  
chng% : NA

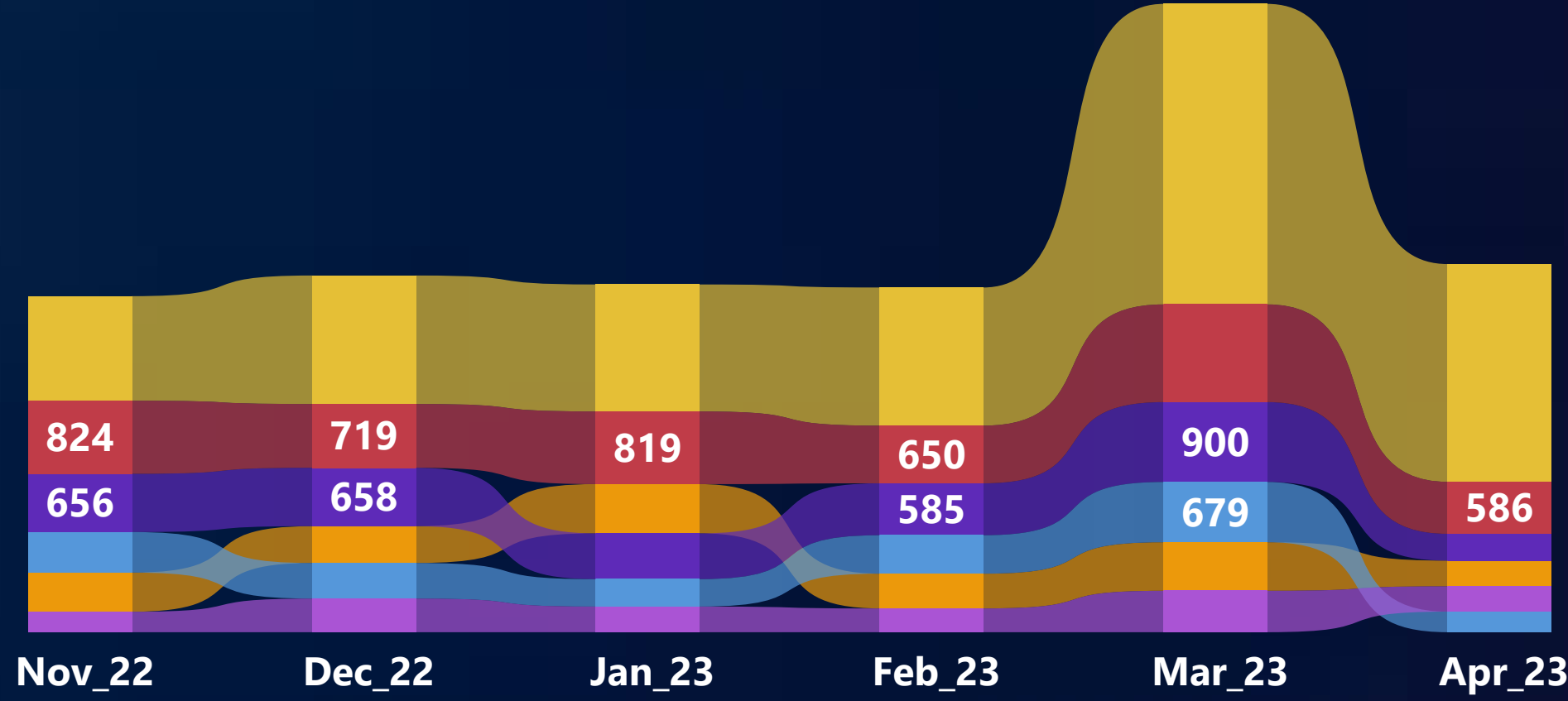
DCG

148.29

LM : NA  
chng% : NA

Customer Trend by Age Group


Age Group 18-24 25-30 31-40 41-50 51-65 65+



Policy vs Age Group


policy_id	18-24	25-30	31-40	41-50	51-65	65+	Total
POL1048HEL	45	127	659	313	228	296	1668
POL2005HEL	47	86	578	333	354	570	1968
POL3309HEL	315	555	2026	571	256	106	3829
POL4321HEL	1223	1172	1405	351	187	96	4434
POL4331HEL	551	679	1741	460	179	125	3735
POL5319HEL	134	347	1628	755	314	151	3329
POL6093HEL	111	223	1114	633	273	189	2543
POL6303HEL	131	281	1383	772	314	136	3017
POL9221HEL	83	147	921	511	406	250	2318
Total	2640	3617	11455	4699	2511	1919	26841

Estimated Settlement Amount by Age Group



Total customers by Age Group and sales\_mode

Offline-Agent Offline-Direct Online-App Online-Website



LM: Last Month

DRG: Daily Revenue Growth

DCG: Daily Customer Growth