

## Sales Dashboard

Quantity

22K

Profite

175K

AvgDelivery

10

Sales

2M

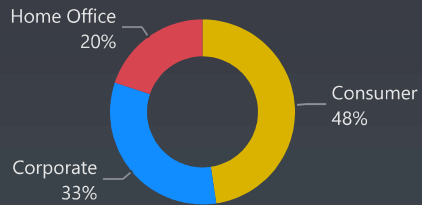
Region

Central

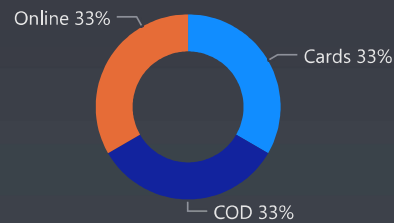
East

South

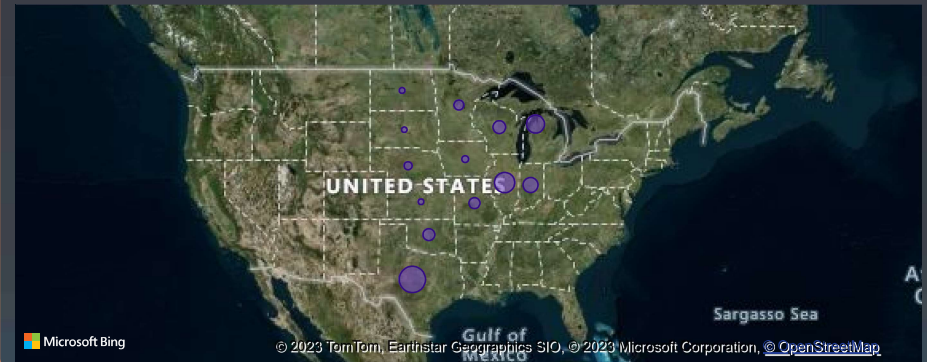
### Sum of Sales by Segment



### Sum of Sales by Payment Mode

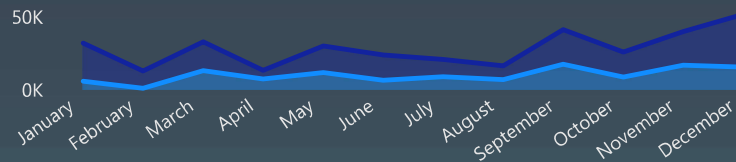


### Sum of Sales and Sum of Profit by State




### Monthly Sales by Year on Year

Year ● 2019 ● 2020




### Monthly Profit by Year on Year

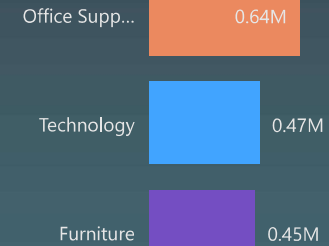
Year ● 2019 ● 2020



### Sales by SubCategory



### Sales by Category



### Sales by Ship Mode

