

Credit Card Transaction Report

Week Start Date

All

Sum of Revenue

57M

Transaction count

667K

Transaction amount

46M

Quarter Count

Q4

Q3

Q2

Q1

Count of client_num
by qtr

Q4

Q3

Q1

Q2

Sum of
interest_earned

8M

6M

4M

2M

0M

card_category Sum of Revenue Sum of total_trans_amt Sum of interest_earned

Platinum 1135608 953314 161629

Gold 2533682 2091362 384755

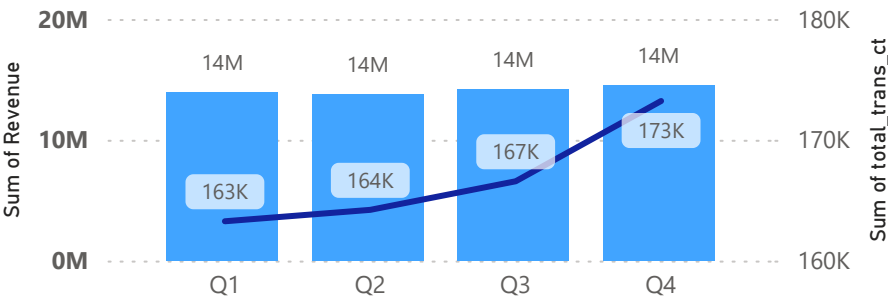
Silver 5659109 4647596 821923

Blue 47188612 37840749 6614173

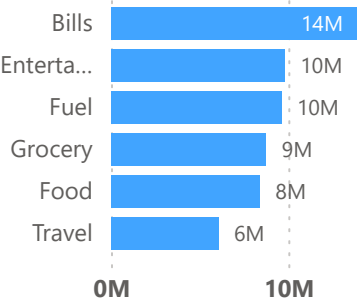
Total 56517011 45533021 7982480

QTR Revenue and Sum total trans count

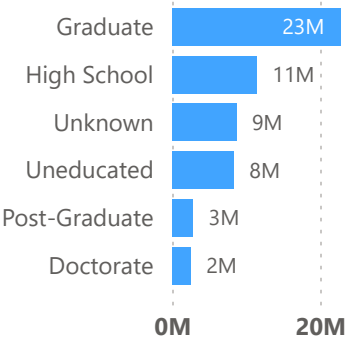
Sum of Revenue Sum of total_trans_ct



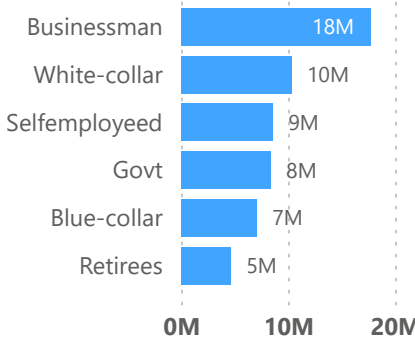
Revenue by Expenditure
type



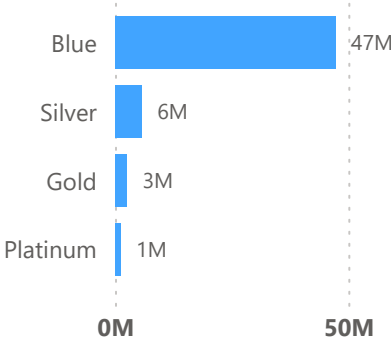
Revenue by Education level



Revenue by Education level



Revenue by Expenditure type



Credit Card Customer Report

Sum of Revenue

57M

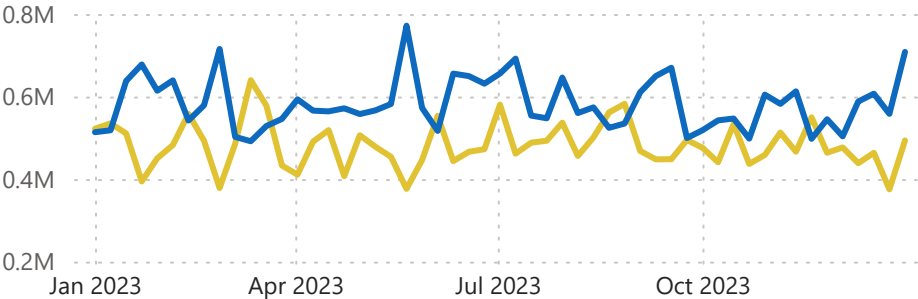
Transaction count

667K

Total Income

588M

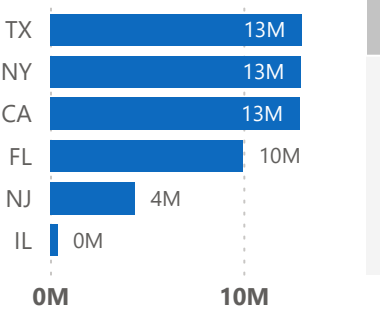
Sum of Revenue by week_start_date and gender



Sum of Revenue by gender



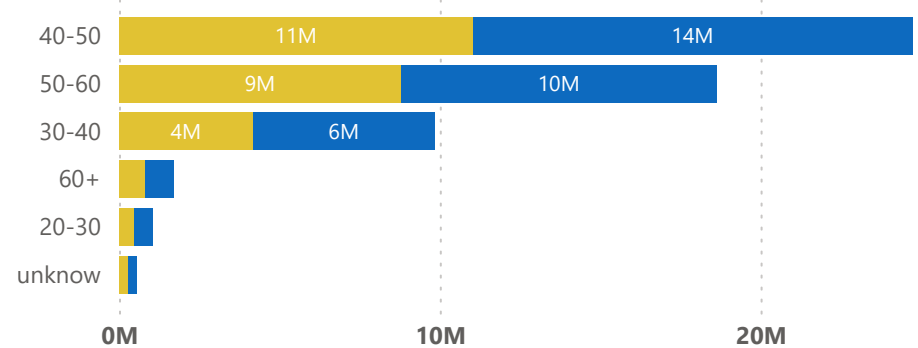
Revenue by State



Quarter Count



Revenue by Age



Revenue by Education level

