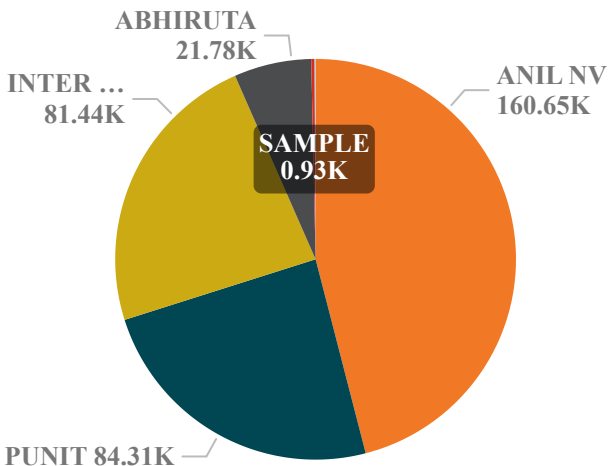
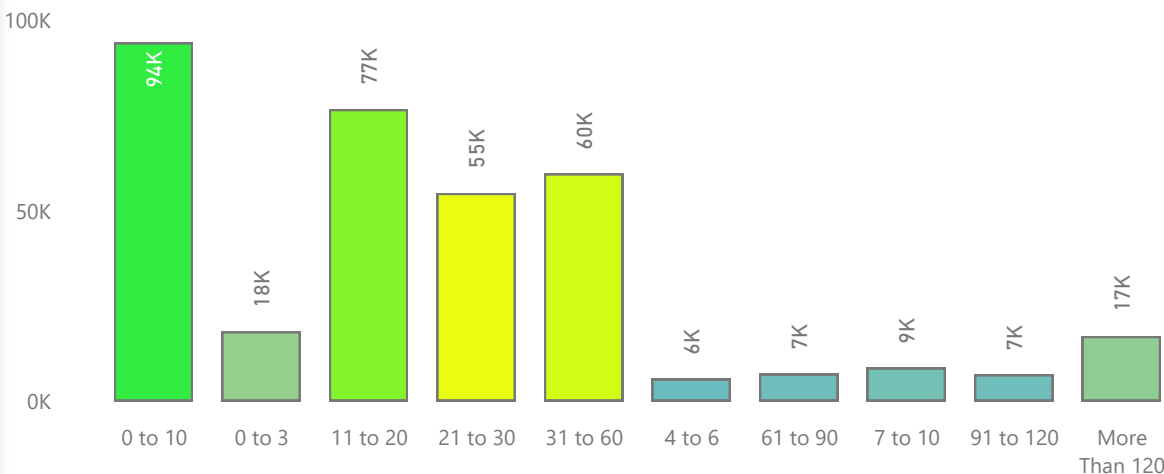




FABRIC STOCK REPORT

[Clear all](#)**Total QTY****3,49,403****Q1****2,66,315****Q3****31,128****P1****6,425****P3****10,936****Q10****12,732****SURPLUS****16,771****Account Holder vs QTY (KGs)****No of Lots****2747****No of Customers****75****No of Orders****713****Category wise QTY****Q1**

1

6

10

9

3

P1

4

P3

5

P6

Account Holder

ABHIRUTA

ANIL NV

INTER UNIT

PUNIT

RAHUL PATIL

SAMPLE

Item Type

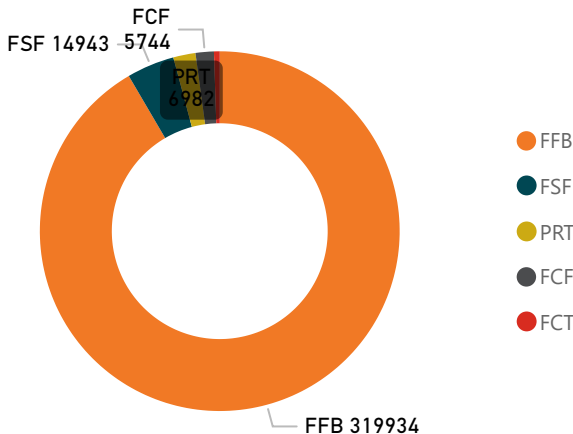
FCF

FCT

FFB

FSF

PRT

Sum of KGs by Item Type

Account Holder	1	10	3	4	5	6	9	P1	P3	P6	Total
ABHIRUTA	9,746.37	10,460.09	172.17			376.34		526.82	493.09	5.80	21,780.68
ANIL NV	1,37,952.01	554.27	10,007.23	47.06		5,282.33	70.07	1,279.04	5,313.50	143.27	1,60,648.78
INTER UNIT	59,780.91	1,717.22	11,429.12		2,038.17	2,285.49	958.47	1,100.14	2,116.16	17.96	81,443.64
PUNIT	57,620.35		9,519.61	106.00		5,705.49	4,746.10	3,519.16	3,013.25	83.21	84,313.17
RAHUL PATIL	283.60			0.50							284.10
SAMPLE	932.17										932.17
Total	2,66,315.41	12,731.58	31,128.13	153.56	2,038.17	13,649.65	5,774.64	6,425.16	10,936.00	250.24	3,49,402.54



FABRIC STOCK REPORT



Total QTY	Q1	Q3	P1	P3	Q10	SURPLUS	Total Customers	Total Orders
3,49,403	2,66,315	31,128	6,425	10,936	12,732	16,771	75	713

Account Holder						Order Status				Brand Name
ABHIRUTA	ANIL NV	INTER UNIT	PUNIT	RAHUL PATIL	SAMPLE	Active	Closed	Open	Par Used	All

CustomerName	0 to 10	0 to 3	11 to 20	21 to 30	31 to 60	4 to 6	61 to 90	7 to 10	91 to 120	More Than 120	Total
2D INTERNATIONAL	380.80		128.10	391.65						33.37	933.92
AAROKA FASHION PVT LTD					31.60						31.60
ACTIVE CLOTHING CO LIMITED					15.20						15.20
ALPHA CLOTHING LIMITED	17.61		20.30								37.91
ARYAN APPARELS PRIVATE LTD	65.53		660.64	10.24	9.00		164.91		55.79		966.11
BEE VEE IMPEX	342.13		363.11	222.99	666.72		126.46			55.56	1,776.97
BEST APPARELS (A UNIT OF BEST CORP.)			2,127.26	199.26							2,326.52
BMD PRIVATE LTD.	282.24	1,393.65	1,979.17		1,102.51	13.18	433.13	647.21			5,851.09
BMD PVT LIMITED					57.06		44.42		48.46	15.43	165.37
BODY CARE INTERNATIONAL LTD.									44.28		44.28
BRANDIX APPAREL (Pvt) LIMITED				12.35							12.35
BRANDIX APPAREL INDIA PRIVATE LIMIT	9,044.72		44.65	918.46	181.78		163.43		124.22	231.26	10,708.52
CENTURY APPARELS (P) LTD			14.25	180.36	490.97		477.30			171.15	1,334.03
CHEER SAGAR	2,929.75		4,307.02	587.57	10.30		42.08				7,876.72
CLIFTON EXPORT PRIVATE LIMITED										961.57	961.57
COLUMBIA SPORTSWEAR COMPANY					49.82		14.55				64.37
COURTAULDS CLOTHING LANKA (P) LTD							38.96			152.76	191.72
CPS TEXTILES PRIVATE LIMITED	10,982.73	1,289.09	17,617.31	22,626.05	7,768.37		65.83		133.77	115.92	60,599.07
Total	94,211.87	18,283.12	76,694.68	54,652.92	59,790.41	5,835.43	7,151.58	8,761.74	6,971.37	17,049.42	3,49,402.54

Q1	
1	6
10	9
3	P1
4	P3
5	P6

Station
READY
SURPLUS

Item Type	
FCF	FSF
FCT	PRT
FFB	

WH		
60	68	89
65	69	91
67	88	98