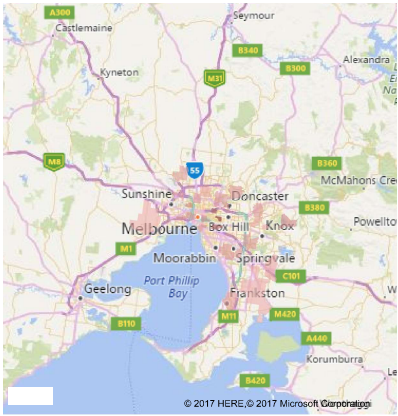
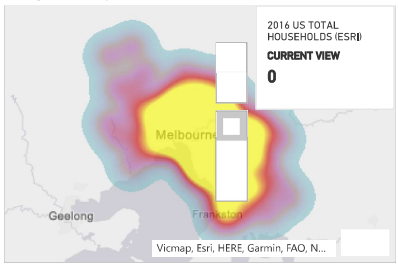


Melbourne House Prices

Average of Price by Postcode

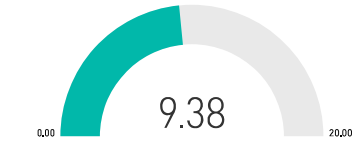


Average of Price by Postcode



CouncilArea	Suburb	Average of Price
Knox	Bayswater	560000.00
	Bayswater North	825000.00
Maroondah	Bayswater North	605333.33
	Beaconsfield Upper	675000.00
Cardinia	Beaumaris	1500333.33
	Beaumaris	1729000.00
Bayside	Bellfield	782750.00
	Bellfield	792115.38
Banyule	Bentleigh	1251875.00
	Bentleigh	1248217.21
Glen Eira	Bentleigh East	1131097.35
	Bentleigh East	1067408.80
Glen Eira	Bentleigh East	666600.00
	Bentleigh East	666600.00
Casey	Bentleigh East	1173900.00
	Bentleigh East	1325333.33
Bayside	Black Rock	1325333.33
	Blackburn	1367333.33
Whitehorse	Blackburn	1367333.33
	Blackburn North	1195000.00
Blackburn South	Blackburn North	1020000.00
	Blackburn South	1020000.00
Total		1071536.82

Average Distance to City



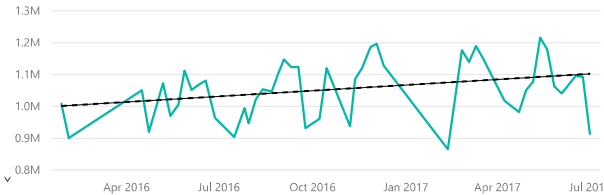
Date

1/28/2016 7/1/2017

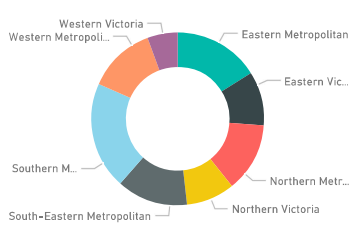
YearBuilt

All

Average of Price by Year, Quarter, Month and Day



Average of Price by Regionname



Average of Price by CouncilArea

