

Credit Card Transaction Report

Revenue
23.4M

Transactions
18.9M

Interest
3.3M

Count
277.9K

Silver

Blue

Gold

Platinum

All

Q4

Q3

Q2

Q1

Low

High

Medium

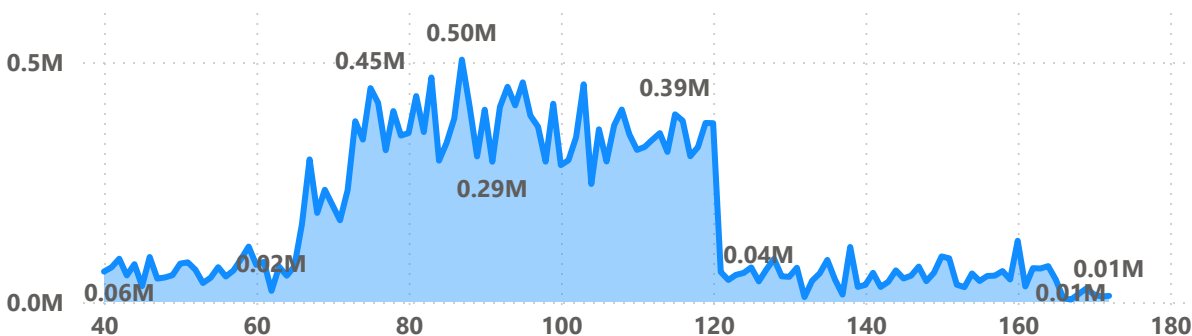
M

F

card_category Sum of Revenue Sum of total_trans_amt Sum of interest_earned

card_category	Sum of Revenue	Sum of total_trans_amt	Sum of interest_earned
Total	23443010	18876230	3,316,250.05
Blue	19807515	15878707	2,784,152.79
Silver	2329193	1912200	340,152.51
Gold	934132	767362	144,414.82
Platinum	372171	317961	47,529.93

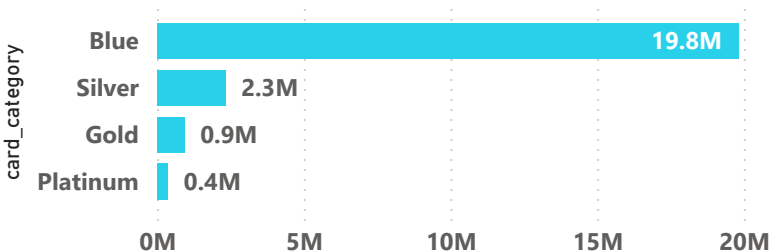
Revenue By Acquisition Cost



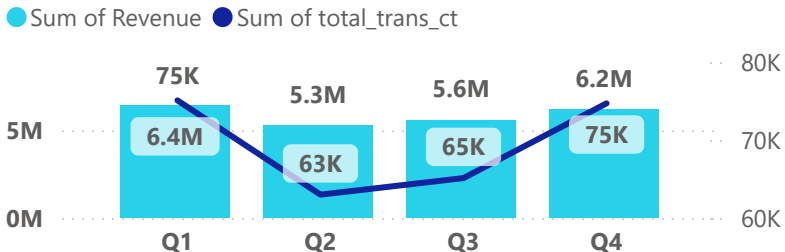
Revenue By Expenditure Type



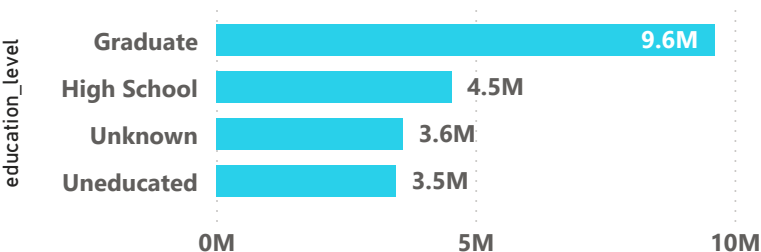
Revenue By Card Category



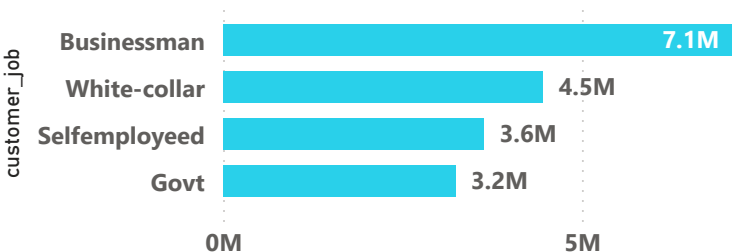
Quarter Revenue & Total Transaction Count



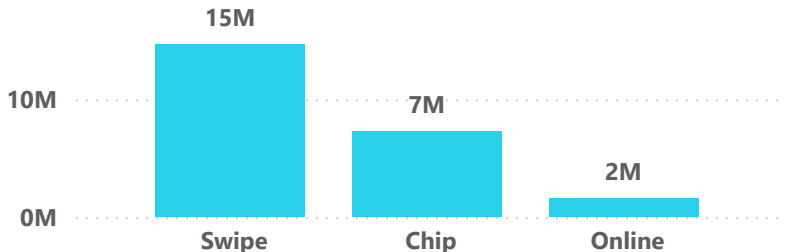
Revenue By Education Level



Revenue By Customer Job



Revenue By Chip



Credit Card Customer Report

Silver

Blue

Gold

Platinum

All



Low

High

Medium

Q4

Q3

Q2

Q1

Revenue
23.4M

Transactions
18.9M

Income
575.9M

CSS
32.2K

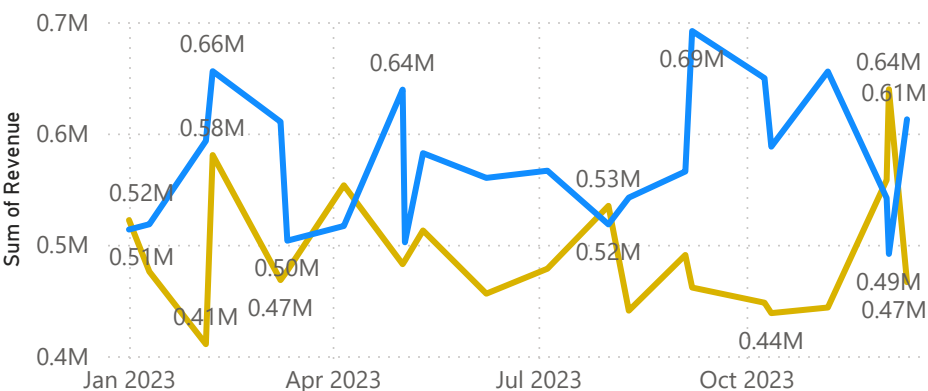
M

13M

F

11M

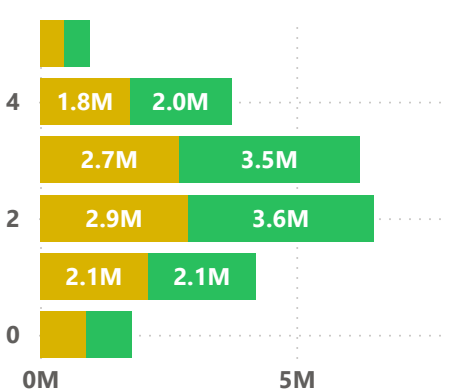
Sum of Revenue by Year, Month, Day and gender



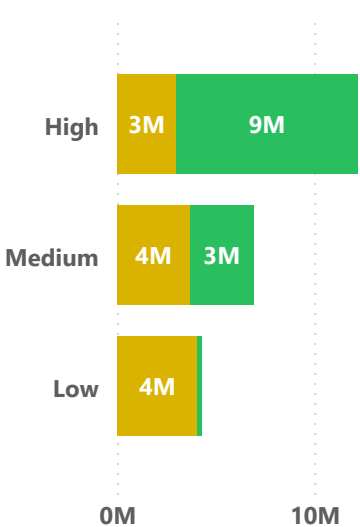
customer_job Sum of Revenue Sum of interest_earned Sum of income

customer_job	Sum of Revenue	Sum of interest_earned	Sum of income
Total	23443010	3,316,250.05	575914439
Businessman	7139858	1,036,531.71	186959919
White-collar	4454834	636,078.27	103930055
Selfemployeed	3633206	494,023.14	75313288
Govt	3233769	465,498.88	88773989
Blue-collar	2915160	398,811.43	72262158

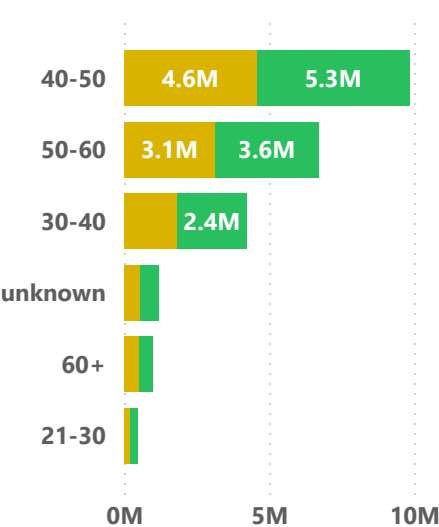
Revenue By Dependenet Count



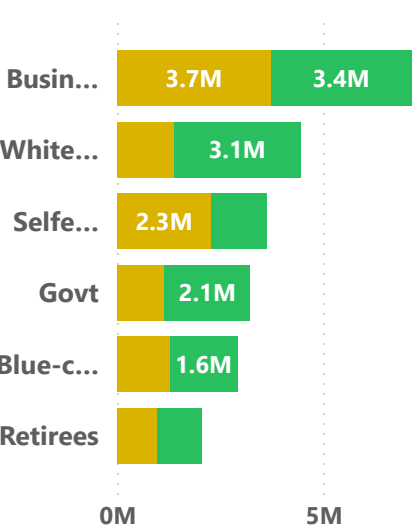
Revenue By Income Group



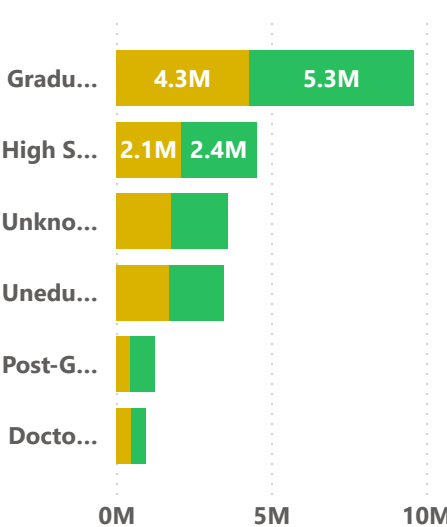
Revenue By Age Group



Revenue By Customer Job



Revenue By Education Level



Revenue By State

