



+1.800.938.1809





N10179455 - 01

<b>SHIPPER:</b> RAVINA OZA ABHIJIT 1 PALOS HILLS, IL 60465 USA	<b>FROM:</b> TEST COMPANY ORDER 1 3625 WILLOWBEND BLVD., SUI TE 132; CHEMISTRY LAB ROOM P058; HOUSTON, TX 77056 USA
--	--

**DELIVER TO:**  
ST FRANCIS MEDICAL CENTER  
23900 KATY FWY  
CHEMISTRY LABORATORY  
HOUSTON, TX 77054  
USA  
ATTN: JACK  
INSTRUCTION:  
REF-1:1

<b>SERVICE:</b> RTE <b>SHIP DATE:</b> WED 12-JUL-2023 23:30 <b>DEL DATE:</b> THU 13-JUL-2023 22:55 <b>ROUTE#:</b> 135 849 909	<b>Stop 1a Stop 2</b>
--	-----------------------

<b>PIECE:</b> 01 of 02	<b>QUANTITY:</b> 1	<b>DIMS:</b> 2 * 3 * 4 IN	<b>WT:</b> 1 lbs
------------------------	--------------------	---------------------------	------------------


**CONTENTS:**  
REFER: 1  
VALUE: 0.00


**After printing this label:**

1. Use the 'Print' button on this page to print your label to your laser or inkjet printer.
2. Fold the printed page along the horizontal line.
3. Place label in shipping pouch and affix it to your shipment so that the barcode portion of the label can be read and scanned.

**Warning:** Use only the printed original label for shipping. Using a photocopy of this label for shipping purposes is fraudulent and could result in additional billing charges.

+1.800.938.1809





N10179455 - 02

<b>SHIPPER:</b> RAVINA OZA ABHIJIT 1 PALOS HILLS, IL 60465 USA	<b>FROM:</b> TEST COMPANY ORDER 1 3625 WILLOWBEND BLVD., SUI TE 132; CHEMISTRY LAB ROOM P058; HOUSTON, TX 77056 USA
--	--

**DELIVER TO:**  
ST FRANCIS MEDICAL CENTER  
23900 KATY FWY  
CHEMISTRY LABORATORY  
HOUSTON, TX 77054  
USA  
ATTN: JACK  
INSTRUCTION:  
REF-1:1

<b>SERVICE:</b> RTE <b>SHIP DATE:</b> WED 12-JUL-2023 23:30 <b>DEL DATE:</b> THU 13-JUL-2023 22:55 <b>ROUTE#:</b> 135 849 909	Stop 1a Stop 2
--	----------------

<b>PIECE:</b> 02 of 02	<b>QUANTITY:</b> 1	<b>DIMS:</b> 1 * 1 * 1 IN	<b>WT:</b> 1 lbs
------------------------	--------------------	---------------------------	------------------

**CONTENTS:**  
REFER: 1  
VALUE: 0.00

After printing this label:

- 1. Use the 'Print' button on this page to print your label to your laser or inkjet printer.
- 2. Fold the printed page along the horizontal line.
- 3. Place label in shipping pouch and affix it to your shipment so that the barcode portion of the label can be read and scanned.

**Warning:** Use only the printed original label for shipping. Using a photocopy of this label for shipping purposes is fraudulent and could result in additional billing charges.