

Cucumber Report

19 Dec 2023, 19:36:39

Start : Dec 19, 7:28:55.762 pm

End : Dec 19, 7:36:38.183 pm

Duration : 7 m 42.421 s

Features

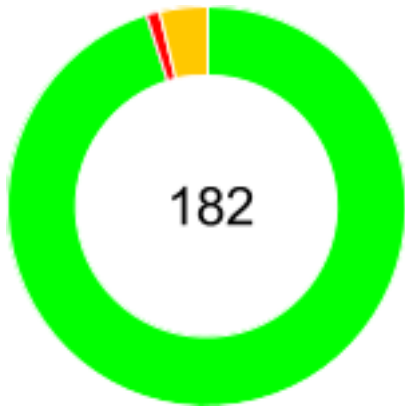
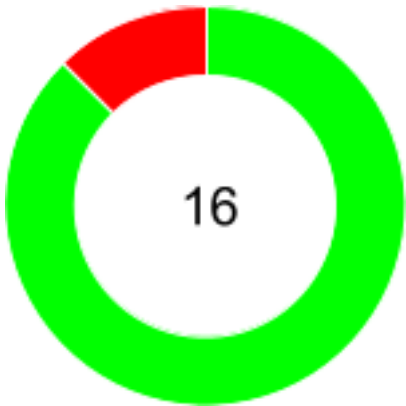
Scenarios

Steps

PASSED - 2
FAILED - 2
SKIPPED - 0

PASSED - 14
FAILED - 2
SKIPPED - 0

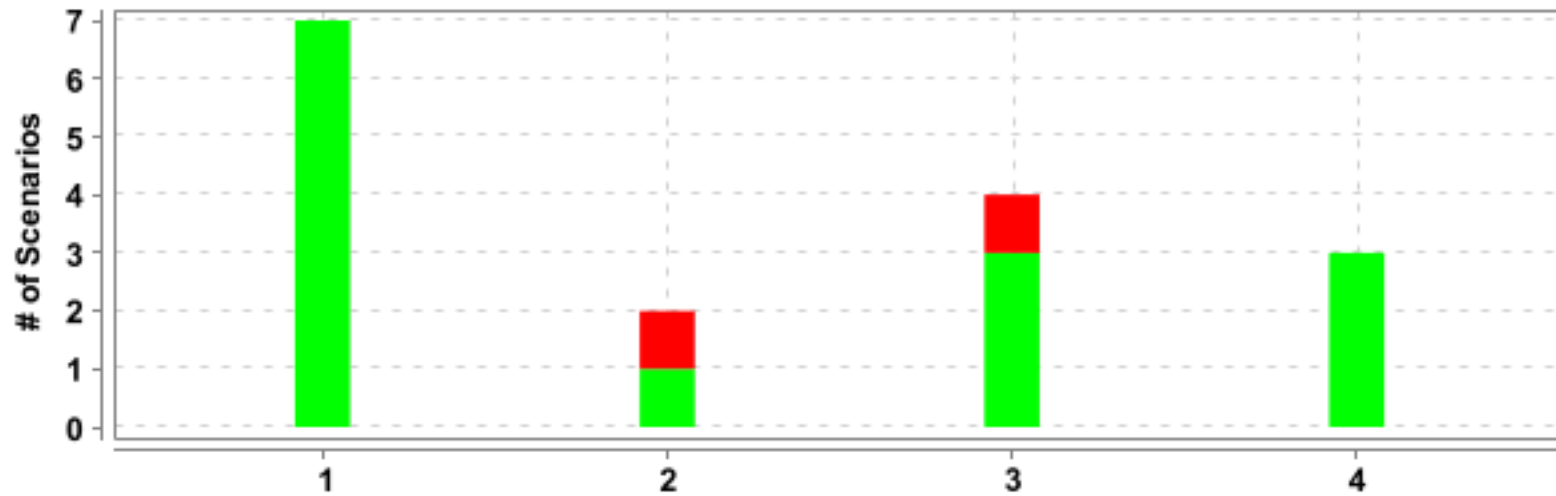
PASSED - 173
FAILED - 2
SKIPPED - 7



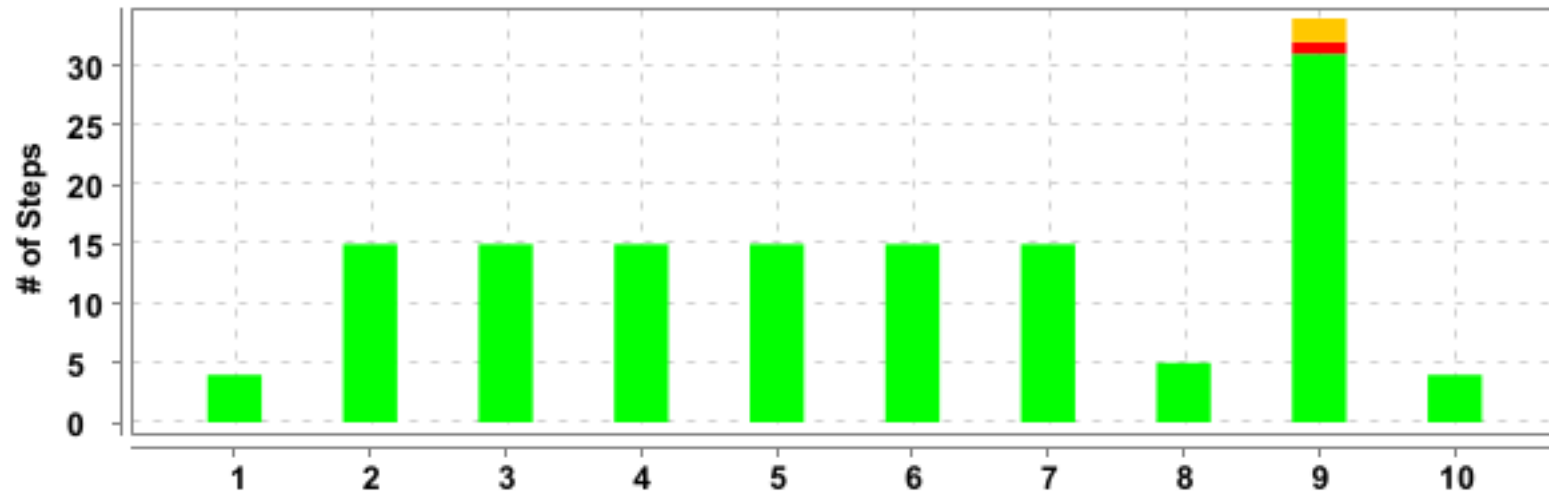
Feature		Scenario				Step			
Name	Duration	T	P	F	S	T	P	F	S
<u>verifyProductArrangeInAlphaBaticalOrder</u>	2 m 52.511 s	7	7	0	0	94	94	0	0
<u>Laptops & Notebooks Feature</u>	1 m 5.346 s	2	1	1	0	39	36	1	2
<u>My Account Test</u>	2 m 40.387 s	4	3	1	0	37	31	1	5
<u>Top Menu Feature</u>	1 m 4.133 s	3	3	0	0	12	12	0	0

#	Feature Name	Scenario Name
1	<u>Laptops & Notebooks Feature</u>	<u>User should see the products as price high to low</u>
2	<u>My Account Test</u>	<u>Verify That User Register Account Successfully</u>

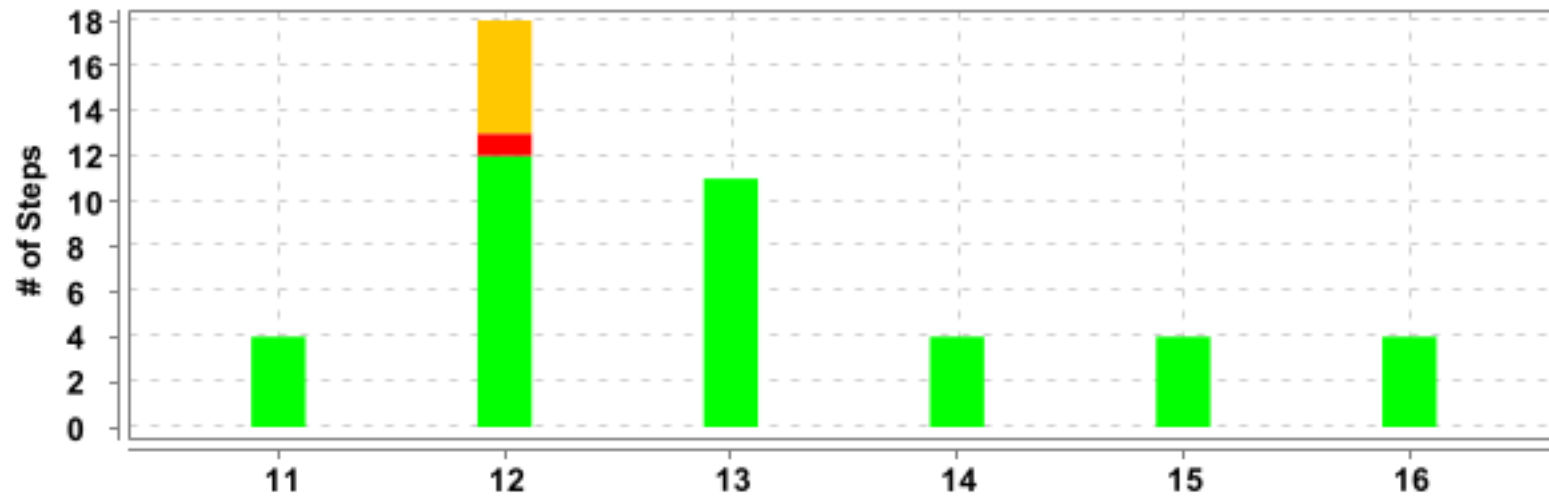
TAG	Scenario				Feature			
Name	T	P	F	S	T	P	F	S
@smoke	14	13	1	0	4	2	2	0
@regression	16	14	2	0	4	2	2	0
@sanity	6	6	0	0	4	2	2	0



#	Feature Name	T	P	F	S	Duration
1	<u>verifyProductArrangeInAlphaBaticalOrder</u>	7	7	0	0	2 m 52.511 s
2	<u>Laptops & Notebooks Feature</u>	2	1	1	0	1 m 5.346 s
3	<u>My Account Test</u>	4	3	1	0	2 m 40.387 s
4	<u>Top Menu Feature</u>	3	3	0	0	1 m 4.133 s


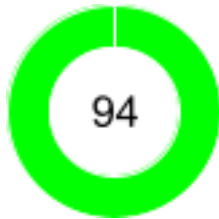


#	Feature Name	Scenario Name	T	P	F	S	Duration
1	<u>verifyProductArrangeInAlphaBaticalOrder</u>	<u>verify Product Arrange In AlphaBatical Order</u>	4	4	0	0	11.443 s
2		<u>Verify Product Added To Shopping Cart Successfully</u>	15	15	0	0	13.718 s
3		<u>Verify Product Added To Shopping Cart Successfully</u>	15	15	0	0	13.441 s
4		<u>Verify Product Added To Shopping Cart Successfully</u>	15	15	0	0	35.565 s
5		<u>Verify Product Added To Shopping Cart Successfully</u>	15	15	0	0	33.273 s
6		<u>Verify Product Added To Shopping Cart Successfully</u>	15	15	0	0	29.364 s
7		<u>Verify Product Added To Shopping Cart Successfully</u>	15	15	0	0	35.582 s
8	<u>Laptops & Notebooks Feature</u>	<u>User should see the products as price high to low</u>	5	5	0	0	9.236 s
9		<u>User should see the products as price high to low</u>	34	31	1	2	56.098 s
10	<u>My Account Test</u>	<u>Verify User Should Navigate To Register Page Successfully</u>	4	4	0	0	28.971 s

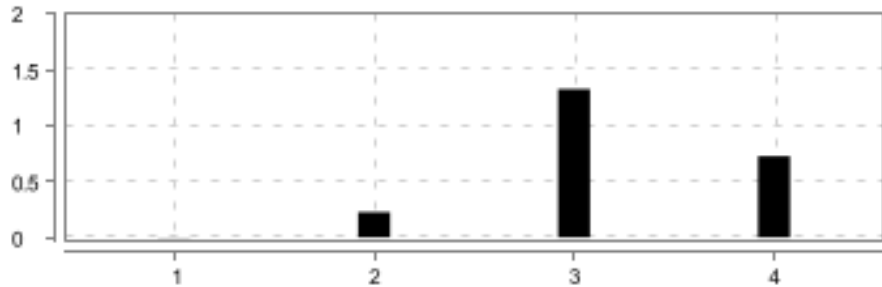



#	Feature Name	Scenario Name	T	P	F	S	Duration
11	<u>My Account Test</u>	<u>Verify User Should Navigate To LoginPage Successfully</u>	4	4	0	0	19.314 s
12		<u>Verify That User Register Account Successfully</u>	18	12	1	5	1 m 27.549 s
13		<u>Verify That User Should Login And Logout</u>	11	11	0	0	24.529 s
14	<u>Top Menu Feature</u>	<u>User should navigate to desktops page successfully</u>	4	4	0	0	35.969 s
15		<u>User should navigate to desktops page successfully</u>	4	4	0	0	19.978 s
16		<u>User should navigate to desktops page successfully</u>	4	4	0	0	8.172 s

verifyProductArrangeInAlphaBaticalOrder

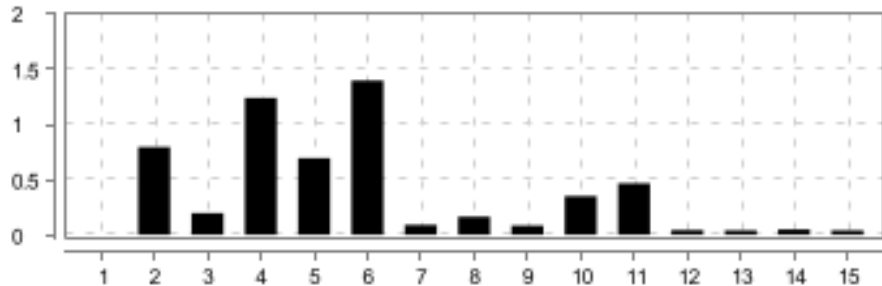
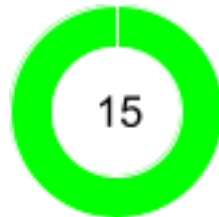
PASSED	DURATION - 2 m 52.511 s	Scenarios		Steps	
/ 7:28:55.762 pm // 7:31:48.273 pm /		Total - 7		Total - 94	
		Pass - 7		Pass - 94	
		Fail - 0		Fail - 0	
		Skip - 0		Skip - 0	

verify Product Arrange In AlphaBatical Order

<div>PASSED</div>	<div>DURATION - 11.443 s</div>		Steps	
/ 7:28:55.770 pm // 7:29:07.213 pm /			Total - 4	
verifyProductArrangeInAlphaBaticalOrder			Pass - 4	
@smoke @regression @sanity			Fail - 0	
			Skip - 0	

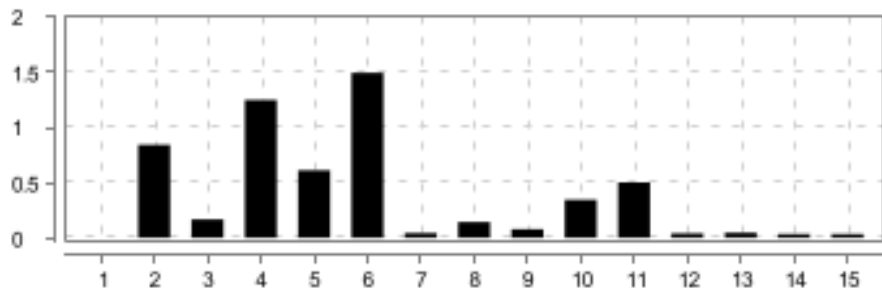
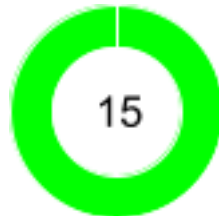
#	Step / Hook Details	Status	Duration
1	Given I am on homepage	PASSED	0.002 s
2	When I mouse hover and click on topmenu options "Desktops"	PASSED	0.227 s
3	And I mouse hover and click on topmenu sub options "Show All Desktops"	PASSED	1.327 s
4	Then I select sort by name Z to A "Name (Z - A)"	PASSED	0.726 s

Verify Product Added To Shopping Cart Successfully

<div>PASSED</div>	<div>DURATION - 13.718 s</div>	<div></div>	<div>Steps</div>	<div></div>
<div>/ 7:29:07.252 pm // 7:29:20.970 pm /</div>			<div>Total - 15</div>	
<div>verifyProductArrangeInAlphaBaticalOrder</div>			<div>Pass - 15</div>	
<div>@smoke @regression</div>			<div>Fail - 0</div>	
			<div>Skip - 0</div>	

#	Step / Hook Details	Status	Duration
1	Given I am on homepage	PASSED	0.001 s
2	When I click on currency and select GBP	PASSED	0.795 s
3	And I mouse hover and click on topmenu options "Desktops"	PASSED	0.195 s
4	And I mouse hover and click on topmenu sub options "Show All Desktops"	PASSED	1.240 s
5	And I select sort by name A to Z "Name (A - Z)"	PASSED	0.694 s
6	And I select product "HTC Touch HD"	PASSED	1.398 s
7	And I should see the product text "HTC Touch HD"	PASSED	0.090 s
8	And I enter Qty to one "1"	PASSED	0.163 s
9	And I click on Add to Cart button	PASSED	0.083 s
10	And I should see the success message Success: You have added "HTC Touch HD" to your shopping cart!	PASSED	0.349 s
11	And I click on shopping cart link into success message	PASSED	0.465 s
12	And I should see the shopping text	PASSED	0.042 s
13	And I should see the product name "HTC Touch HD"	PASSED	0.039 s
14	And I should see the model "Product 1"	PASSED	0.048 s
15	Then I should see the total "£74.73"	PASSED	0.040 s

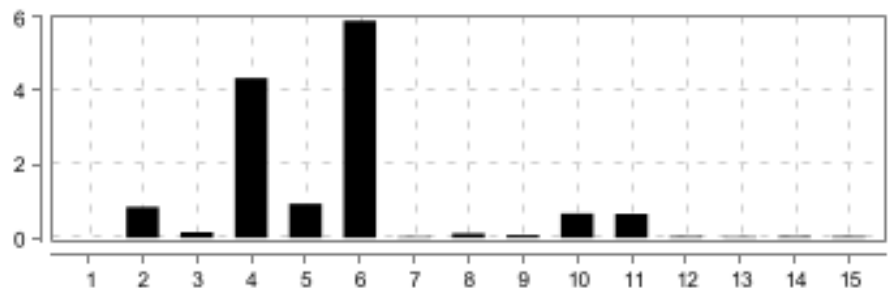
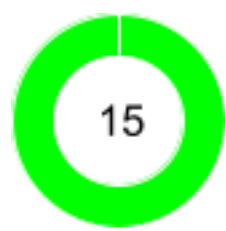
Verify Product Added To Shopping Cart Successfully

PASSED	DURATION - 13.441 s		Steps Total - 15 Pass - 15 Fail - 0 Skip - 0	
/ 7:29:20.990 pm // 7:29:34.431 pm /				
verifyProductArrangeInAlphaBaticalOrder				
@smoke @regression				

#	Step / Hook Details	Status	Duration
1	Given I am on homepage	PASSED	0.001 s
2	When I click on currency and select GBP	PASSED	0.844 s
3	And I mouse hover and click on topmenu options "Desktops"	PASSED	0.166 s
4	And I mouse hover and click on topmenu sub options "Show All Desktops"	PASSED	1.248 s
5	And I select sort by name A to Z "Name (A - Z)"	PASSED	0.611 s
6	And I select product "iPhone"	PASSED	1.496 s
7	And I should see the product text "iPhone"	PASSED	0.042 s

#	Step / Hook Details	Status	Duration
8	And I enter Qty to one "1"	PASSED	0.142 s
9	And I click on Add to Cart button	PASSED	0.078 s
10	And I should see the success message Success: You have added "iPhone" to your shopping cart!	PASSED	0.344 s
11	And I click on shopping cart link into success message	PASSED	0.503 s
12	And I should see the shopping text	PASSED	0.040 s
13	And I should see the product name "iPhone"	PASSED	0.044 s
14	And I should see the model "product 11"	PASSED	0.034 s
15	Then I should see the total "£75.46"	PASSED	0.033 s

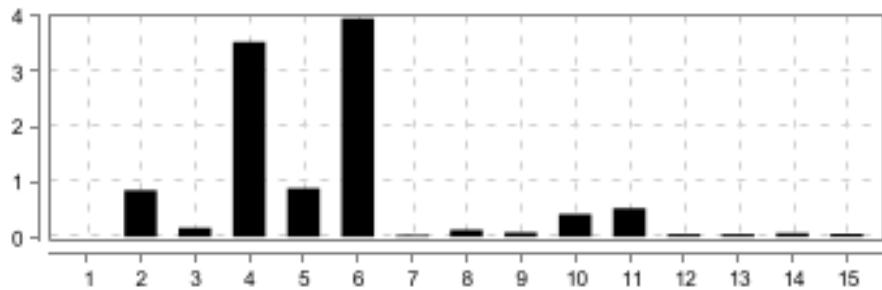
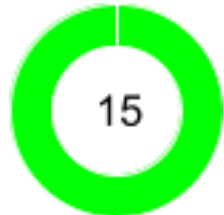
Verify Product Added To Shopping Cart Successfully

PASSED	DURATION - 35.565 s		Steps Total - 15 Pass - 15 Fail - 0 Skip - 0	
/ 7:29:34.447 pm // 7:30:10.012 pm /				
verifyProductArrangeInAlphaBaticalOrder				
@smoke @regression				

#	Step / Hook Details	Status	Duration
1	Given I am on homepage	PASSED	0.000 s
2	When I click on currency and select GBP	PASSED	0.837 s
3	And I mouse hover and click on topmenu options "Desktops"	PASSED	0.156 s
4	And I mouse hover and click on topmenu sub options "Show All Desktops"	PASSED	4.343 s
5	And I select sort by name A to Z "Name (A - Z)"	PASSED	0.925 s
6	And I select product "iPod Classic"	PASSED	5.899 s
7	And I should see the product text "iPod Classic"	PASSED	0.030 s
8	And I enter Qty to one "1"	PASSED	0.113 s
9	And I click on Add to Cart button	PASSED	0.073 s
10	And I should see the success message Success: You have added "iPod Classic" to your shopping cart!	PASSED	0.663 s
11	And I click on shopping cart link into success message	PASSED	0.649 s
12	And I should see the shopping text	PASSED	0.033 s
13	And I should see the product name "iPod Classic"	PASSED	0.030 s
14	And I should see the model "product 20"	PASSED	0.037 s

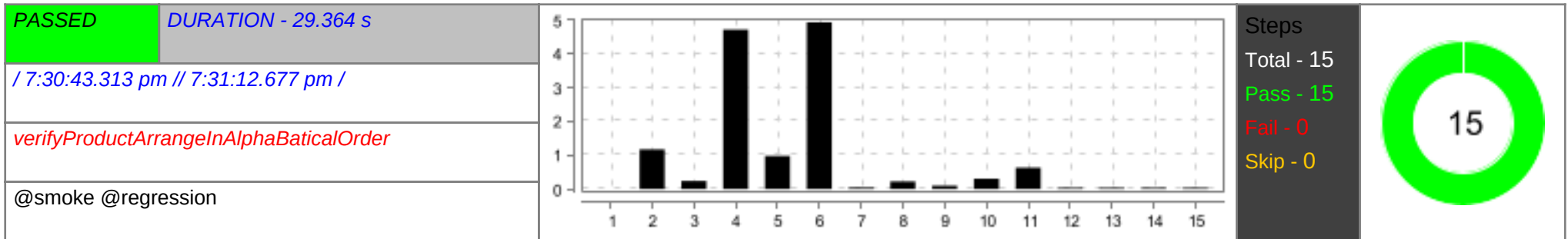
#	Step / Hook Details	Status	Duration
15	Then I should see the total "£74.73"	PASSED	0.034 s

Verify Product Added To Shopping Cart Successfully

PASSED	DURATION - 33.273 s		Steps Total - 15 Pass - 15 Fail - 0 Skip - 0	
/ 7:30:10.025 pm // 7:30:43.298 pm /				
verifyProductArrangeInAlphaBaticalOrder				
@smoke @regression				

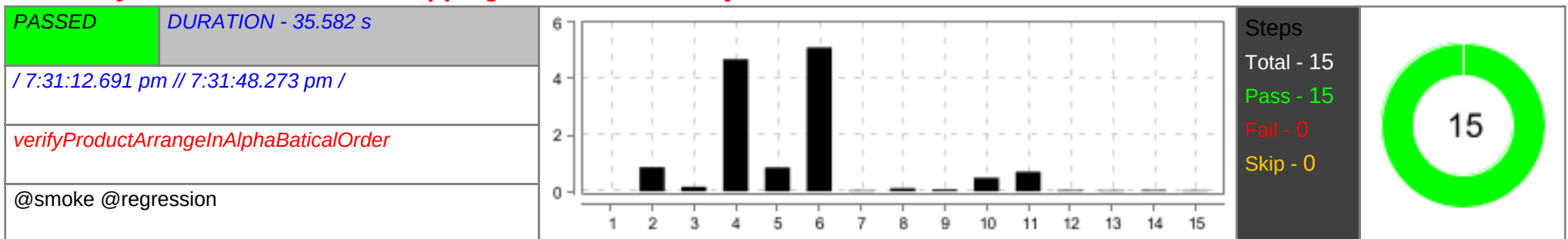
#	Step / Hook Details	Status	Duration
1	Given I am on homepage	PASSED	0.000 s
2	When I click on currency and select GBP	PASSED	0.846 s
3	And I mouse hover and click on topmenu options "Desktops"	PASSED	0.159 s
4	And I mouse hover and click on topmenu sub options "Show All Desktops"	PASSED	3.532 s
5	And I select sort by name A to Z "Name (A - Z)"	PASSED	0.880 s
6	And I select product "MacBook"	PASSED	3.957 s
7	And I should see the product text "MacBook"	PASSED	0.030 s
8	And I enter Qty to one "1"	PASSED	0.124 s
9	And I click on Add to Cart button	PASSED	0.079 s
10	And I should see the success message Success: You have added "MacBook" to your shopping cart!	PASSED	0.411 s
11	And I click on shopping cart link into success message	PASSED	0.514 s
12	And I should see the shopping text	PASSED	0.046 s
13	And I should see the product name "MacBook"	PASSED	0.049 s
14	And I should see the model "Product 16"	PASSED	0.068 s
15	Then I should see the total "£368.73"	PASSED	0.056 s

Verify Product Added To Shopping Cart Successfully




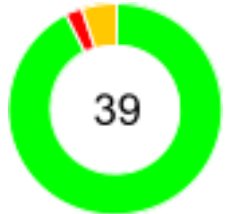
#	Step / Hook Details	Status	Duration
1	Given I am on homepage	PASSED	0.001 s
2	When I click on currency and select GBP	PASSED	1.169 s
3	And I mouse hover and click on topmenu options "Desktops"	PASSED	0.237 s
4	And I mouse hover and click on topmenu sub options "Show All Desktops"	PASSED	4.714 s
5	And I select sort by name A to Z "Name (A - Z)"	PASSED	0.980 s
6	And I select product "MacBook Air"	PASSED	4.934 s
7	And I should see the product text "MacBook Air"	PASSED	0.045 s
8	And I enter Qty to one "1"	PASSED	0.222 s
9	And I click on Add to Cart button	PASSED	0.101 s
10	And I should see the success message Success: You have added "MacBook Air" to your shopping cart!	PASSED	0.305 s
11	And I click on shopping cart link into success message	PASSED	0.634 s
12	And I should see the shopping text	PASSED	0.041 s
13	And I should see the product name "MacBook Air"	PASSED	0.035 s
14	And I should see the model "Product 17"	PASSED	0.037 s
15	Then I should see the total "£736.23"	PASSED	0.040 s

Verify Product Added To Shopping Cart Successfully

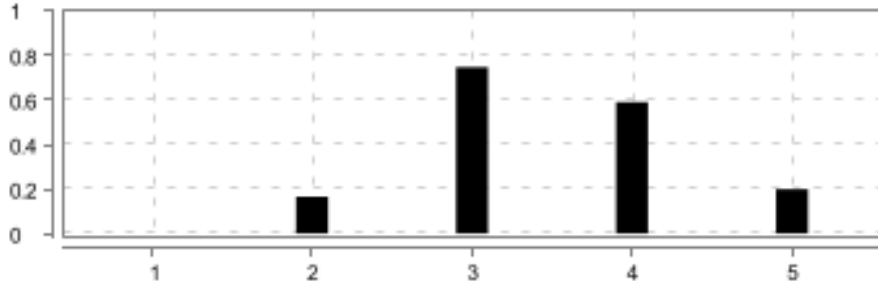



#	Step / Hook Details	Status	Duration
1	Given I am on homepage	PASSED	0.000 s
2	When I click on currency and select GBP	PASSED	0.858 s
3	And I mouse hover and click on topmenu options "Desktops"	PASSED	0.165 s
4	And I mouse hover and click on topmenu sub options "Show All Desktops"	PASSED	4.695 s
5	And I select sort by name A to Z "Name (A - Z)"	PASSED	0.843 s
6	And I select product "Sony VAIO"	PASSED	5.113 s
7	And I should see the product text "Sony VAIO"	PASSED	0.028 s
8	And I enter Qty to one "1"	PASSED	0.110 s
9	And I click on Add to Cart button	PASSED	0.067 s
10	And I should see the success message Success: You have added "Sony VAIO" to your shopping cart!	PASSED	0.479 s
11	And I click on shopping cart link into success message	PASSED	0.698 s
12	And I should see the shopping text	PASSED	0.034 s
13	And I should see the product name "Sony VAIO"	PASSED	0.027 s
14	And I should see the model "Product 19"	PASSED	0.035 s
15	Then I should see the total "£736.23"	PASSED	0.028 s

Laptops & Notebooks Feature

FAILED	DURATION - 1 m 5.346 s	Scenarios		Steps	
/ 7:31:48.287 pm // 7:32:53.633 pm /		Total - 2		Total - 39	
		Pass - 1	2	Pass - 36	39
		Fail - 1		Fail - 1	
		Skip - 0		Skip - 2	

User should see the products as price high to low

PASSED	DURATION - 9.236 s		Steps	
/ 7:31:48.287 pm // 7:31:57.523 pm /			Total - 5	
Laptops & Notebooks Feature			Pass - 5	
@smoke @regression @sanity			Fail - 0	
			Skip - 0	

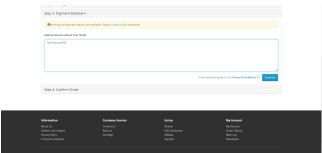
#	Step / Hook Details	Status	Duration
1	Given I am on homepage	PASSED	0.000 s
2	When I mouse hover and click on topmenu options "Laptops & Notebooks"	PASSED	0.166 s
3	And I mouse hover and click on topmenu sub options "Show All Laptops & Notebooks"	PASSED	0.748 s
4	And I select filter option as "Price (High > Low)"	PASSED	0.591 s
5	Then I should get the product arranged in price high to low order	PASSED	0.199 s

User should see the products as price high to low


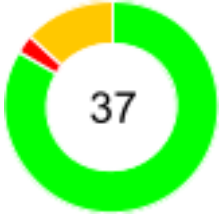
FAILED DURATION - 56.098 s / 7:31:57.535 pm // 7:32:53.633 pm / Laptops & Notebooks Feature @smoke @regression		Steps Total - 34 Pass - 31 Fail - 1 Skip - 2	
---	--	--	--

#	Step / Hook Details	Status	Duration
1	Given I am on homepage	PASSED	0.000 s
2	When I mouse hover and click on topmenu options "Laptops & Notebooks"	PASSED	0.162 s
3	And I mouse hover and click on topmenu sub options "Show All Laptops & Notebooks"	PASSED	2.190 s
4	And I select filter option as "Price (High > Low)"	PASSED	0.634 s
5	And I click on MacBook product	PASSED	4.066 s
6	And I should navigate to MacBook page and see the page heading "MacBook"	PASSED	0.037 s
7	And I click on Add to Cart	PASSED	0.071 s
8	And I should see the success add to cart message	PASSED	0.289 s
9	And I click on shopping cart link in success message	PASSED	0.490 s
10	And I should navigate to shopping cart page and see the welcome message	PASSED	0.040 s
11	And I should see the product name "MacBook" in the shopping cart	PASSED	0.032 s
12	And I change the quantity to two "2"	PASSED	0.129 s
13	And I click on update tab	PASSED	0.689 s
14	And I should see the shopping cart updated message	PASSED	0.030 s
15	And I should see the total price "\$1,204.00"	PASSED	0.029 s
16	And I click on checkout button	PASSED	20.494 s
17	And I should redirected to the checkout page and see the checkout "Checkout" text	PASSED	0.030 s

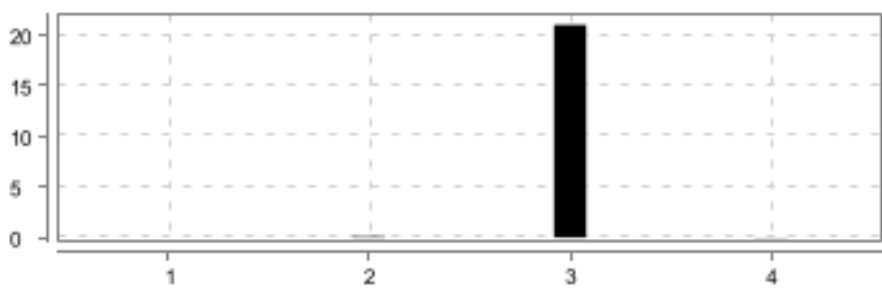

#	Step / Hook Details	Status	Duration
18	And I should see the new customer "New Customer" text	PASSED	0.027 s
19	And I click on guest checkout	PASSED	0.068 s
20	And I click on continue	PASSED	0.066 s
21	And I enter first name "Meet" in billing details	PASSED	0.917 s
22	And I enter last name "Patel" in billing details	PASSED	0.089 s
23	And I enter email address in billing details	PASSED	0.143 s
24	And I enter phone number "076543212364" in the billing details	PASSED	0.097 s
25	And I enter billing address "11 Harrow Road" in the billing details	PASSED	0.097 s
26	And I enter city "Harrow" in the billing details	PASSED	0.087 s
27	And I enter postcode "HA91SF" in the billing details	PASSED	0.086 s
28	And I enter country "United Kingdom" in the billing details	PASSED	0.094 s
29	And I enter state "Aberdeen" in the billing details	PASSED	0.127 s
30	And I click on continue in the billing details	PASSED	0.074 s
31	And I enter comment "Nothing specific" in the comment area	PASSED	0.658 s
32	<p>And I click on terms and conditions checkbox</p> <pre>org.openqa.selenium.ElementClickInterceptedException: element click intercepted: Element <input type="checkbox" name="agree" value="1"> is not clickable at point (1221, 371). Other element would receive the click: <div class="panel-body">...</div> (Session info: chrome=120.0.6099.110) Build info: version: '4.15.0', revision: '1d14b5521b' System info: os.name: 'Windows 11', os.arch: 'amd64', os.version: '10.0', java.version: '17.0.8' Driver info: org.openqa.selenium.chrome.ChromeDriver Command: [8d88ea8b7ca300c3769007cdc3ade6f5, clickElement {id=3E6025C1FA272B945375CB24BC2DBE5E_element_215}] Capabilities {acceptInsecureCerts: false, browserName: chrome, browserVersion: 120.0.6099.110, chrome: {chromedriverVersion: 120.0.6099.109 (3419140ab66..., userDataDir: C:\Users\jalpa\AppData\Local\...}, fedcm:accounts: true, goog:chromeOptions: {debuggerAddress: localhost:57195}, networkConnectionEnabled: false, pageLoadStrategy: normal, platformName: windows, proxy: Proxy(), se:cdp: ws://localhost:57195/devtoo..., se:cdpVersion: 120.0.6099.110, setWindowRect: true, strictFileInteractability: false, timeouts: {implicit: 0, pageLoad: 300000, script: 30000}, unhandledPromptBehavior: dismiss and notify, webauthn:extension:credBlob: true, webauthn:extension:largeBlob: true, webauthn:extension:minPinLength: true, webauthn:extension:prf: true, webauthn:virtualAuthenticators: true} Element: [[ChromeDriver: chrome on windows (8d88ea8b7ca300c3769007cdc3ade6f5)] -> xpath: //input[@name = 'agree']] Session ID: 8d88ea8b7ca300c3769007cdc3ade6f5 at java.base/jdk.internal.reflect.NativeConstructorAccessorImpl.newInstance0(Native Method) at java.base/jdk.internal.reflect.NativeConstructorAccessorImpl.newInstance(NativeConstructorAccessorImpl.java:77) at java.base/jdk.internal.reflect.DelegatingConstructorAccessorImpl.newInstance(DelegatingConstructorAccessorImpl.java:45) at java.base/java.lang.reflect.Constructor.newInstanceWithCaller(Constructor.java:499) at java.base/java.lang.reflect.Constructor.newInstance(Constructor.java:480) at org.openqa.selenium.remote.codec.w3c.W3CHttpResponseCodec.createException(W3CHttpResponseCodec.java:200) at org.openqa.selenium.remote.codec.w3c.W3CHttpResponseCodec.decode(W3CHttpResponseCodec.java:133) at org.openqa.selenium.remote.codec.w3c.W3CHttpResponseCodec.decode(W3CHttpResponseCodec.java:52) at org.openqa.selenium.remote.HttpCommandExecutor.execute(HttpCommandExecutor.java:191) at org.openqa.selenium.remote.service.DriverCommandExecutor.invokeExecute(DriverCommandExecutor.java:200) at org.openqa.selenium.remote.service.DriverCommandExecutor.execute(DriverCommandExecutor.java:175)</pre>	FAILED	1.178 s

#	Step / Hook Details	Status	Duration
	<pre> at org.openqa.selenium.remote.RemoteWebDriver.execute(RemoteWebDriver.java:607) at org.openqa.selenium.remote.RemoteWebElement.execute(RemoteWebElement.java:224) at org.openqa.selenium.remote.RemoteWebElement.click(RemoteWebElement.java:77) at jdk.internal.reflect.GeneratedMethodAccessor84.invoke(Unknown Source) at java.base/jdk.internal.reflect.DelegatingMethodAccessorImpl.invoke(DelegatingMethodAccessorImpl.java:43) at java.base/java.lang.reflect.Method.invoke(Method.java:568) at org.openqa.selenium.support.pagefactory.internal.LocatingElementHandler.invoke(LocatingElementHandler.java:51) at jdk.proxy2/jdk.proxy2.\$Proxy30.click(Unknown Source) at com.tutorialsninja.demo.utility.Utility.clickOnElement(Utility.java:49) at com.tutorialsninja.demo.pages.CheckOutPage.clickOnAgreeToTermsAndConditions(CheckOutPage.java:167) at com.tutorialsninja.demo.steps.LaptopsAndNotebooksSteps.iClickOnTermsAndConditionsCheckbox(LaptopsAndNotebooksSteps.java:165) at ?.I click on terms and conditions checkbox(file:///C:/Users/jalpa/IdeaProjects/tutorialsninja-sw-6/src/test/resources/features/laptopsandnotebooks.feature:48) * Not displayable characters are replaced by '?'. </pre>		
33	And I click on continue in comment section	SKIPPED	0.000 s
34	Then I should check for the payment warning method	SKIPPED	0.000 s
	AFTER - com.tutorialsninja.demo.steps.Hooks.tearDown(io.cucumber.java.Scenario)	PASSED	0.623 s
	User should see the products as price high to low		
			

My Account Test

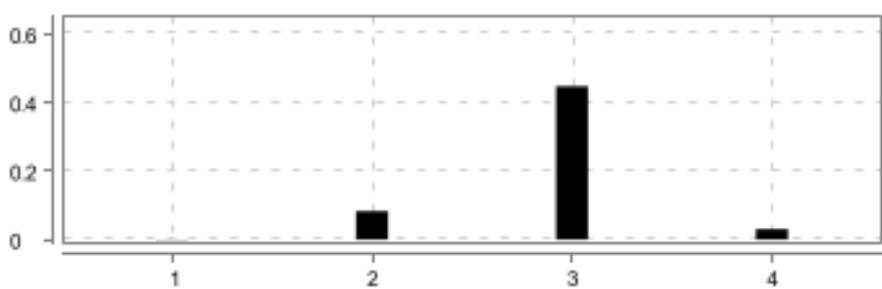

FAILED	DURATION - 2 m 40.387 s	Scenarios		Steps	
/ 7:32:53.657 pm // 7:35:34.044 pm /		Total - 4		Total - 37	
		Pass - 3		Pass - 31	
		Fail - 1		Fail - 1	
		Skip - 0		Skip - 5	

Verify User Should Navigate To Register Page Successfully

PASSED	DURATION - 28.971 s		Steps Total - 4 Pass - 4 Fail - 0 Skip - 0	
/ 7:32:53.657 pm // 7:33:22.628 pm /				
My Account Test				
@smoke @regression @sanity				

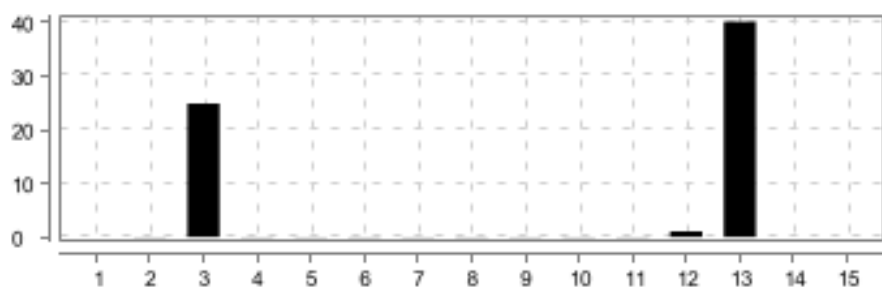
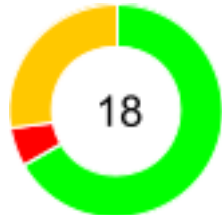
#	Step / Hook Details	Status	Duration
1	Given I am on homepage	PASSED	0.000 s
2	When I click on My Account tab	PASSED	0.102 s
3	And I call the method selectMyAccountOptions method and pass the parameter "Register"	PASSED	21.032 s
4	Then I should see text as register account "Register Account"	PASSED	0.028 s

Verify User Should Navigate To LoginPage Successfully

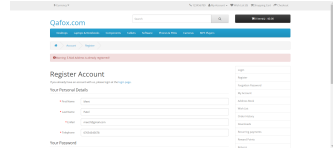
PASSED	DURATION - 19.314 s		Steps Total - 4 Pass - 4 Fail - 0 Skip - 0	
/ 7:33:22.635 pm // 7:33:41.949 pm /				
My Account Test				
@smoke @regression				

#	Step / Hook Details	Status	Duration
1	Given I am on homepage	PASSED	0.001 s
2	When I click on My Account tab	PASSED	0.083 s
3	And I call the method selectMyAccountOptions method and pass the parameter "Login"	PASSED	0.448 s
4	Then I should see text as returning customer "Returning Customer"	PASSED	0.031 s

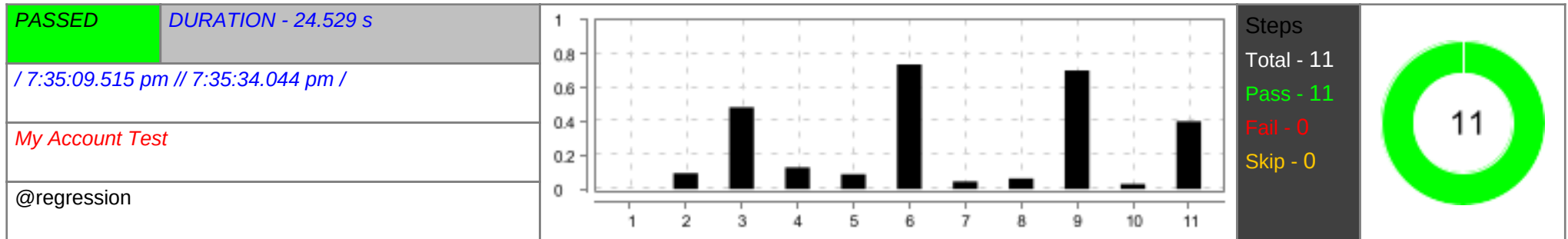
Verify That User Register Account Successfully

<div>FAILED</div> <div>DURATION - 1 m 27.549 s</div>			<div>Steps</div> <div>Total - 18</div> <div>Pass - 12</div> <div>Fail - 1</div> <div>Skip - 5</div>	
/ 7:33:41.956 pm // 7:35:09.505 pm /				
My Account Test				
@regression				

#	Step / Hook Details	Status	Duration
1	Given I am on homepage	PASSED	0.000 s
2	When I click on My Account tab	PASSED	0.083 s
3	And I call the method selectMyAccountOptions method and pass the parameter "Register"	PASSED	24.904 s
4	And I enter First Name "Meet" in register page	PASSED	0.082 s
5	And I enter Last Name "Patel" in register page	PASSED	0.083 s
6	And I enter Email "meet1@gmail.com" in register page	PASSED	0.085 s
7	And I enter Telephone "07654345678" in register page	PASSED	0.085 s
8	And I enter Password "Hellonum1" in register page	PASSED	0.083 s
9	And I enter Confirm Password "Hellonum1" in register page	PASSED	0.082 s
10	And I select Subscribe Yes radio button in register page	PASSED	0.075 s
11	And I click on Privacy Policy check box in register page	PASSED	0.069 s
12	And I click on Continue button for registration in register page	PASSED	1.055 s
13	And I should see the message "Your Account Has Been Created!"	FAILED	40.116 s
	org.openqa.selenium.NoSuchElementException: no such element: Unable to locate element: {"method":"xpath","selector":"//h1[normalize-space()='Your Account Has Been Created!']"} (Session info: chrome=120.0.6099.110) For documentation on this error, please visit: https://www.selenium.dev/documentation/webdriver/troubleshooting/errors#no-such-element-exception Build info: version: '4.15.0', revision: '1d14b5521b' System info: os.name: 'Windows 11', os.arch: 'amd64', os.version: '10.0', java.version: '17.0.8' Driver info: org.openqa.selenium.chrome.ChromeDriver Command: [c2a7a8de76a10d79f40da82c4191b23b, findElement {using=xpath, value=//h1[normalize-space()='Your Account Has Been Created!']}] Capabilities {acceptInsecureCerts: false, browserName: chrome, browserVersion: 120.0.6099.110, chrome: {chromedriverVersion: 120.0.6099.109 (3419140ab66..., userDataDir: C:\Users\jalpa\AppData\Loca...}, fedcm:accounts: true, goog:chromeOptions: {debuggerAddress: localhost:57451}, networkConnectionEnabled: false, pageLoadStrategy: normal, platformName: windows, proxy: Proxy(), se:cdp: ws://localhost:57451/devtoo..., se:cdpVersion: 120.0.6099.110, setWindowRect: true, strictFileInteractability: false, timeouts: {implicit: 0, pageLoad: 300000, script: 30000}, unhandledPromptBehavior: dismiss and notify, webauthn:extension:credBlob: true, webauthn:extension:largeBlob: true, webauthn:extension:minPinLength: true, webauthn:extension:prf: true, webauthn:virtualAuthenticators: true} Session ID: c2a7a8de76a10d79f40da82c4191b23b at java.base/jdk.internal.reflect.NativeConstructorAccessorImpl.newInstance0(Native Method) at java.base/jdk.internal.reflect.NativeConstructorAccessorImpl.newInstance(NativeConstructorAccessorImpl.java:77) at java.base/jdk.internal.reflect.DelegatingConstructorAccessorImpl.newInstance(DelegatingConstructorAccessorImpl.java:45)		

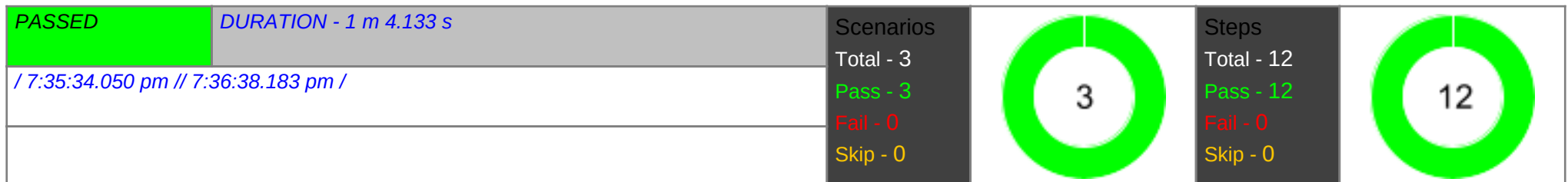
#	Step / Hook Details	Status	Duration
	<pre> at java.base/java.lang.reflect.Constructor.newInstanceWithCaller(Constructor.java:499) at java.base/java.lang.reflect.Constructor.newInstance(Constructor.java:480) at org.openqa.selenium.remote.codec.w3c.W3CHttpResponseCodec.createException(W3CHttpResponseCodec.java:200) at org.openqa.selenium.remote.codec.w3c.W3CHttpResponseCodec.decode(W3CHttpResponseCodec.java:133) at org.openqa.selenium.remote.codec.w3c.W3CHttpResponseCodec.decode(W3CHttpResponseCodec.java:52) at org.openqa.selenium.remote.HttpCommandExecutor.execute(HttpCommandExecutor.java:191) at org.openqa.selenium.remote.service.DriverCommandExecutor.invokeExecute(DriverCommandExecutor.java:200) at org.openqa.selenium.remote.service.DriverCommandExecutor.execute(DriverCommandExecutor.java:175) at org.openqa.selenium.remote.RemoteWebDriver.execute(RemoteWebDriver.java:607) at org.openqa.selenium.remote.ElementLocation\$ElementFinder\$2.findElement(ElementLocation.java:165) at org.openqa.selenium.remote.ElementLocation.findElement(ElementLocation.java:59) at org.openqa.selenium.remote.RemoteWebDriver.findElement(RemoteWebDriver.java:364) at org.openqa.selenium.remote.RemoteWebDriver.findElement(RemoteWebDriver.java:358) at org.openqa.selenium.support.pagefactory.DefaultElementLocator.findElement(DefaultElementLocator.java:68) at org.openqa.selenium.support.pagefactory.internal.LocatingElementHandler.invoke(LocatingElementHandler.java:38) at jdk.proxy2/jdk.proxy2.\$Proxy30.getText(Unknown Source) at com.tutorialsninja.demo.utility.Utility.getTextFromElement(Utility.java:60) at com.tutorialsninja.demo.pages.AccountCreationPage.getAccountCreationMessage(AccountCreationPage.java:25) at com.tutorialsninja.demo.steps.MyAccountsSteps.iShouldSeeTheMessage(MyAccountsSteps.java:77) at ?.I should see the message "Your Account Has Been Created!"(file:///C:/Users/jalpa/IdeaProjects/tutorialsninja-sw-6/src/test/resources/features/myaccountstest.feature:38) * Not displayable characters are replaced by '?'. </pre>		
14	And I click on Continue button	SKIPPED	0.001 s
15	And I click on My Account Link	SKIPPED	0.000 s
16	And I call the method selectMyAccountOptions method and pass the parameter "Logout"	SKIPPED	0.000 s
17	And I should see the text after logout "Account Logout"	SKIPPED	0.000 s
18	Then I click on Continue button	SKIPPED	0.000 s
	AFTER - com.tutorialsninja.demo.steps.Hooks.tearDown(io.cucumber.java.Scenario)	PASSED	0.423 s
	Verify That User Register Account Successfully		
			

Verify That User Should Login And Logout

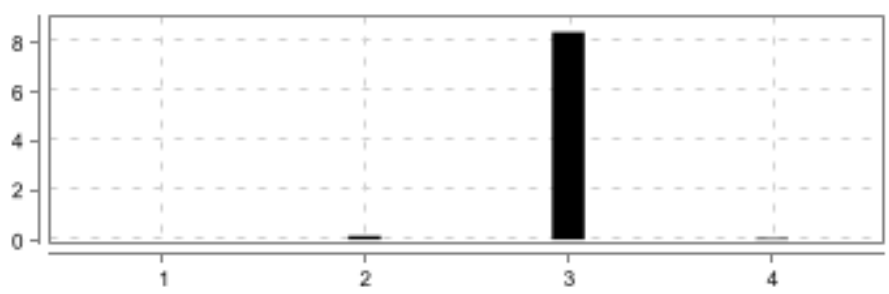



#	Step / Hook Details	Status	Duration
1	Given I am on homepage	PASSED	0.000 s
2	When I click on My Account tab	PASSED	0.093 s
3	And I call the method selectMyAccountOptions method and pass the parameter "Login"	PASSED	0.483 s
4	And I Enter Email address "meet1@gmail.com" in login page	PASSED	0.128 s
5	And I enter Password "Hellonum1"	PASSED	0.088 s
6	And I Click on Login button	PASSED	0.737 s
7	And I should see the my account text "My Account"	PASSED	0.044 s
8	And I click on My Account Link	PASSED	0.063 s
9	And I call the method selectMyAccountOptions method and pass the parameter "Logout"	PASSED	0.701 s
10	And I should see the text account logout "Account Logout" after logout	PASSED	0.030 s
11	Then I click on Continue button	PASSED	0.401 s

Top Menu Feature

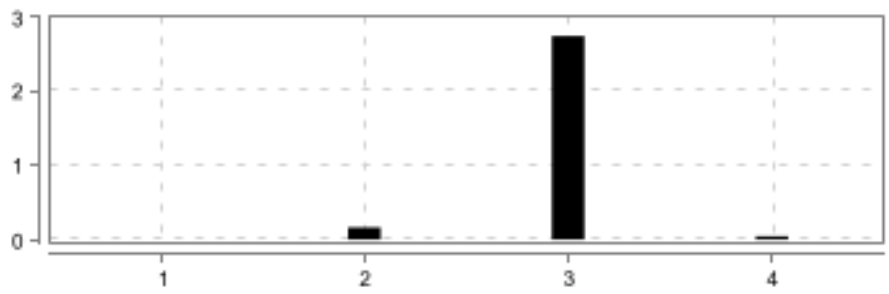



User should navigate to desktops page successfully

PASSED	DURATION - 35.969 s		Steps Total - 4 Pass - 4 Fail - 0 Skip - 0	
/ 7:35:34.050 pm // 7:36:10.019 pm /				
Top Menu Feature				
@smoke @regression @sanity				

#	Step / Hook Details	Status	Duration
1	Given I am on homepage	PASSED	0.000 s
2	When I mouse hover and click on topmenu options "Desktops"	PASSED	0.152 s
3	And I mouse hover and click on topmenu sub options "Show All Desktops"	PASSED	8.396 s
4	Then I should navigate to corresponding page successfully and verify the page heading "Desktops"	PASSED	0.050 s

User should navigate to desktops page successfully

PASSED	DURATION - 19.978 s		Steps Total - 4 Pass - 4 Fail - 0 Skip - 0	
/ 7:36:10.022 pm // 7:36:30.000 pm /				
Top Menu Feature				
@smoke @regression @sanity				

#	Step / Hook Details	Status	Duration
1	Given I am on homepage	PASSED	0.000 s
2	When I mouse hover and click on topmenu options "Laptops & Notebooks"	PASSED	0.165 s
3	And I mouse hover and click on topmenu sub options "Show All Laptops & Notebooks"	PASSED	2.744 s
4	Then I should navigate to corresponding page successfully and verify the page heading "Laptops & Notebooks"	PASSED	0.042 s

User should navigate to desktops page successfully

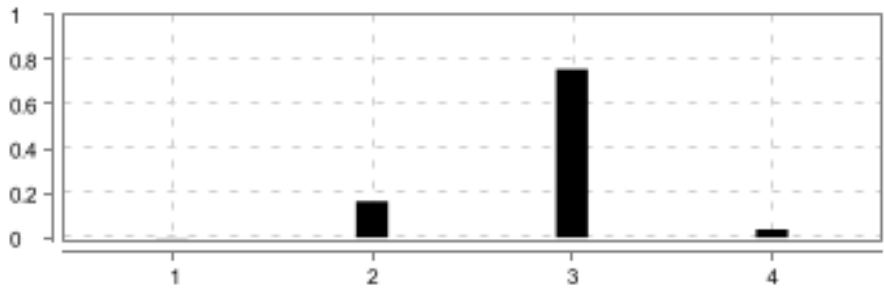
PASSED

DURATION - 8.172 s

/ 7:36:30.011 pm // 7:36:38.183 pm /

Top Menu Feature

@smoke @regression @sanity




Steps

Total - 4

Pass - 4

Fail - 0

Skip - 0



#	Step / Hook Details	Status	Duration
1	Given I am on homepage	PASSED	0.001 s
2	When I mouse hover and click on topmenu options "Components"	PASSED	0.163 s
3	And I mouse hover and click on topmenu sub options "Show All Components"	PASSED	0.757 s
4	Then I should navigate to corresponding page successfully and verify the page heading "Components"	PASSED	0.036 s