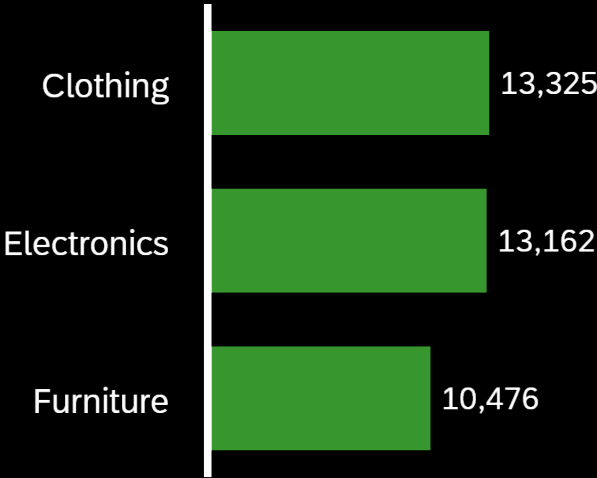


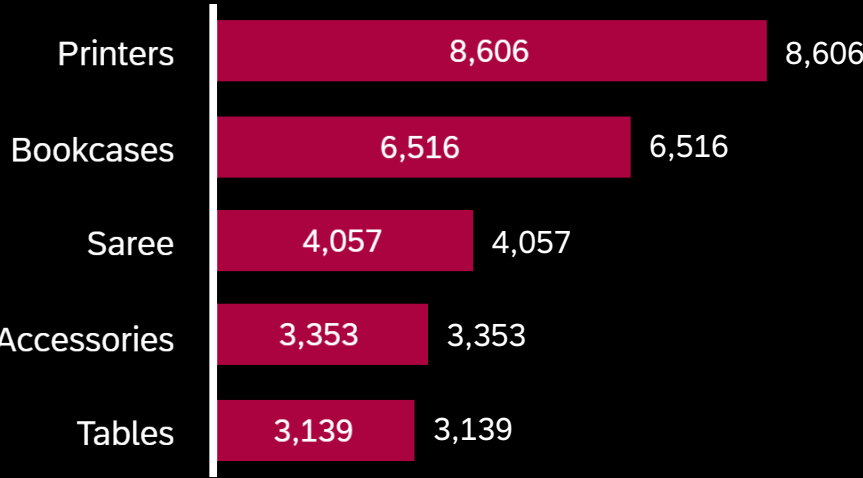
Superstore Sales Dashboard

Profit per Category for Actual

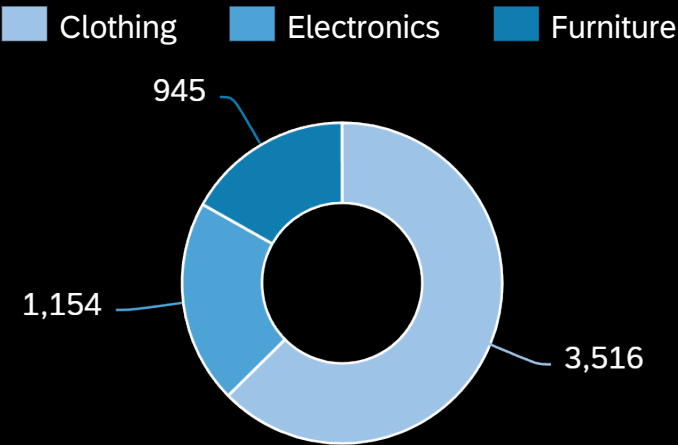


Profit per Sub-Category for Actual

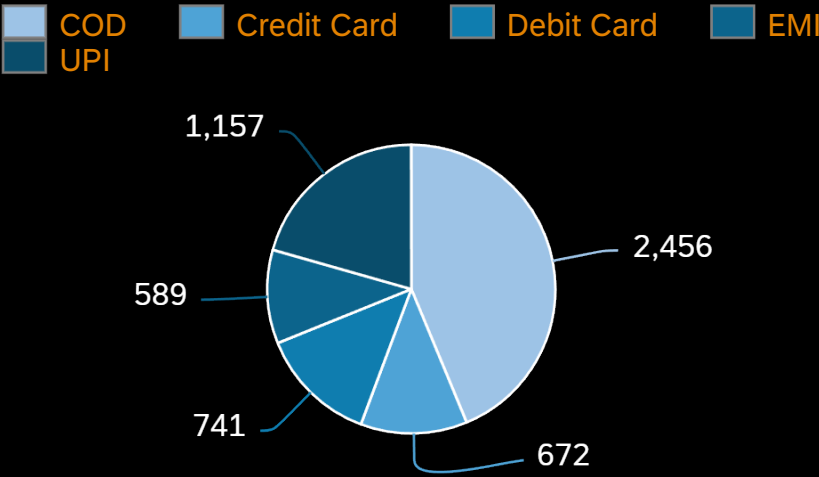
Top 5 - All Dimensions



Quantity per Category for Actual



Quantity per PaymentMode for Actual



TotalAmount

205,942
Amount

Quantity for Actual

5,615
Quantity

Profit for Actual

36,963
Profit

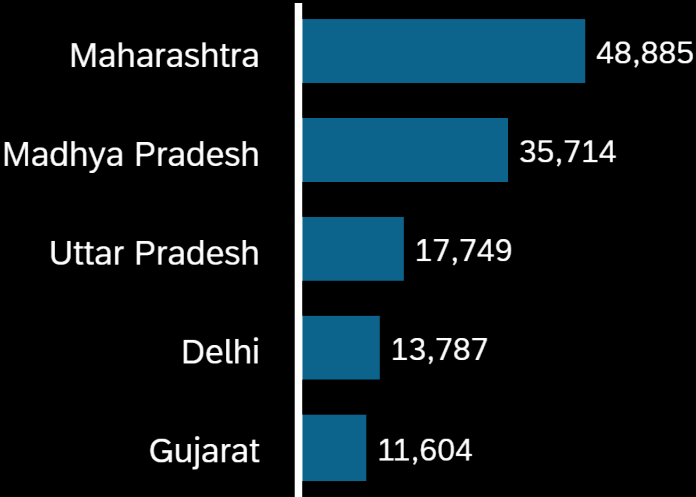
Superstore Sales dashboard

Average
Order Value

103.75
AOV

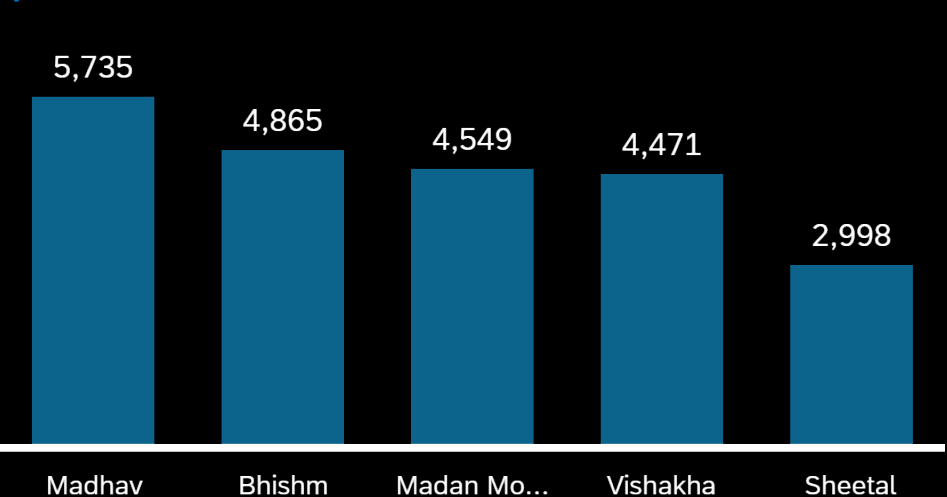
Amount by state

Top 5 - All Dimensions



Customer spent more money

Top 5 - All Dimensions



City



All



Ahmedabad



Amritsar



Bangalore



Bhopal



Chandigarh



Chennai

Appendix

Order_2

https://guided-experience-sac-ap11.cfapps.ap11.hana.ondemand.com/sap/fpa/ui/tenants/b265d/bo/story/E74F5D873ABB8936D4827A707B9357E0

Page 1

Profit per Category for Actual

Model	Dimension	Value
Orders1	Version	Actual

Profit per Sub-Category for Actual

Model	Dimension	Value
Orders1	Version	Actual
	Profit	Ranking: Top 5

Quantity per Category for Actual

Model	Dimension	Value
Orders1	Version	Actual

Quantity per PaymentMode for Actual

Model	Dimension	Value
Orders1	Version	Actual

TotalAmount

Model	Dimension	Value
Orders1	Version	Actual

Quantity for Actual

Model	Dimension	Value
Orders1	Version	Actual

Profit for Actual

Model	Dimension	Value
Orders1	Version	Actual

Page 2

Page Filter

Model	Dimension	Value
Orders1	City	Ahmedabad, Amritsar, Bangalore, Bhopal, Chandigarh, Chennai, Delhi, Gangtok, Goa, Hyderabad, Indore, Jaipur, Kashmir, Kohima, Kolkata, Lucknow, Mathura, Mumbai, Patna, Prayagraj, Pune, Simla, Surat, Thiruvananthapuram, Udaipur

Average Order Value

Model	Dimension	Value
Orders1	Version	Actual

Amount by state

Model	Dimension	Value
Orders1	Version	Actual
	Amount	Ranking: Top 5

Customer spent more money

Model	Dimension	Value
Orders1	Version	Actual
	Amount	Ranking: Top 5