

SUMMARY

Total Wait List Comparison

708K

Latest Month Waitlist

0

PY Latest Month Waitlist

Archive_Date

2/7/2018



3/16/2021



Case_Type

All



Specialty_Name

All

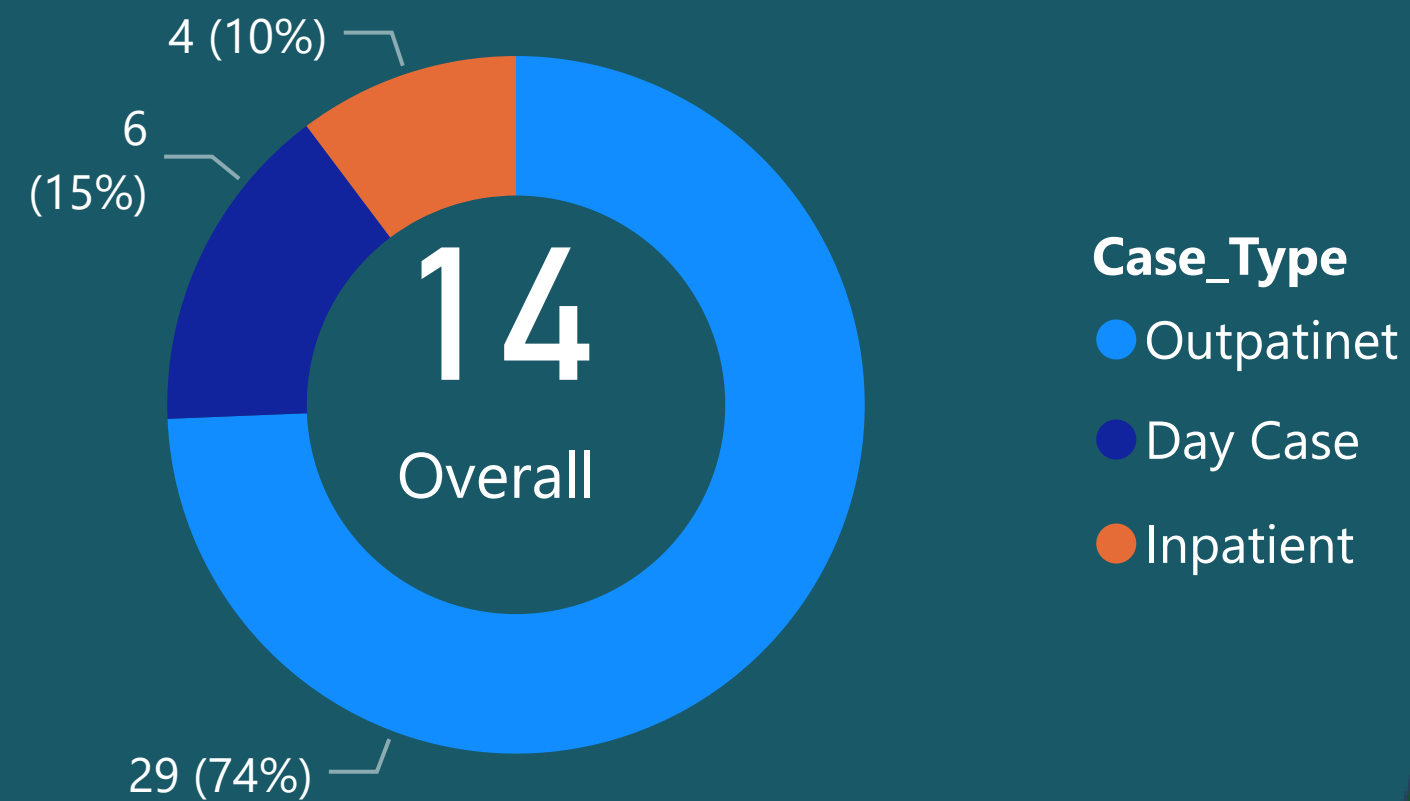


Key Indicators - Patient Wait List Median

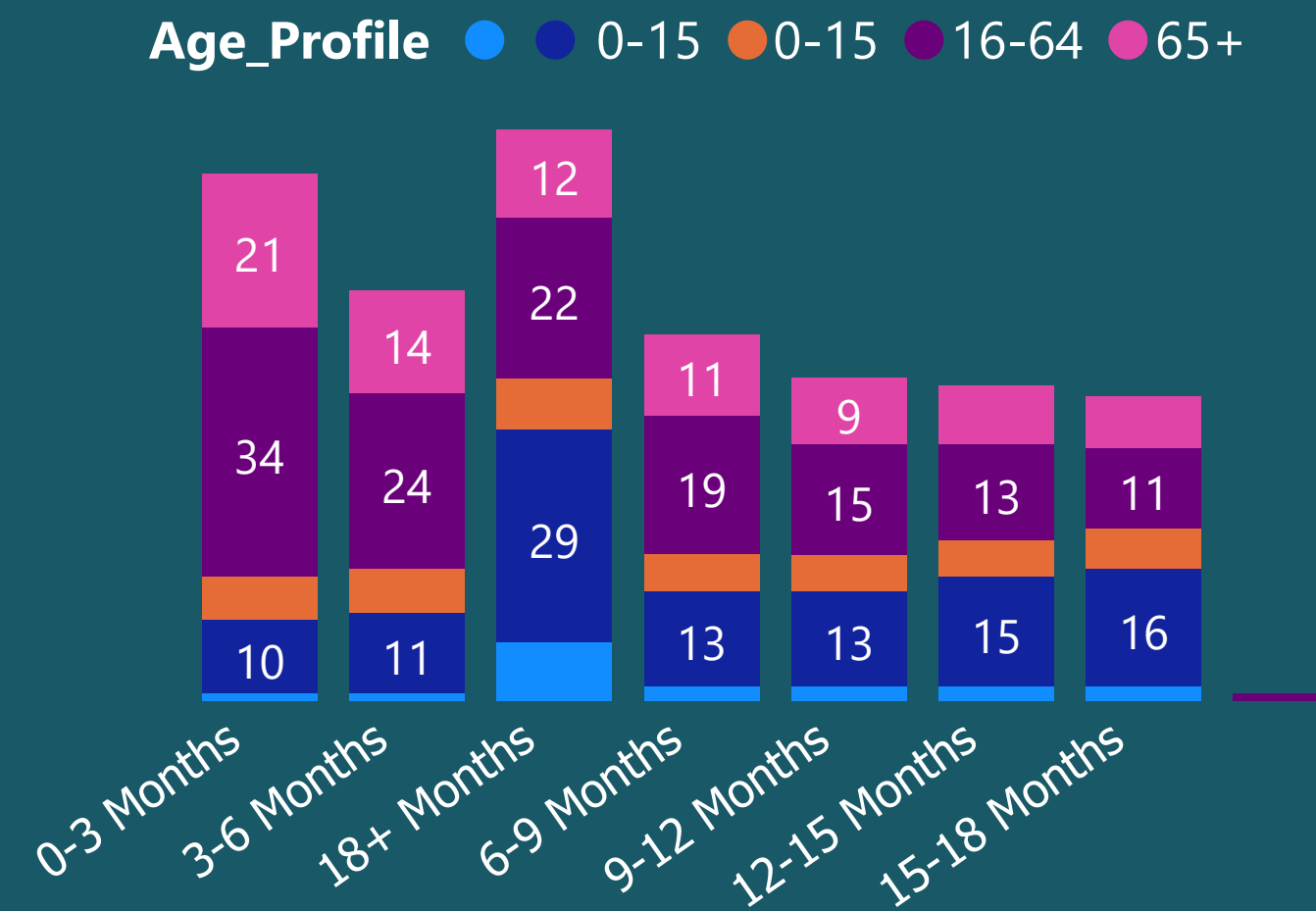
Average

Median

Case Type Split



Time Band Vs. Age Profile



Top 5 Speciality

Accident & Emergency

70

Avg/Median Waitlist

Cardiology

28

Avg/Median Waitlist

Clinical (Medical) Genetics

29

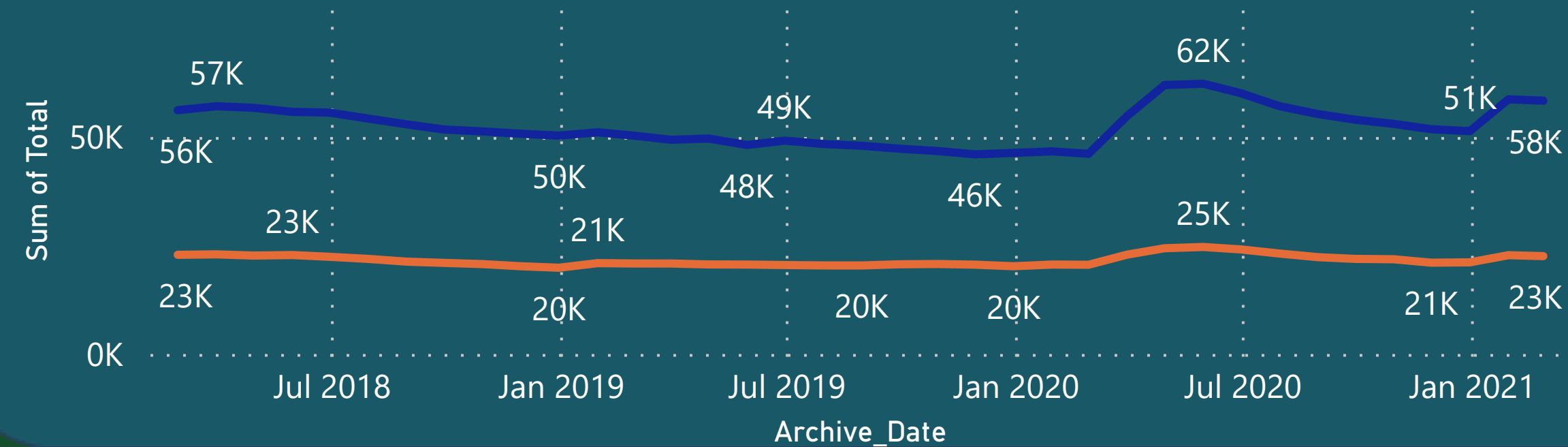
Avg/Median Waitlist

Dermatology

Monthly Trend Analysis - DayCase/Inpatient Vs, Outpatients

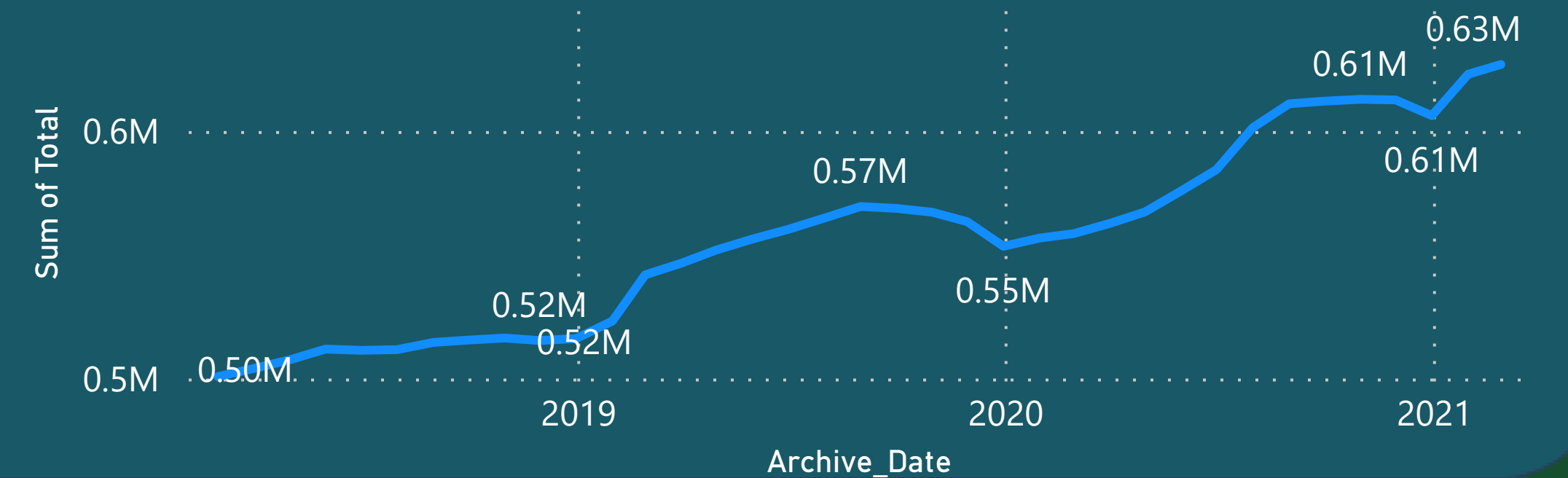
Case_Type

- Day Case
- Inpatient



Case_Type

- Outpatient



Detail



2/7/2018

3/16/2021

Case_Type

All

Specialty_Name

All

Age_Profile

All

Time_Bands

All

Archive_Date	Day Case	Inpatient	Outpatinet	Total
<div><div></div>Wednesday, February 28, 2018</div>	56180	22859	500800	579839
<div><div></div>Anaesthetics</div>	242		1859	2101
<div><div></div>Breast Surgery</div>	44	14	3048	3106
<div><div></div>Cardiology</div>	3305	752	19426	23483
<div><div></div>Cardio-Thoracic Surgery</div>	1	310	203	514
<div><div></div>Chemical Pathology</div>			67	67
<div><div></div>Child/Adolescent Psychiatry</div>			99	99
<div><div></div>Clinical (Medical) Genetics</div>			2050	2050
<div><div></div>Clinical Immunology</div>	221		1428	1649
<div><div></div>Clinical Neurophysiology</div>			979	979
<div><div></div>Clinical Pharmacology</div>			39	39
<div><div></div>Dental Surgery</div>	266	19	209	494
<div><div></div>Dermatology</div>	578	9	39828	40415
<div><div></div>Developmental Paediatrics</div>			491	491
<div><div></div>Diabetes Mellitus</div>			1276	1276
<div><div></div>Endocrinology</div>	18	22	9702	9742
<div><div></div>Gastro-Enterology</div>	530	21	10418	10969
<div><div></div>Gastro-Intestinal Surgery</div>	329	135	120	584
<div><div></div>General Medicine</div>	280	38	20308	20626
Total	1944984	800069	20604501	23349554