

Credit Card Transaction Report

Silver Blue Gold Platinum

Q2 Q3 Q1 Q4

MED LOW HIGH

F M

Transaction count

656K

Revenue

55M

Total Intrests

8M

Total transanction

45M

Week_Start_Date

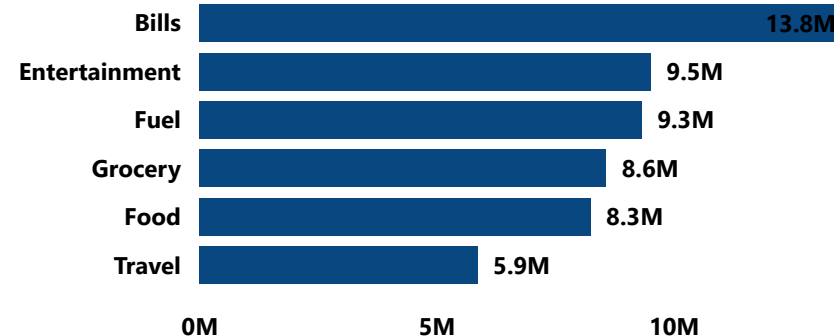
All

Revenue by use chips

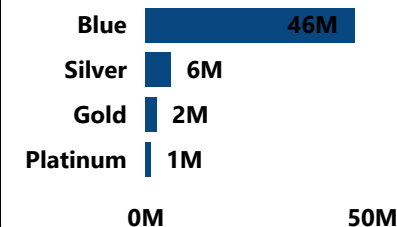
Swipe 35M
Chip 17M
Online 3M

Card_Category	Sum of Revenue	Sum of Total_Trans_Amt	Sum of Interest_Earned
Blue	46139398	36957875	6495888
Silver	5586332	4586746	812081
Gold	2454072	2024078	373784
Platinum	1135608	953314	161629
Total	55315410	44522013	7843382

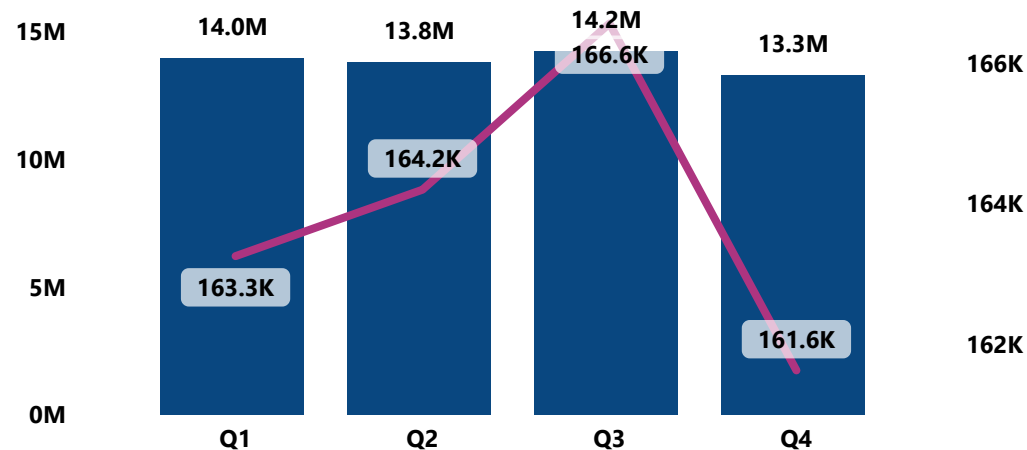
Revenue by Exp Type



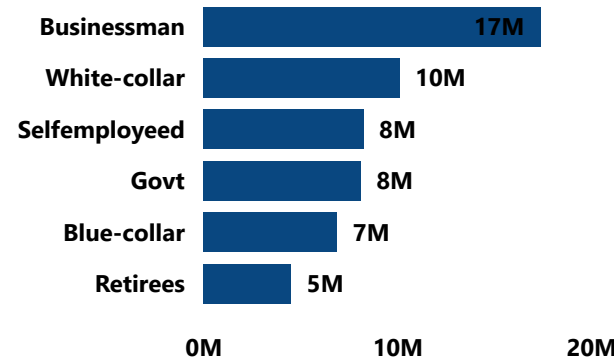
Revenue by card



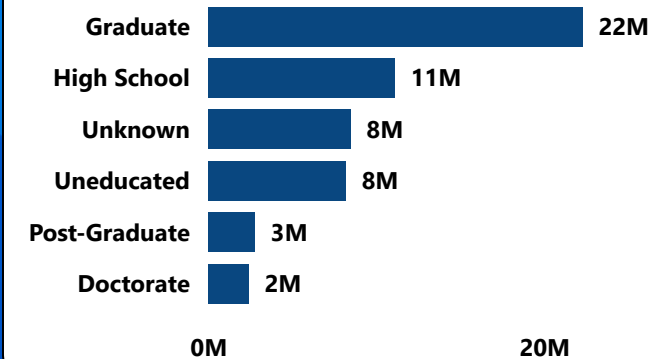
QTR Revenue and Sum of Total_Trans_Vol by Qtr



Revenue by job



Revenue by Education



Credit Card Customer Report

Swipe

Online

Chip

Q2

Q3

Q1

Q4

Silver

Blue

Gold

Platinum

Total Income

576M

Total Revenue

55M

Total Intrests

8M

Total transanction

45M

CSS

3.19

Week_Start_Date

All

M

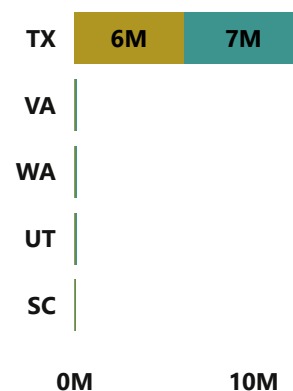
30M

F

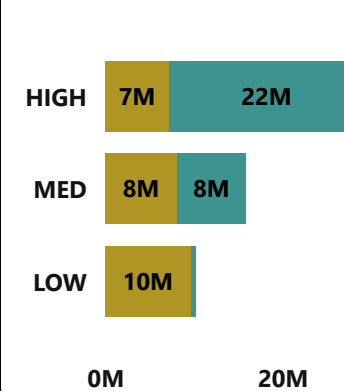
25M

Customer_Job	Sum of Revenue	Sum of Income	Sum of Interest_Earned
Retirees	4535184	48675030	630359
Blue-collar	6904279	72262158	952801
Selfemployeed	8261758	75313288	1119742
Govt	8111701	88773989	1160016
White-collar	10114656	103930055	1441074
Businessman	17387832	186959919	2539390
Total	55315410	575914439	7843382

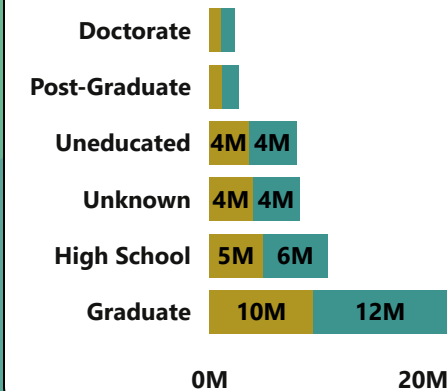
Revenue by State



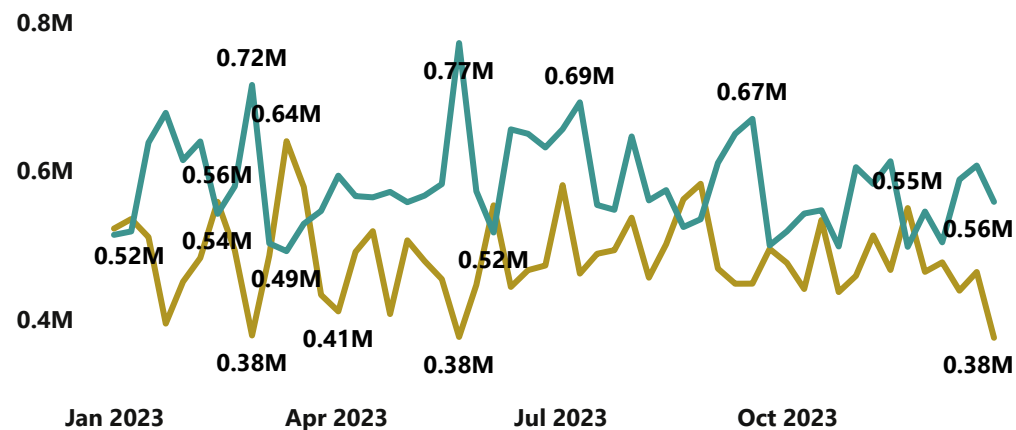
Revenue by Incomegroup



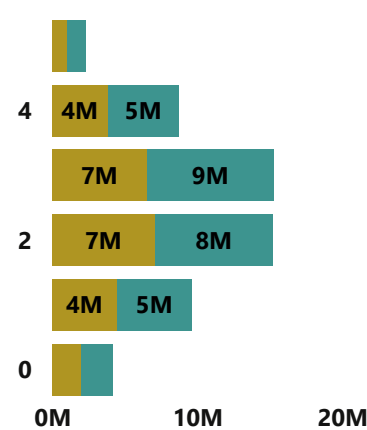
Revenue by Education



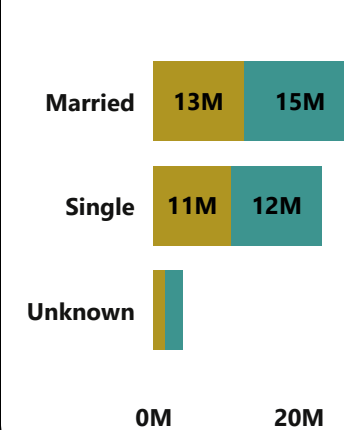
Revenue by Week



Revenue by Dependent



Revenue by Marital sts



Revenue by Agegroup

