

# Credit Card Transaction Report

Revenue  
55M

Total Interest  
7.8M

Amount  
44.5M

Count  
655.7K

Week\_Start\_Date

All

Q4

Q3

Q2

Q1

F

M

Silver

Blue

Gold

Platin...

Med

Low

High

Card_Category	Sum of Revenue	Sum of Total_Trans_Amt	Sum of Interest_Earned
---------------	----------------	------------------------	------------------------

Blue	46139398	36957875	6495888
------	----------	----------	---------

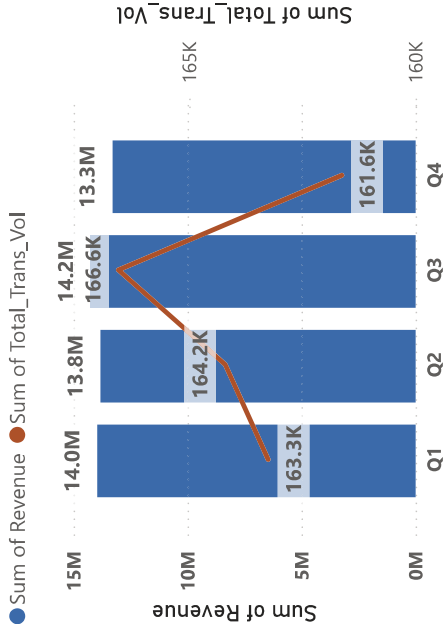
Gold	2454072	2024078	373784
------	---------	---------	--------

Platinum	1135608	953314	161629
----------	---------	--------	--------

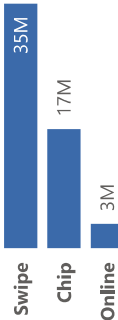
Silver	5586332	4586746	812081
--------	---------	---------	--------

Total	55315410	44522013	7843382
-------	----------	----------	---------

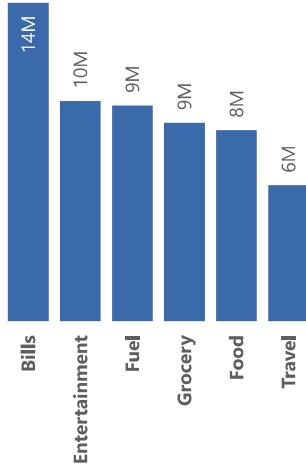
QTR Revenue and Total Trans count



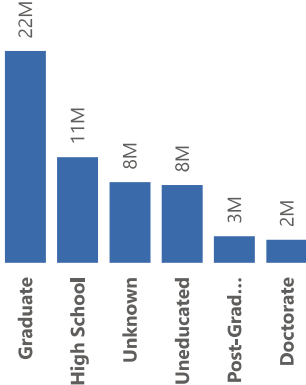
Revenue by Expenditure Type



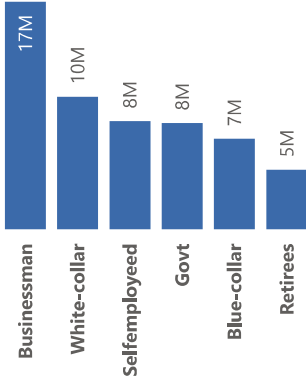
Revenue by Expenditure Type



Revenue by Education Level



Revenue by Job Type



Revenue by Card Category

