



Introduction	2
First Steps	3
Button	4
Joystick	4
Touchpad	5
Dpad <small>[only Pro]</small>	5
Steering Wheel <small>[only Pro]</small>	5
Axes, Events <small>[only Pro]</small> , Tilt <small>[only Pro]</small>	6
API	7
Contacts	9

Introduction

Designed for all Unity users, who ever wanted to create a mobile games. Allows you to quickly and easily develop actions based on a touchscreen, button, joystick(static & dynamic), touchpad, dpad, steering wheel.

Included features are:

- ✓ All asset files, for free or commercial use (re-selling prohibited).
- ✓ Designed for Unity UI.
- ✓ Button, Joystick, Touchpad, *DPad, *Steering Wheel, *Tilt included.
- ✓ Easy and flexible API.
- ✓ Fast prefab creation.
- ✓ Smart visual tuning.
- ✓ Quickly and easily setup for your game.
- ✓ Unity UI native anchoring system.
- ✓ Smart «only outdated» update system.
- ✓ Multitouch for all mobile devices.
- ✓ Intuitive and easy to modify the source code for any of your needs.

These features should cover the most requirements for a mobile games. However, please note that a this project can't suit all game cases. You likely want to modify it to fit your needs and implement your own unique game and user interface mechanics. In the following chapters, this manual explains all components involved in this kit, so you can see where you might want to start.

*** Only «Touch Controls Kit» Pro edition**

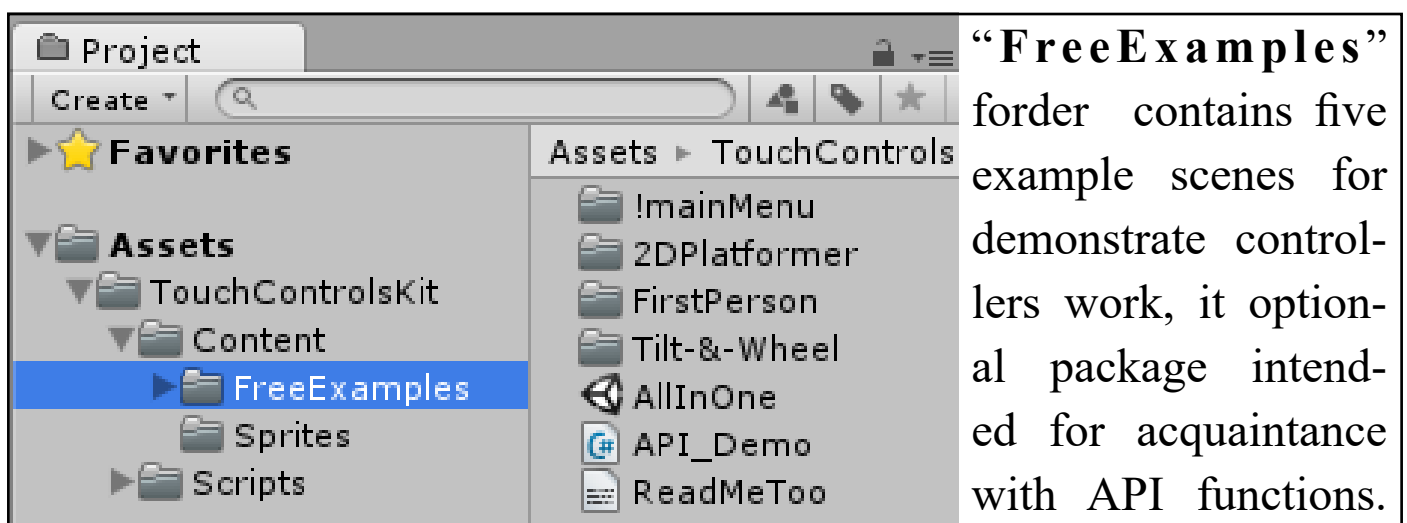
First Steps

WARNING: If you are new to Unity, please take a quick break and get dirty with its main functionalities first, because this documentation will assume you have some basic knowledge regarding the interface and its editor tools.



Import this unitypackage into an empty project.

Once the import has finished, you'll see all project files listed in the Project panel.

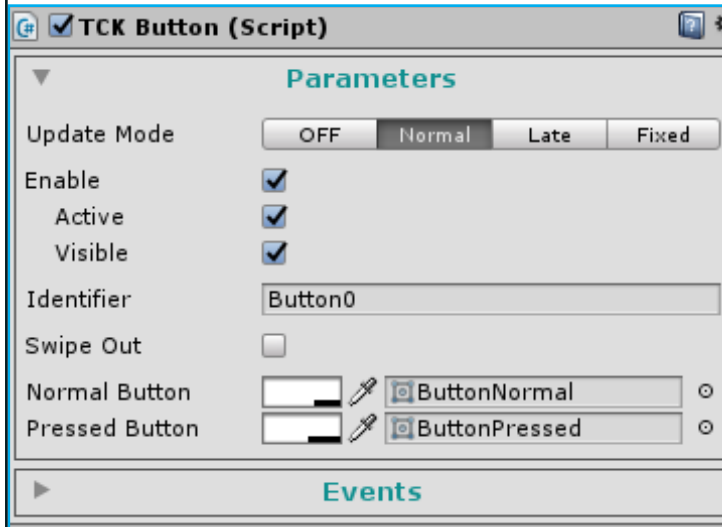


Use included context menu
for spawn controller prefab in scene.

GameObject->UI->TouchControlsKit

So, you probably have already seen how it works and you already want to understand the principles of operation, as well as set up all by your project. Well, let's start, the following pages are devoted to this.

Button



“**Update Mode**” - Used for select update method of delegates and events invoking.

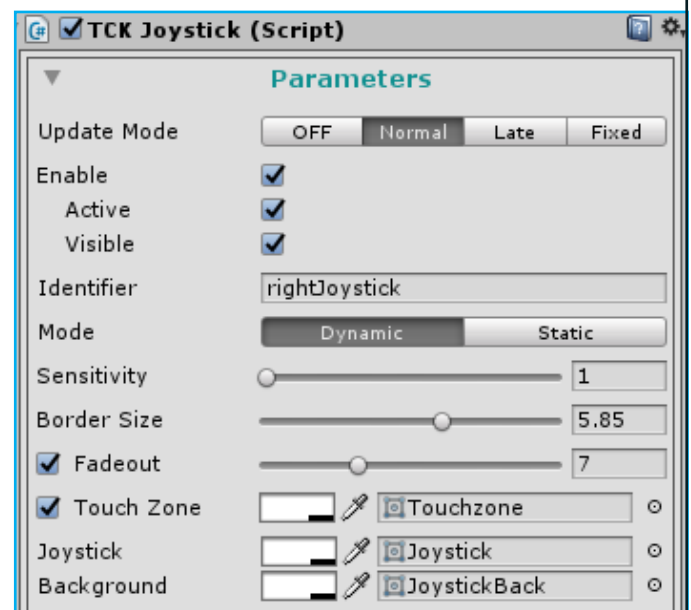
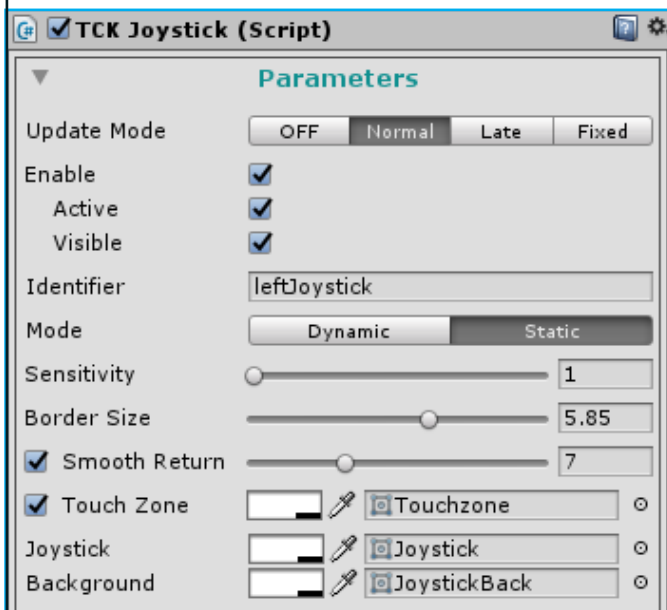
“**Enable**” - if false, the controller not working and not visible.

“**Visible**” - if false, the controller working, but don't visible.

“**Active**” - if false, the controller don't working, but visible.

“**Swipe Out**” - if true, the button is pressed, even when the finger goes beyond its borders.

Joystick



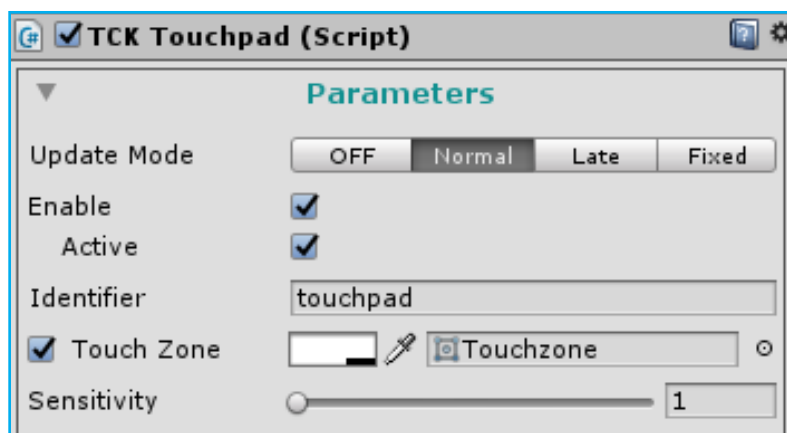
“**Border Size**” - used for sets threshold joystick distance of background position.

“**Smooth Return**” - allows the static joystick slowly return to start position.

“**Touch Zone**” (toggle, color, sprite) - Show/Hide controller touch zone.

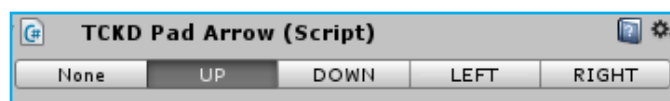
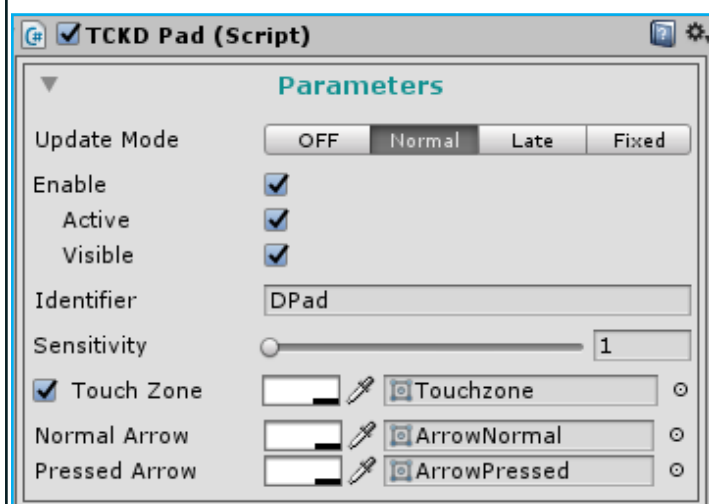
Touchpad

Touchpad is good to use where you need to emulate a mouse, for example at first person camera.



DPad

[only Pro]

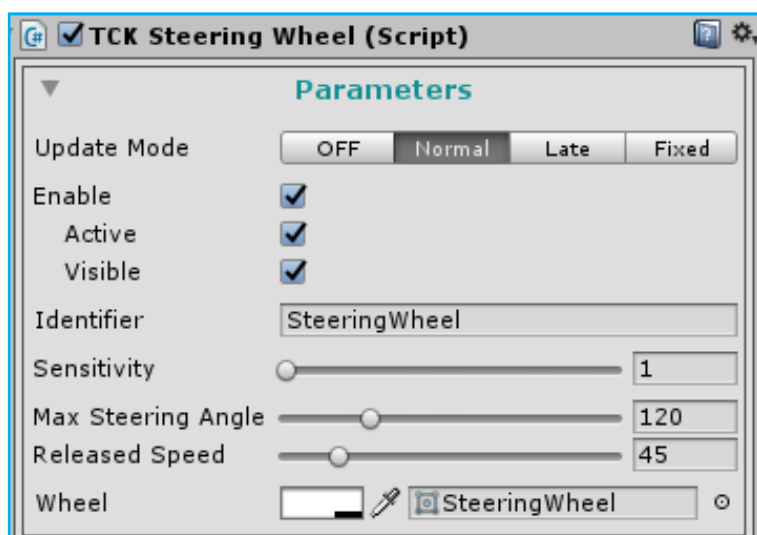


“Norm/Press Arrow Sprite`s” - sets sprites and colors for all arrows, for pressed and normal state.

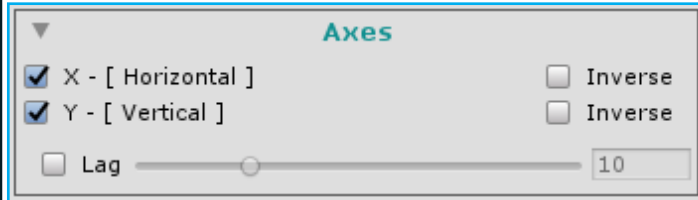
Steering Wheel

[only Pro]

A steering wheel (also called a driving wheel or a hand wheel) is a type of steering control in vehicles and vessels (ships and boats) at touch screen.



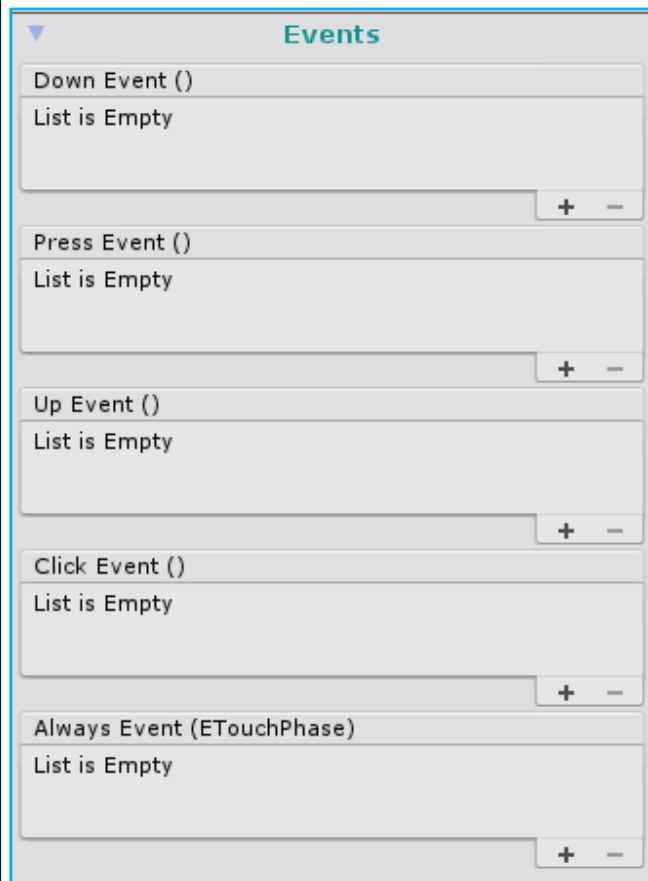
Axes



Axes are used for getting the current coordinates of the controller (does not using in button). Any axis can be enabled or disabled, and you can set the specific name for any axis, note the names of the two axes must be different.

Events

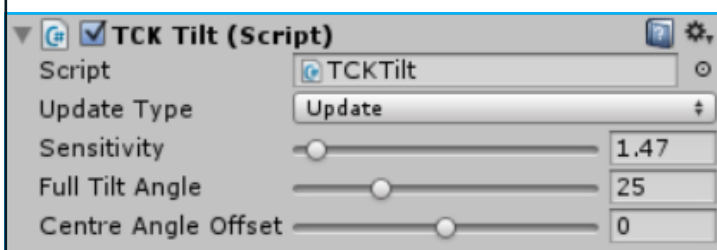
[only Pro]



Events allow broadcasting data(float axisX, float axisY) or call another event to one or more receivers. Based on UnityEngine.Events.UnityEvent.

[Read more here...](#)

Tilt [only Pro]



Tilt API:

TCKTilt.forwardAxis;
TCKTilt.sidewaysAxis;

API

namespace **TouchControlsKit**

Class **TCKInput**

Function	Description
<code>static bool isActive { get; }</code>	The local active state of all controllers. (Read Only)
<code>static void SetActive(bool value)</code>	Activates/Deactivates all controllers in scene.
<code>*static void BindAction(string buttonName, EActionEvent m_Event, ActionEventHandler m_Handler)</code>	Bind your void to button action, identified by buttonName. Called established event in actionPhase.
<code>*static void BindAction(string buttonName, ActionAlwaysHandler m_Handler)</code>	Bind your void to button update, identified by buttonName. Always called.
<code>*static void UnbindAction(string buttonName, EActionEvent m_Event, ActionEventHandler m_Handler)</code>	Unbind your void of button action, identified by buttonName & actionPhase.
<code>*static void UnbindAction(string buttonName, ActionAlwaysHandler m_Handler)</code>	Unbind your void of button update, identified by buttonName.
<code>*static void BindAxes(string controllerName, EActionEvent m_Event, AxesEventHandler m_Handler)</code>	Bind your void to controller axis action, identified by controllerName. Called established event in actionPhase.
<code>*static void BindAxes(string controllerName, AxesAlwaysHandler m_Handler)</code>	Bind your void to controller axis update, identified by controllerName. Always called.
<code>*static void UnbindAxes(string controllerName, EActionEvent m_Event, AxesEventHandler m_Handler)</code>	Unbind your void of controller axis action, identified by controllerName & actionPhase.
<code>*static void UnbindAxes(string controllerName, AxesAlwaysHandler m_Handler)</code>	Unbind your void of controller update, identified by controllerName.
<code>static bool GetControllerEnable(string controllerName)</code>	Returns the controller Enable value identified by controllerName.
<code>static void SetControllerEnable (string controllerName, bool value)</code>	Sets the controller Enable value identified by controllerName.
<code>static bool GetControllerActive(string controllerName)</code>	Returns the controller Active state value identified by controllerName.
<code>static void SetControllerActive (string controllerName, bool value)</code>	Sets the controller Active state value identified by controllerName.
<code>static bool GetControllerVisible(string controllerName)</code>	Returns the controller Visibility value identified by controllerName.
<code>static void SetControllerVisible (string controllerName, bool value)</code>	Sets the controller Visibility value identified by controllerName.
<code>static float GetAxis (string controllerName, EAxisType axisType)</code>	Returns the Axis value identified by controllerName & axisType.
<code>static bool GetAxisEnable (string controllerName, EAxisType axisType)</code>	Returns the axis Enable value identified by controllerName & axisType.
<code>static void SetAxisEnable (string controllerName, EAxisType axisType, bool value)</code>	Sets the axis Enable value identified by controllerName & axisType.
<code>static bool GetAxisInverse (string controllerName, EAxisType axisType)</code>	Returns the axis Inverse value identified by controllerName & axisType.
<code>static void SetAxisInverse (string controllerName, EAxisType axisType, bool value)</code>	Sets the axis Inverse value identified by controllerName & axisType.

<code>static float GetSensitivity(string controllerName)</code>	Returns the value of the controller Sensitivity identified by controllerName.
<code>static void SetSensitivity (string controllerName, string float value)</code>	Sets the Sensitivity value identified by controllerName.
<code>static void ShowingTouchZone (bool value)</code>	Showing/Hiding touch zone for all controllers in scene.
<code>static bool GetButtonDown (string buttonName)</code>	Returns true during the frame the user pressed down the touch button identified by buttonName.
<code>static bool GetAction(string buttonName, EActionEvent m_Event)</code>	Returns true during the frame the user action event the touch button identified by buttonName.
Obsolete <code>static bool GetButton(string buttonName)</code>	Returns whether the given touch button is held down identified by buttonName.
Obsolete <code>static bool GetButtonUp(string buttonName)</code>	Returns true during the frame the user releases the given touch button identified by buttonName.
Obsolete <code>static bool GetButtonClick(string buttonName)</code>	Returns true during the frame the user clicked the given touch button identified by buttonName.
<code>static UpdateType GetUpdateType(string controllerName)</code>	Returns the UpdateType enum value identified by controllerName.
<code>static void SetUpdateType (string controllerName, EUpdateType updateType)</code>	Sets the UpdateType enum value identified by controllerName.
<code>static ETouchPhase GetTouchPhase (string controllerName)</code>	Returns describes phase of a finger touch identified by controllerName.

```
*delegate void ActionEventHandler();
*delegate void ActionAlwaysHandler( ETouchPhase touchPhase );

*delegate void AxesEventHandler( float axisX, float axisY );
*delegate void AxesAlwaysHandler( float axisX, float axisY, ETouchPhase touchPhase );
```

`enum EAxisType { Horizontal, Vertical }` - Identification axis by type X or Y.

`enum EUpdateType { Update, LateUpdate, FixedUpdate, OFF }`
 - Select update method for delegates and events.

`enum ETouchPhase`

Began - A finger touched the controller.
Moved - A finger moved on the controller.
Stationary - A finger is touching the controller but hasn't moved.
Ended - A finger was lifted from the controller. This is the final phase of a touch.
NoTouch - A finger don't touch the controller.

`*enum EActionEvent`

Down - During the frame the user pressed down the touch controller.
Press - Whether the given touch controller is held down.
Up - During the frame the user releases the given touch controller.
Click - During the frame the user clicked the given touch controller.

Contacts

All the source code is made so that it is easy to understand,
feel free to take a look at the scripts
and to modify them to fit your needs.

If you have any questions, comments, suggestions or find errors
in this documentation, do not hesitate to contact me.

Support: <http://bit.ly/vk-SupportNew>
Forum: <http://forum.unity.com/threads/210040/>

More Assets: <http://u3d.as/5Fb>

**Thank you for choosing
Touch Controls Kit!**

**If you've bought this asset on the Unity Asset Store,
please write a short review
so other users can form an opinion!**

**Again, thanks for your support,
and good luck with your projects!**

Kindest regards, Victor Klepikov