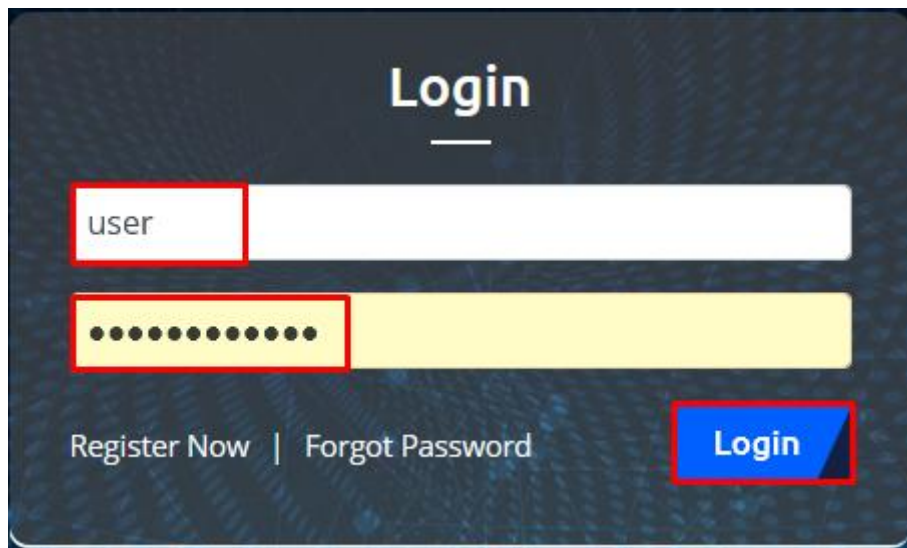


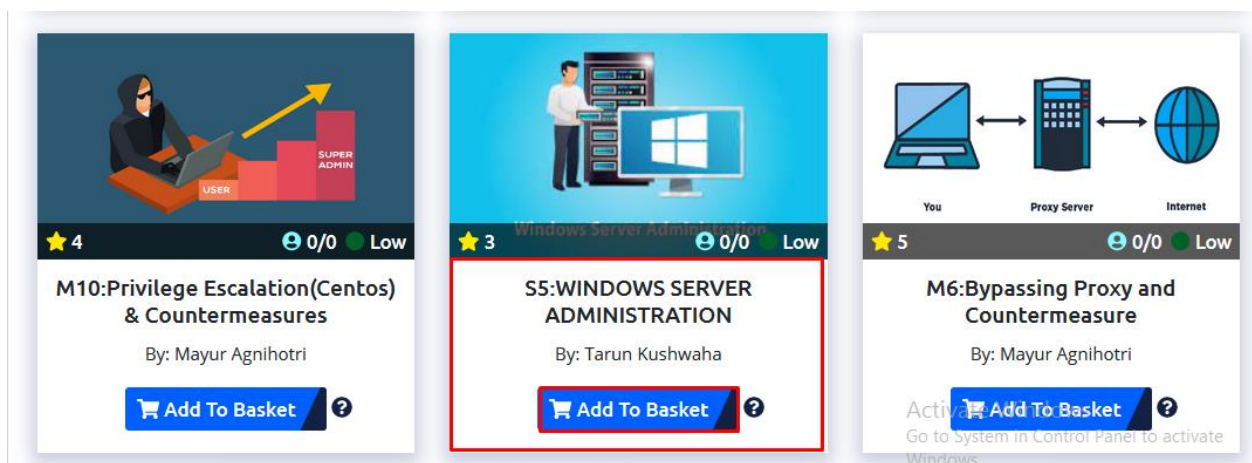
User Guide cyberrange.skyvirt.tech

1. Login with your registered account.

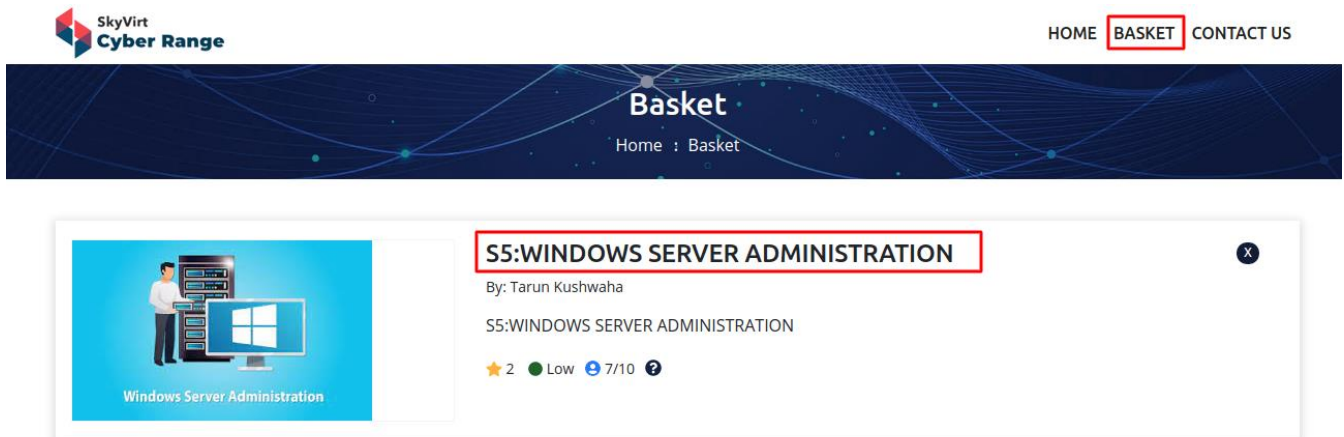


2. Subscribe a Exercise?

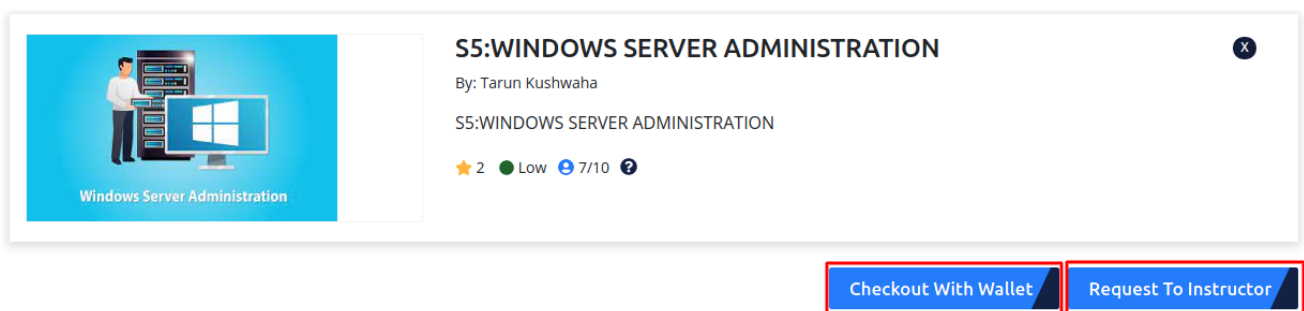
Step1:- Select the Exercise you want to Subscribe. And click on “Add To Basket”



Step2:- You will see the list of exercise added in the basket by clicking on basket tab on menu bar.

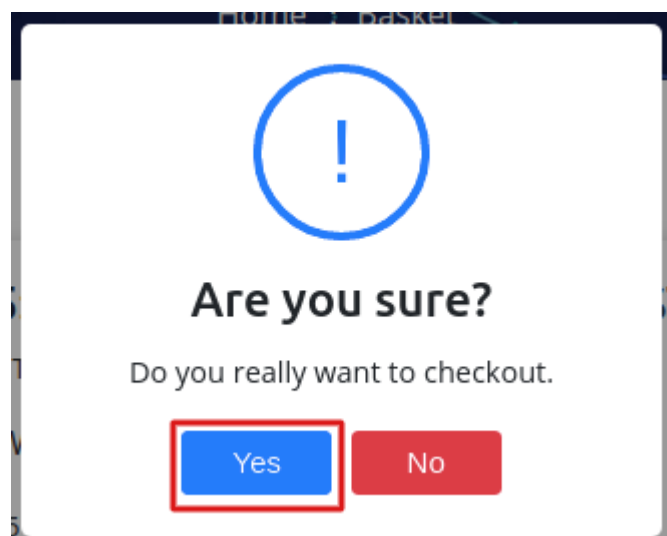


Step3:- You can now choose between “checkout with wallet” and “Request to Instructor” to get exercise allot

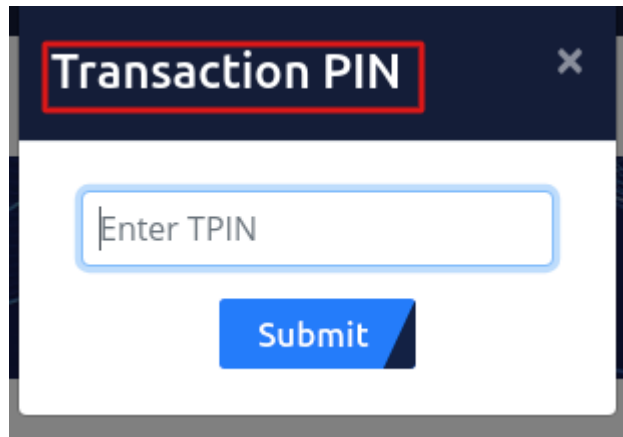


i. **Checkout with wallet:-**

- Click on “Checkout With Wallet” button and choose “Yes” in pop-up box to proceed.



- Now you will be ask for Transaction PIN

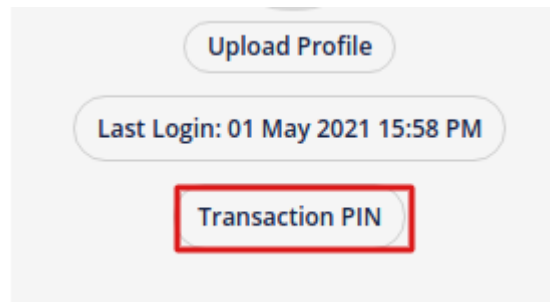
A modal window titled "Transaction PIN" with a close button (X) in the top right corner. Inside the modal, there is a text input field with the placeholder text "Enter TPIN" and a blue "Submit" button below it.

Transaction PIN

Enter TPIN

Submit

- To generate the TPIN Go to your profile, click on transaction PIN to view and generate PIN.

A user profile section with three buttons: "Upload Profile", "Last Login: 01 May 2021 15:58 PM", and "Transaction PIN". The "Transaction PIN" button is highlighted with a red border.

Upload Profile

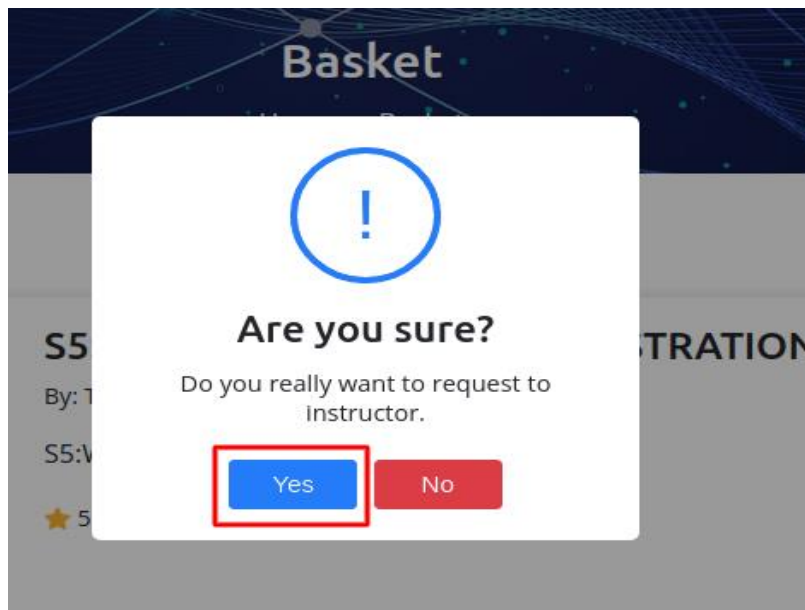
Last Login: 01 May 2021 15:58 PM

Transaction PIN

- Copy paste the Generated pin and click on submit button.

i. Request to Instructor:-

- Click on Request to Instructor button and choose “Yes” in pop-up box to proceed.



- To see the status of your request go to “My Exercises” tick the “Approval” check box
- If approved status changed to allotted and your launch button will activated.

info@skyvirt.tech +91-8770962145 Hi, User_Devesh My Account

SkyVirt Cyber Range

My Exercises
Home : My Exercises

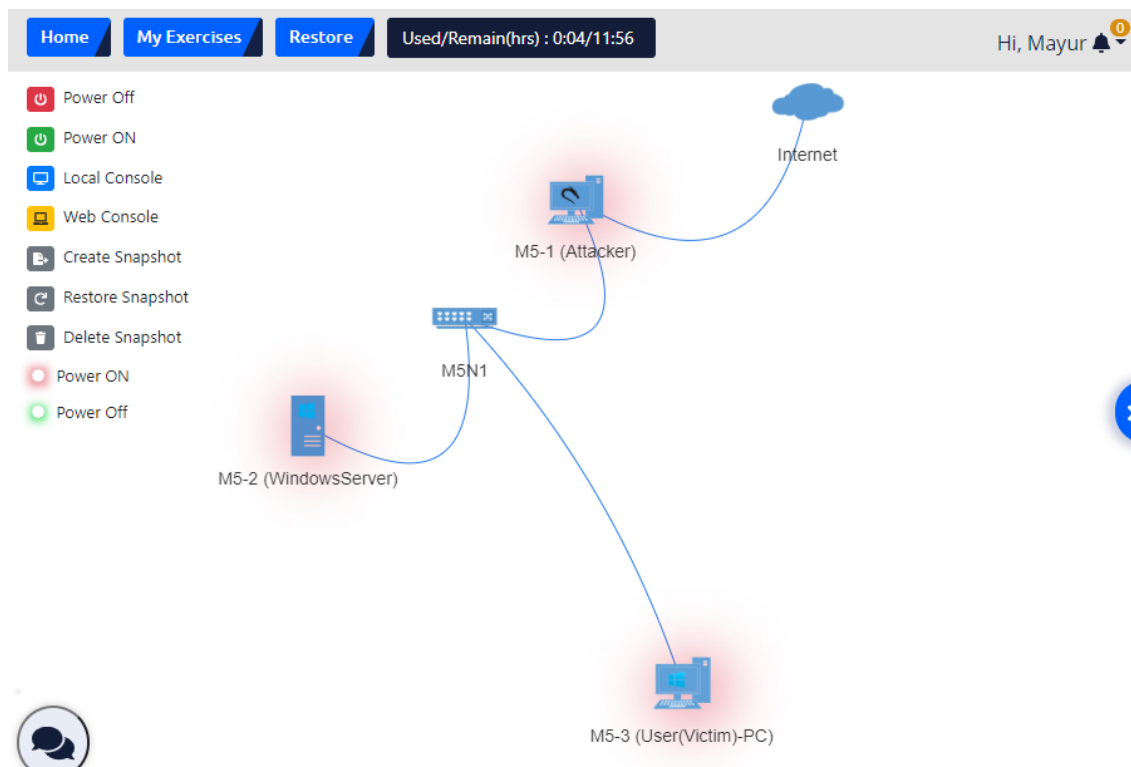
- Profile
- My Exercises**
- My Activity
- My Exercises Stats
- Log off

Grid View List View Archived Search: ☒ Allotted ☒ Running ☒ Pause ☐ Expired ☐ Rejected ☒ Approval

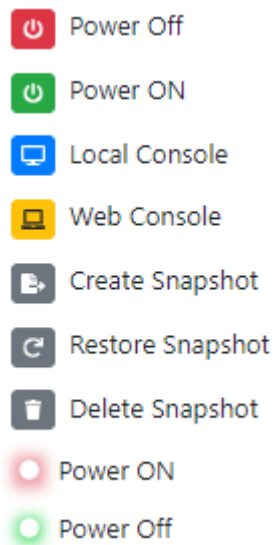
S.No.	Allotment ID	Exercise	Author	Allotment Date	Validity	Assessment	Status	Used/Remain (hrs)	Action
1	AAA71663EA	S5:WINDOWS SERVER ADMINISTRATION	Tarun Kushwaha	01-May-2021 16:03 PM	06-May-2021 16:03 PM		Approval	0:00 hrs 5:00 hrs	Launch

<div> <div>Grid View</div> <div>List View</div> <div>Archived</div> </div>			Search: <input checked="" type="checkbox"/> Allotted <input checked="" type="checkbox"/> Running <input checked="" type="checkbox"/> Pause <input type="checkbox"/> Expired <input type="checkbox"/> Rejected <input checked="" type="checkbox"/> Approval						
S.No.	Allotment ID	Exercise	Author	Allotment Date	Validity	Assessment	Status	Used/Remain (hrs)	Action
1	AAA71663EA	S5:WINDOWS SERVER ADMINISTRATION	Tarun Kushwaha	01-May-2021 16:03 PM	06-May-2021 16:03 PM		Allotted	<div>0 hrs</div> <div>5 hrs</div>	<div>Launch</div>

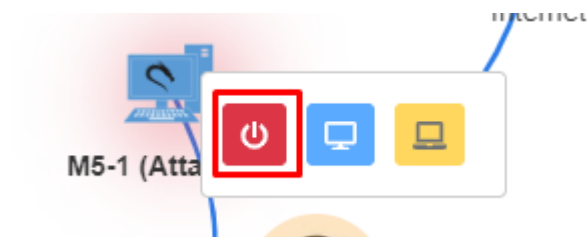
- After Launch exercise you see topology related to exercise and



- All necessary details given here related to lab(VMs)



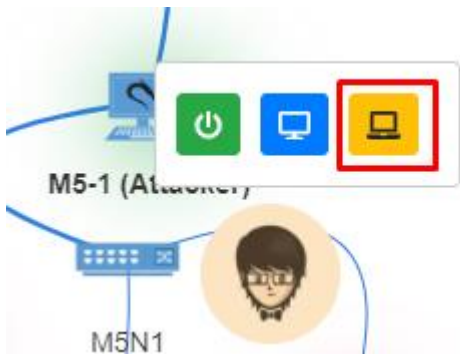
- For Power-on VMs need to click on button



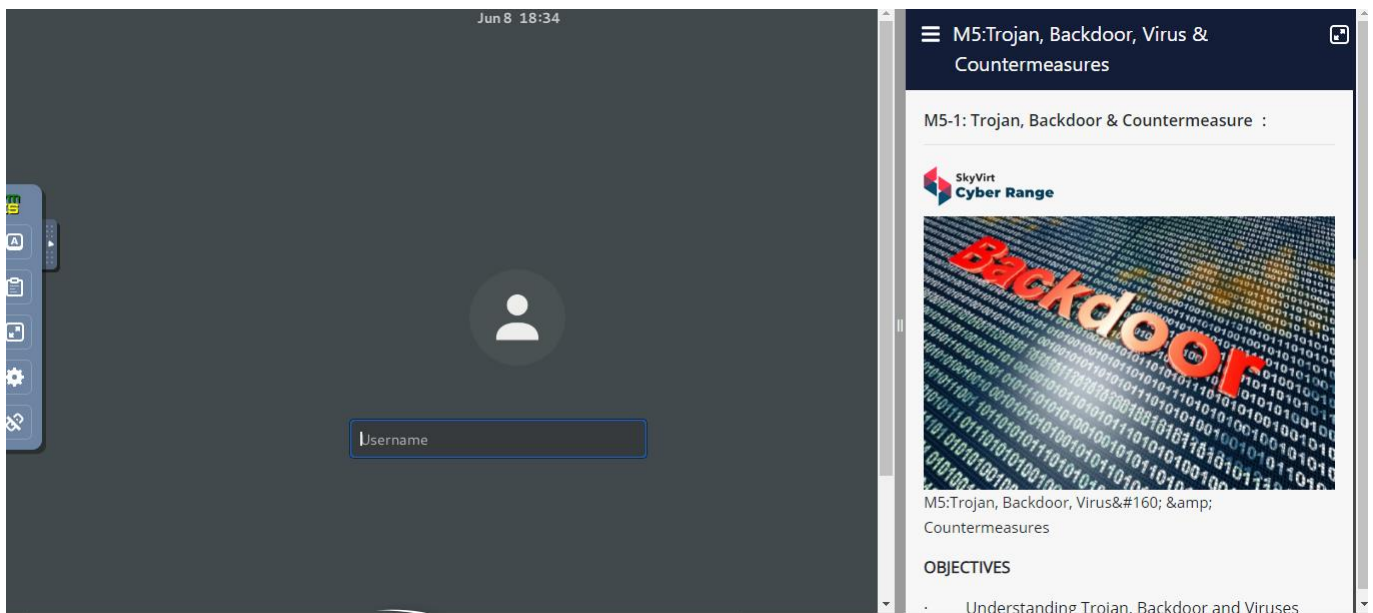
- After power-on background color of VMs will change



- For taking console need to click on this button



- After that new tab will open and user get console and along with manual



Assessment:-

- Click on Assessment button

S.No.	Allotment ID	Exercise	Author	Allotment Date	Validity	Assessment	Status	Used/Remain (hrs)	Action
5	AF4DC55D4C	M5: Trojan, Backdoor, Virus & Countermeasures	Devesh Singh	08-Jun-2021 12:42 PM	13-Jun-2021 12:42 PM	Assessment	Running	0:27 hrs 11:33 hrs	Launch Pause

- After go to the assessment portal click on start button



Welcome **Mayur**

Username: **Mayur**

☒ MY TEST

 MY REPORTS


 LOG OUT

☒ MY TEST

M5 - Trojan, Backdoor & Virus & Countermeasure

 Duration : 30 Min

 Marks : 10

 Expire Date : 13-Jun-2021

☒ Package Name : M5 -

Trojan, Backdoor & Virus &
Countermeasure

Start Test

Instruction for M5 - Trojan, Backdoor & Virus & Countermeasure ×

1. There are a total of **10** questions in this test.
2. Total **30** minutes are available to complete the test.
3. Continued internet access is compulsory for this test.
4. Choose the right option, given with questions.
5. There is no negative marking for the wrong answer.
6. Each question carries equal marks.

Click here to Continue Test 

- After continue test save answer till finish all question after that submit test and then your assessment finish.

MAYUR AGNIHOTRI
Username: Mayur

Total Marks : 10
M5 - Trojan, Backdoor & Virus & Countermeasure
Time Remaining : 00 hour : 29 min : 53 sec

01 02 03 04 05 06
07 08 09 10

Total Answered (0)
Checked but Skipped
Not Visited

Question 1 of 10

Question No. 1

In this lab manual using keylogger with metasploit when user migrate the process, what process id user migrate in manual

A. ☐ 600
B. ☐ 1776
C. ☐ 692
D. ☐ 4016
E. ☐ None

Skip
Save & Go to Next Question
Submit Test

- After finish assessment report will generate

M5 - Trojan, Backdoor & Virus & Countermeasure

Back
Solutions
Download Report

Total Question	10	Maximum Marks	10	Total Time	30(min)	Date	08-Jun-2021 01:20 pm
----------------	----	---------------	----	------------	---------	------	----------------------

Candidate Statics

5 Scored Marks	10 Maximum Marks	50% Percentage
Correct		5
Incorrect		5
Left Questions		0
Skipped Questions		0

Correct
Incorrect
Left Questions
Skipped Questions

- You can download report also by clicking Download Report

