

# LOGISTICS AND SUPPLY CHAIN ANALYSIS



Shipping\_Method

Product\_Brand

Country

AGE-GROUP

All

All

All

All



Overview

Deatils



TOTAL\_AMOUNT

74.99M



TOTAL\_PURCHASES

294K



TOTAL\_DELEVERED

127K

43.29%



TOTAL\_PENDING

48K

16.24%



TOTAL\_PROCESSING

56K

18.94%



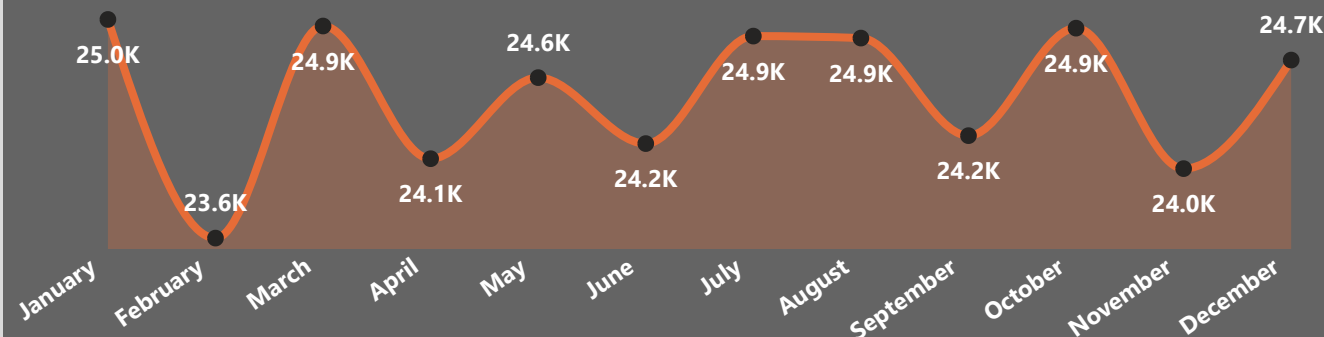
TOTAL\_SHIPPED

63K

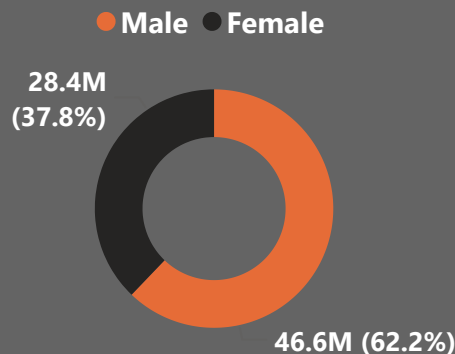
21.53%



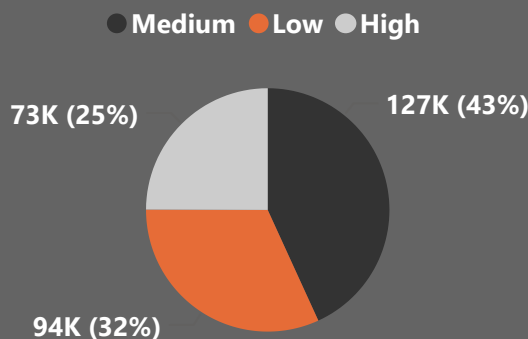
TOTAL\_ORDERS by Month



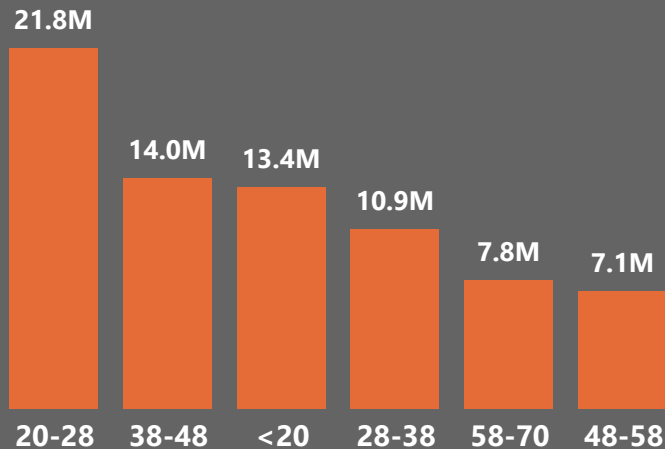
TOTAL\_AMOUNT by Gender



TOTAL\_ORDERS by Income




TOTAL\_AMOUNT by AGE-GROUP



Month Name	AMOUNT	DELEVERED	PENDING	PROCESSING	PURCHASES	SHIPPED
April	61,58,541.00	10396	3923	4545	24070	5206
August	63,67,674.59	10911	3993	4759	24860	5197
December	62,86,721.40	10750	3973	4666	24716	5327
February	60,19,744.57	10152	3911	4445	23550	5042
January	63,86,054.28	10670	3990	4818	24982	5504
July	63,30,482.43	10743	4018	4792	24873	5320
June	61,40,879.09	10558	3915	4567	24169	5129
March	63,75,555.34	10864	4090	4608	24939	5377
May	62,90,658.64	10613	4109	4558	24601	5321
November	61,44,342.64	10324	3892	4623	24005	5166
October	63,16,541.52	10745	4040	4748	24925	5392
September	61,75,168.16	10512	3889	4526	24221	5294

TOTAL\_ORDERS by Payment\_Method



LOGISTICS AND SUPPLY CHAIN ANALYSIS

DETAILS ANALYSIS

City

All

01-03-2023

29-02-2024

Day Name

All

Order\_Status

All

Year

All

TOTAL\_AMOUNT

74.99M

\$

TOTAL\_PURCHASES

294K

TOTAL\_DELEVERED

127K

43.29%

TOTAL\_PENDING

48K

16.24%

TOTAL\_PROCESSING

56K

18.94%

TOTAL\_SHIPPED

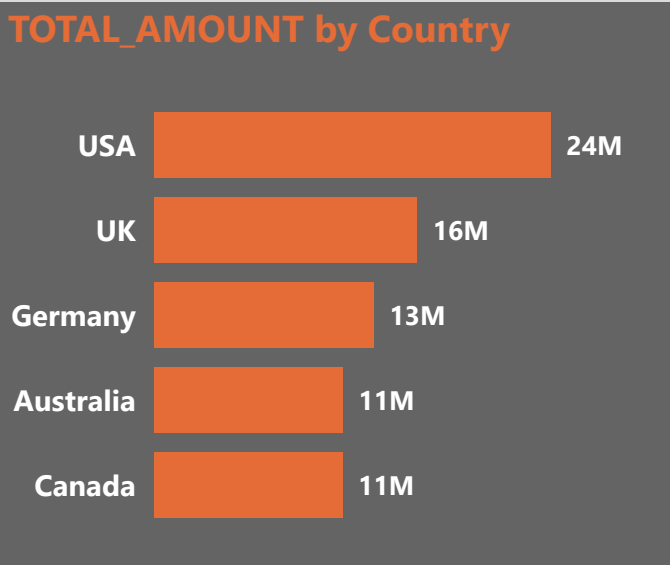
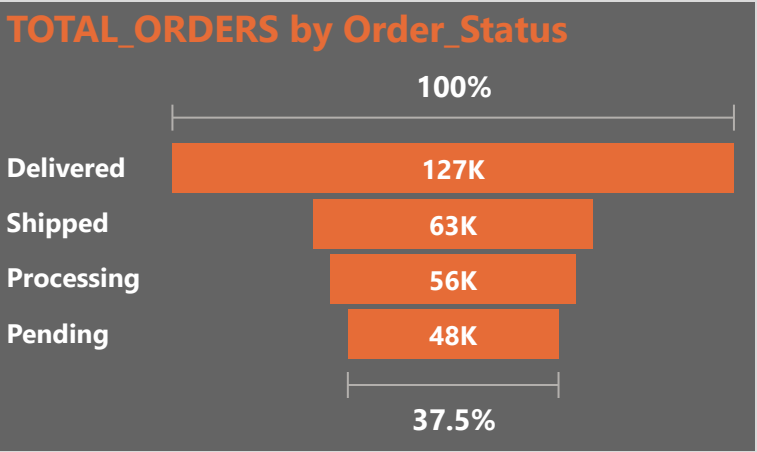
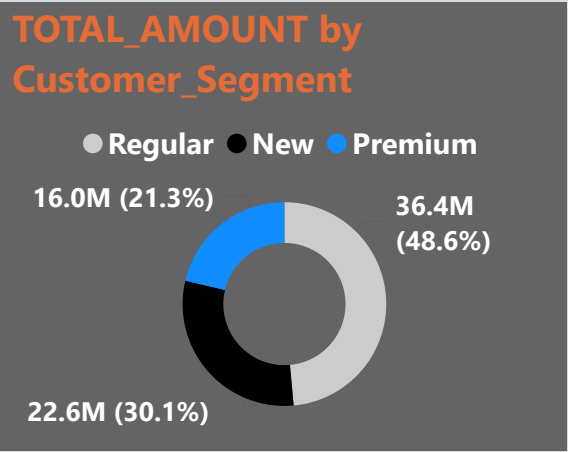
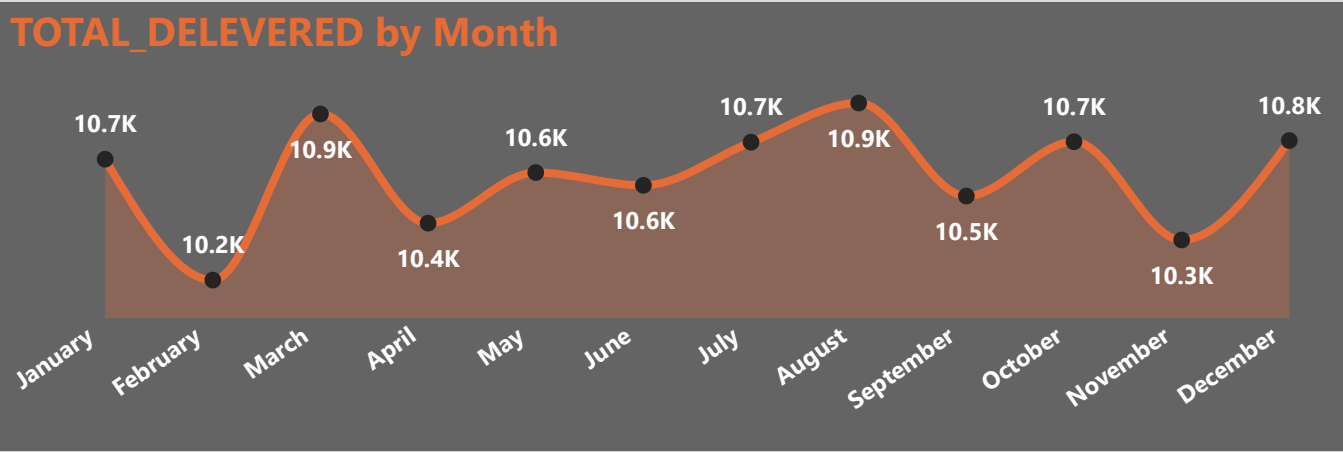
63K

21.53%



Overview

Deatils



City	AMOUNT	DELEVERED	PENDING	PROCESSING	PURCHASES	SHIPPED
Portsmouth	50,01,012.78	11517	2641	2676	19648	2814
San Francisco	30,53,880.80	9808	687	696	11938	747
Frankfurt	25,30,341.08	8615	358	435	9947	539
Chicago	53,53,669.28	5361	5057	5174	21109	5517
Fort Worth	12,91,932.35	4544	143	181	5090	222
Boston	23,58,758.44	2330	2287	2226	9187	2344
London	11,01,726.29	1696	762	863	4345	1024
New York	13,44,375.74	1458	1236	1276	5321	1351
Winnipeg	5,91,450.33	955	391	475	2355	534
Victoria	5,76,277.73	946	364	455	2273	508
Darwin	5,72,576.83	945	365	419	2245	516
Birmingham	5,91,319.87	931	377	487	2313	518

