



MOBILE SALES DASHBOARD

age group

All



Customer Ratings

All

Year

All

MTD...

YTD sales

Page 2

January

February

March

April

May

June

July

August

September

October

November

December

TOTAL SALES

769M




TOTAL QUANTITY

19K



AVG PRICE

40.11K

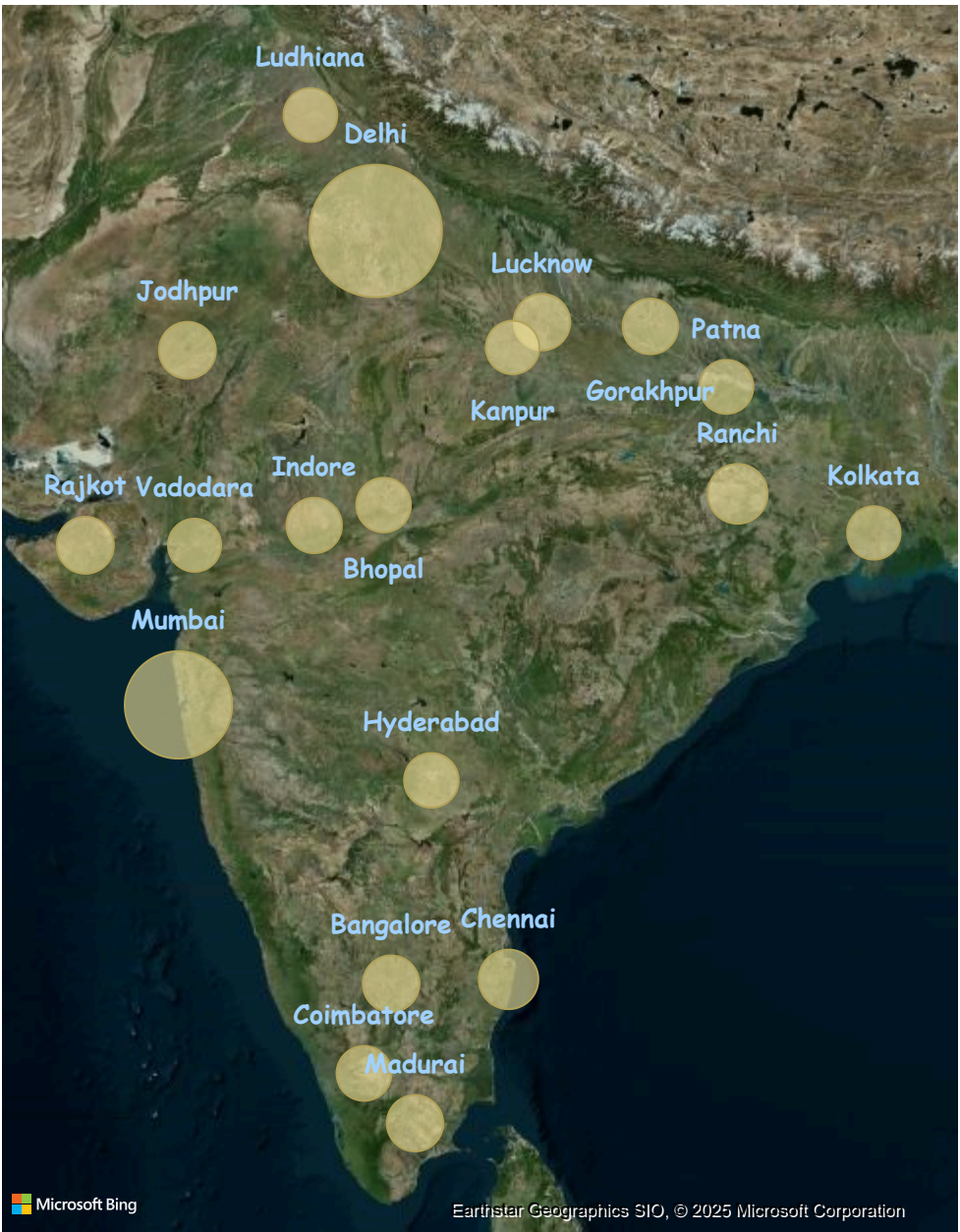


AVG RATING

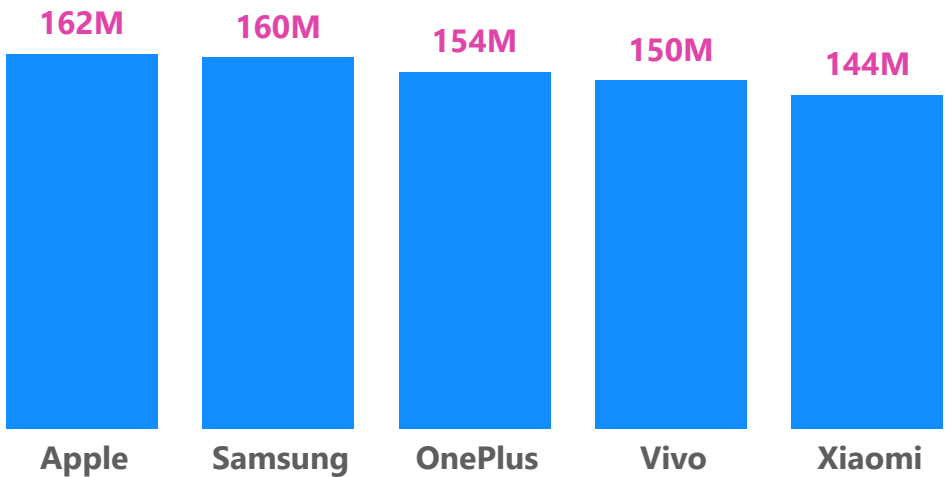
3.69



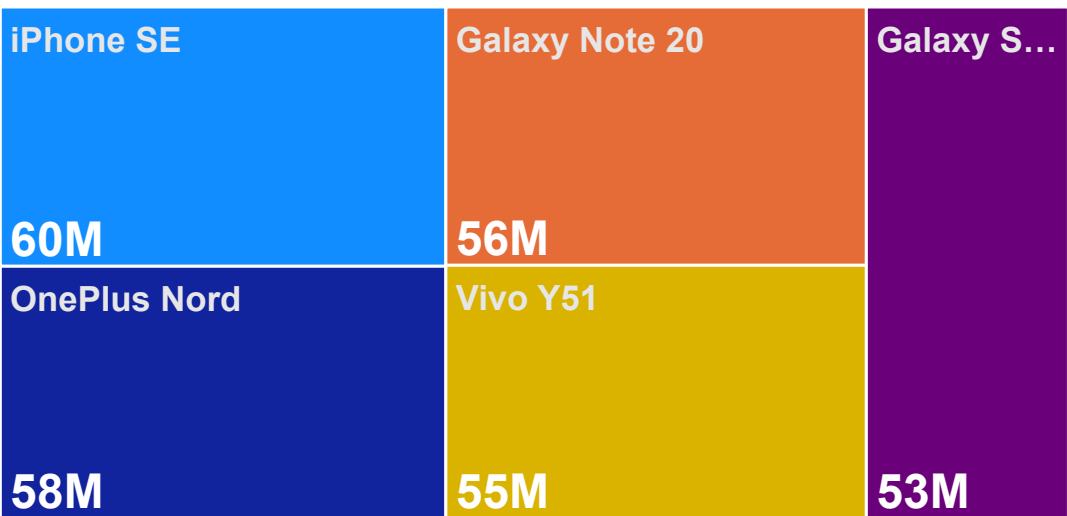
TOTAL SALES by City



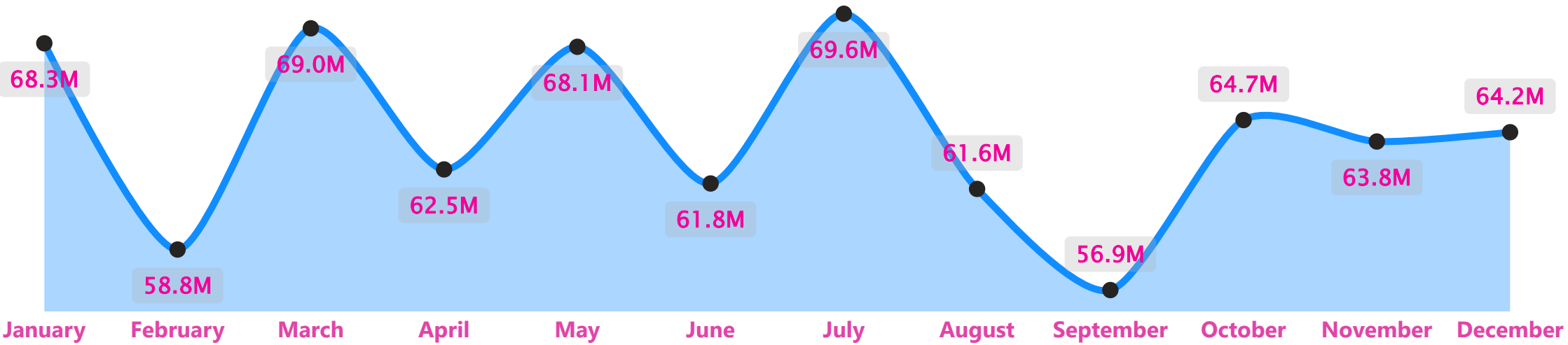
TOTAL SALES by Brand



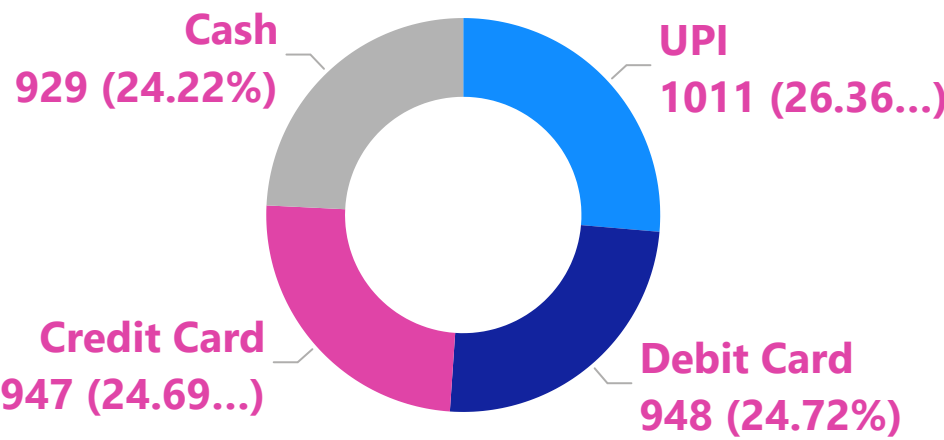
TOP 5 MOBILE MODEL BY SALES



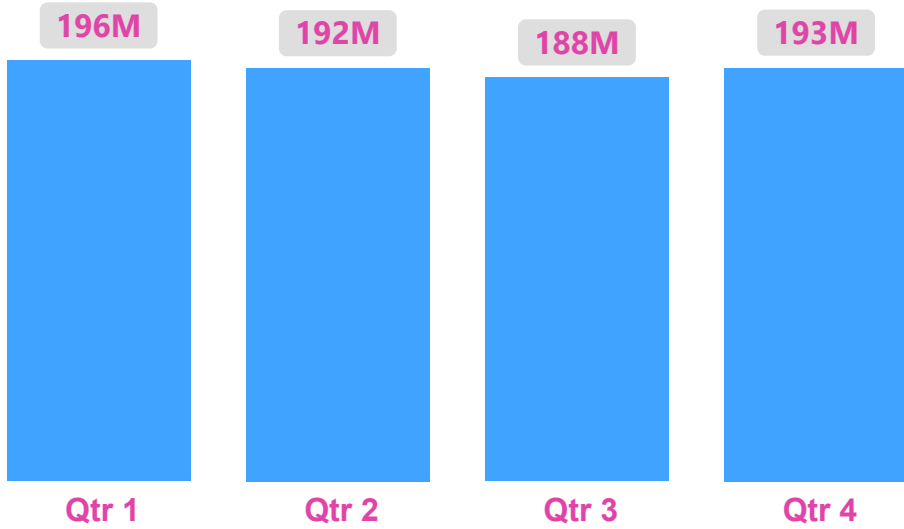
TOTALS SALES BY Month



Count of Transaction ID by Payment Method



TOTAL SALES by Quarter



Mobile Model	Transaction	TOTAL SALES	TOTAL QUANTITY	AVG RATING
iPhone SE	280	5,95,72,004	1430	3.79
Vivo Y51	283	5,48,37,667	1429	3.64
OnePlus Nord	273	5,78,88,591	1409	3.63
Galaxy Note 20	266	5,60,05,282	1382	3.61
Galaxy S21	260	5,32,70,714	1305	3.71
Mi 11	263	4,95,90,651	1285	3.79
iPhone 11	265	5,15,20,221	1263	3.66



MOBILE SALES DASHBOARD

Brand

All



Payment Method

All

Year

2024

MAIN

YTD sales

Page 1

Page 2

January

February

March

April

May

June

July

August

September

October

November

December

TOTAL SALES

22M



TOTAL QUANTITY

523



AVG PRICE

43.76K



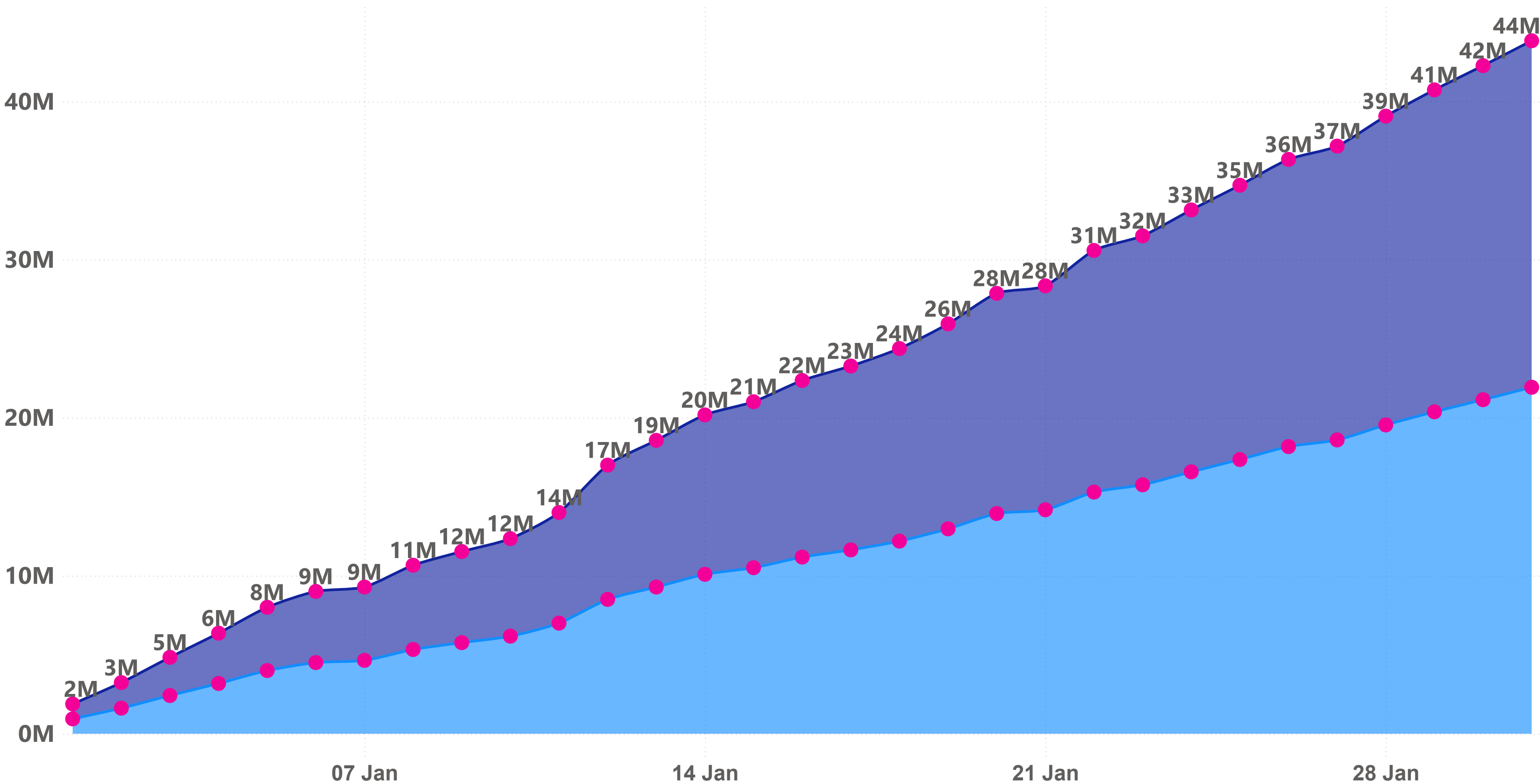
AVG RATING

3.30



MTD and QTD by Year, Quarter, Month and Day

MTD QTD





MOBILE SALES DASHBOARD

Week&Weekend

All



Customer Age

All

Year

All

MAIN

MTD...

Page 1

Page 2

January

February

March

April

May

June

July

August

September

October

November

December

TOTAL SALES

769M



TOTAL QUANTITY

19K



AVG PRICE

40.11K



AVG RATING

3.69



Year	Quarter	TOTAL SALES	SAME PERIOD LAST YEAR
------	---------	-------------	-----------------------

2021	Qtr 4	5,88,15,520	
------	-------	-------------	--

2022	Qtr 1	6,69,46,186	
------	-------	-------------	--

2022	Qtr 2	6,39,49,060	
------	-------	-------------	--

2022	Qtr 3	6,65,94,369	
------	-------	-------------	--

2022	Qtr 4	6,45,00,226	5,88,15,520
------	-------	-------------	-------------

2023	Qtr 1	6,28,89,301	6,69,46,186
------	-------	-------------	-------------

2023	Qtr 2	6,43,92,563	6,39,49,060
------	-------	-------------	-------------

2023	Qtr 3	6,29,57,202	6,65,94,369
------	-------	-------------	-------------

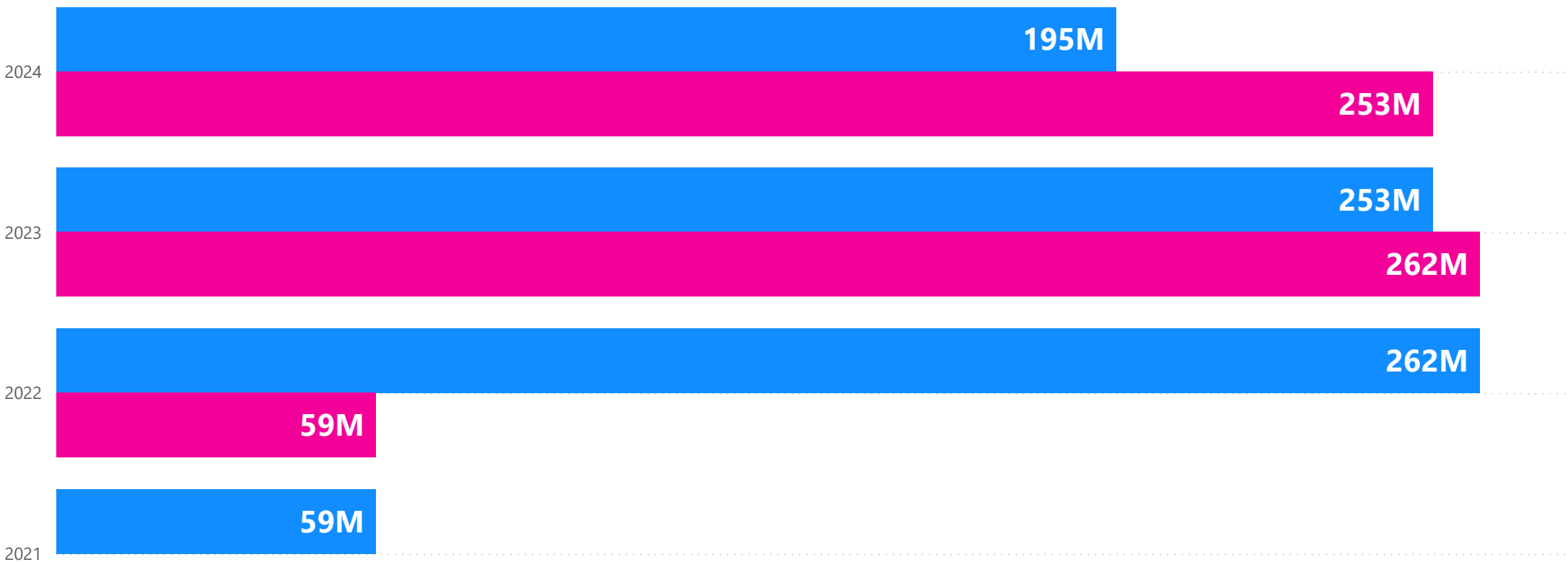
2023	Qtr 4	6,30,75,154	6,45,00,226
------	-------	-------------	-------------

2024	Qtr 1	6,61,87,436	6,28,89,301
------	-------	-------------	-------------

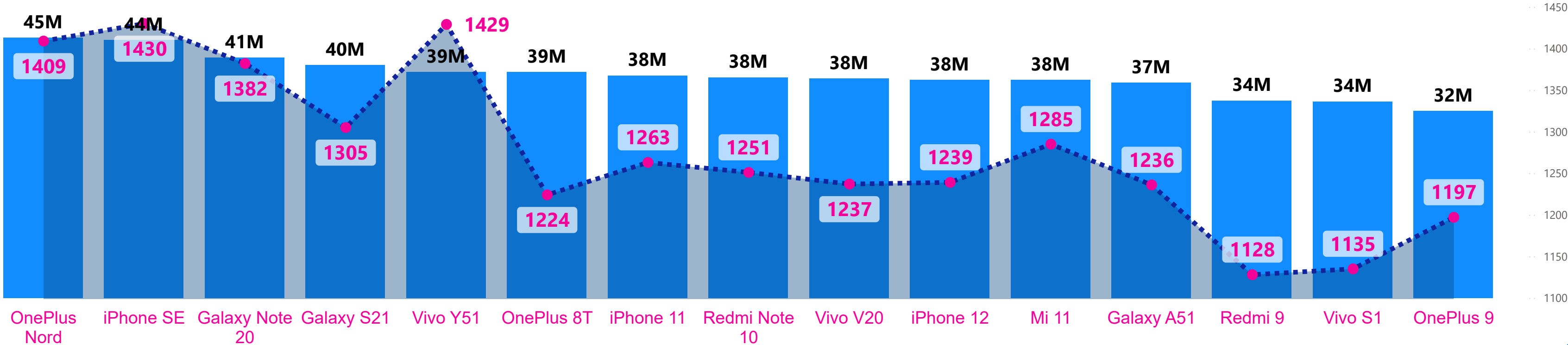
Total		76,92,04,988	57,41,19,580
-------	--	--------------	--------------

TOTAL SALES and SAME PERIOD LAST YEAR BY YEAR

● TOTAL SALES ● SAME PERIOD LAST YEAR



SAME PERIOD LAST YEAR and TOTAL QUANTITY by Mobile Model

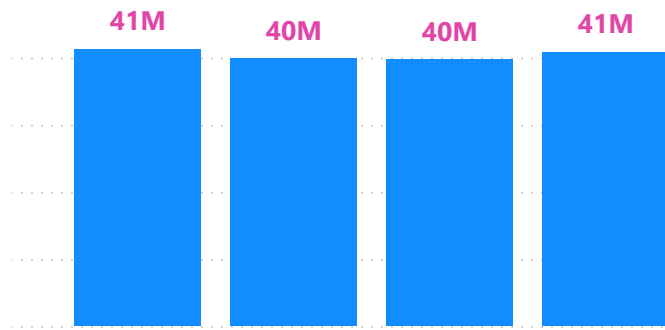


Year	Quarter	Month	Day	TOTAL SALES	MTD	QTD
2021	Qtr 4	October	9	5,92,660	5,92,660	592660
2021	Qtr 4	October	10	7,54,917	13,47,577	1347577
2021	Qtr 4	October	11	6,64,212	20,11,790	2011790
2021	Qtr 4	October	12	10,39,543	30,51,333	3051333
2021	Qtr 4	October	13	6,27,492	36,78,825	3678825
2021	Qtr 4	October	14	6,11,763	42,90,588	4290588
2021	Qtr 4	October	15	7,93,683	50,84,272	5084272
2021	Qtr 4	October	16	5,37,303	56,21,575	5621575
2021	Qtr 4	October	17	3,15,100	59,36,675	5936675
2021	Qtr 4	October	18	4,13,443	63,50,118	6350118
2021	Qtr 4	October	19	1,92,322	65,42,440	6542440
2021	Qtr 4	October	20	5,45,443	70,87,882	7087882
2021	Qtr 4	October	21	8,37,800	79,25,682	7925682
2021	Qtr 4	October	22	5,06,493	84,32,174	8432174
2021	Qtr 4	October	23	7,73,331	92,05,505	9205505
2021	Qtr 4	October	24	4,73,861	96,79,366	9679366
2021	Qtr 4	October	25	4,61,611	1,01,40,977	10140977
2021	Qtr 4	October	26	6,35,027	1,07,76,004	10776004
2021	Qtr 4	October	27	8,87,252	1,16,63,256	11663256
Total				76,92,04,988	6282249	

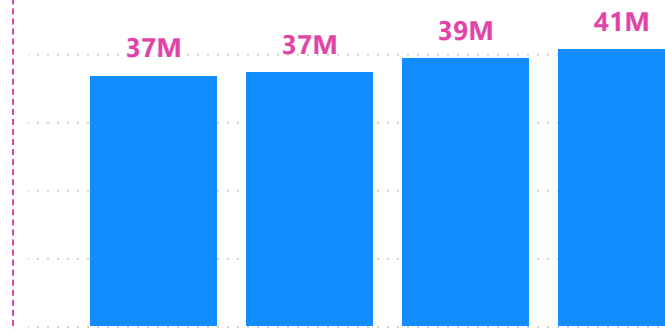
Year	Quarter	Month	TOTAL SALES	SAME PERIOD LAST YEAR
2021	Qtr 4	October	1,44,20,433	
2021	Qtr 4	November	2,18,83,370	
2021	Qtr 4	December	2,25,11,717	
2022	Qtr 1	January	2,27,74,652	
2022	Qtr 1	February	1,95,64,976	
2022	Qtr 1	March	2,46,06,558	
2022	Qtr 2	April	1,93,16,054	
2022	Qtr 2	May	2,29,51,960	
2022	Qtr 2	June	2,16,81,046	
2022	Qtr 3	July	2,47,29,729	
2022	Qtr 3	August	2,31,18,280	
2022	Qtr 3	September	1,87,46,360	
2022	Qtr 4	October	2,19,73,397	1,44,20,433
2022	Qtr 4	November	2,19,76,663	2,18,83,370
2022	Qtr 4	December	2,05,50,166	2,25,11,717
Total			76,92,04,988	57,41,19,580

TOTAL SALES by Quarter and Brand

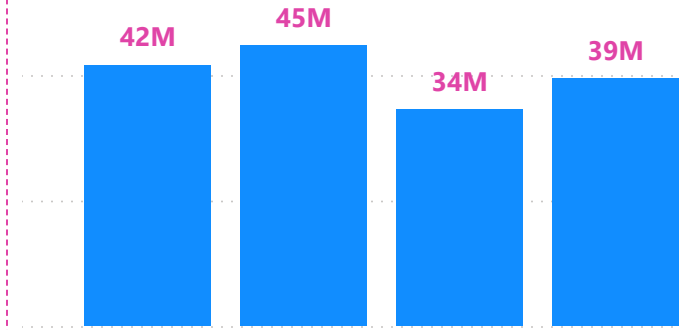
Apple



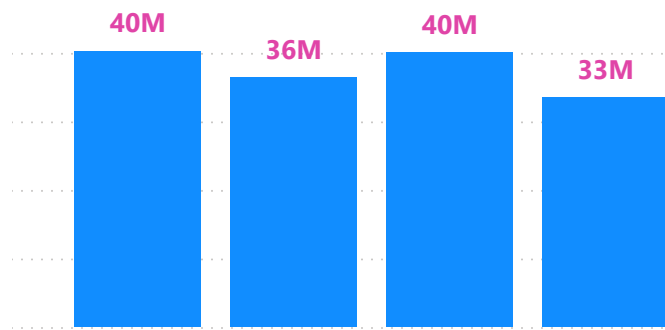
OnePlus



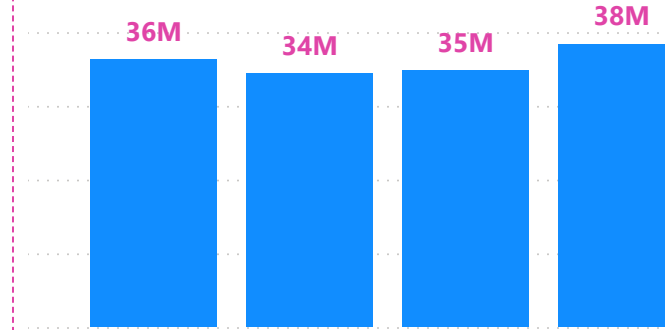
Samsung



Vivo



Xiaomi



Qtr 1

Qtr 2

Qtr 3

Qtr 4

Qtr 1

Qtr 2

Qtr 3

Qtr 4

Qtr 1

Qtr 2

Qtr 3

Qtr 4