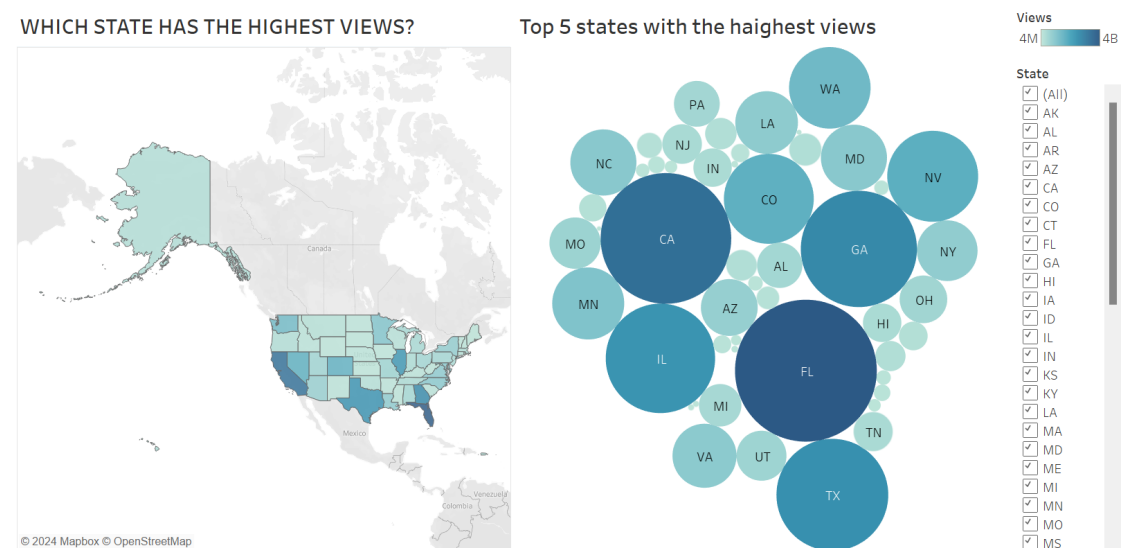


YouTube Data US

WHICH STATE HAS THE HIGHEST VIEWS?



Summary: in this dashboard we can see in which states has the highest views, Florida (FL) has the highest views, followed by California (CA), Georgia (GA), Texas (TX), and Illinois (IL).

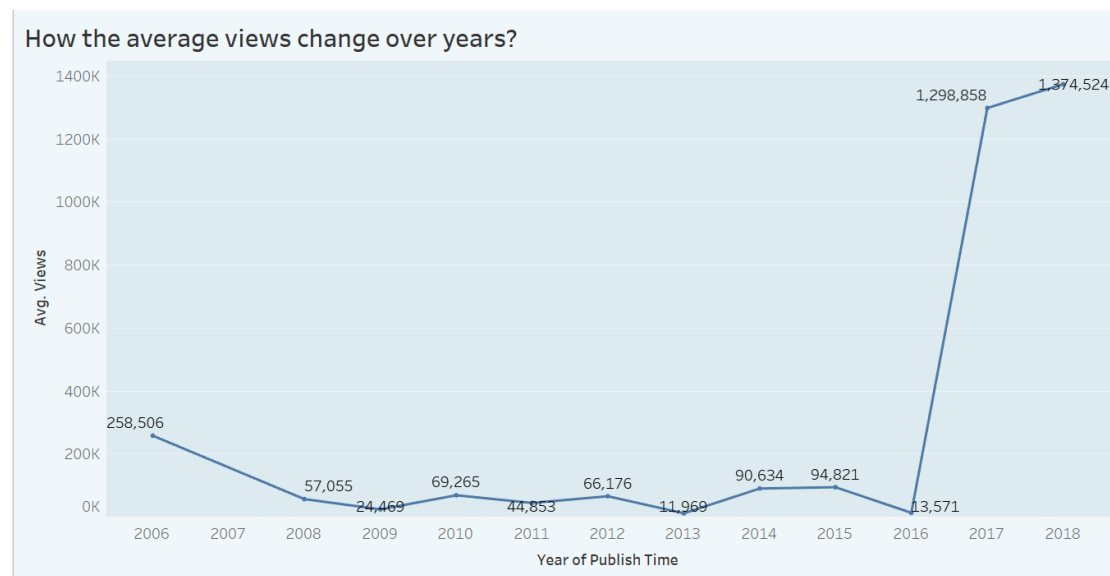
Design: there is a filter of the states on the right you can choose which states you are interested in, and you can click on the states on the map if you need more details.

Link:

https://public.tableau.com/shared/3K2JJ5ZMD?:display_count=n&origin=viz_share_link

Resource: N/A

How does the average views change over the years?



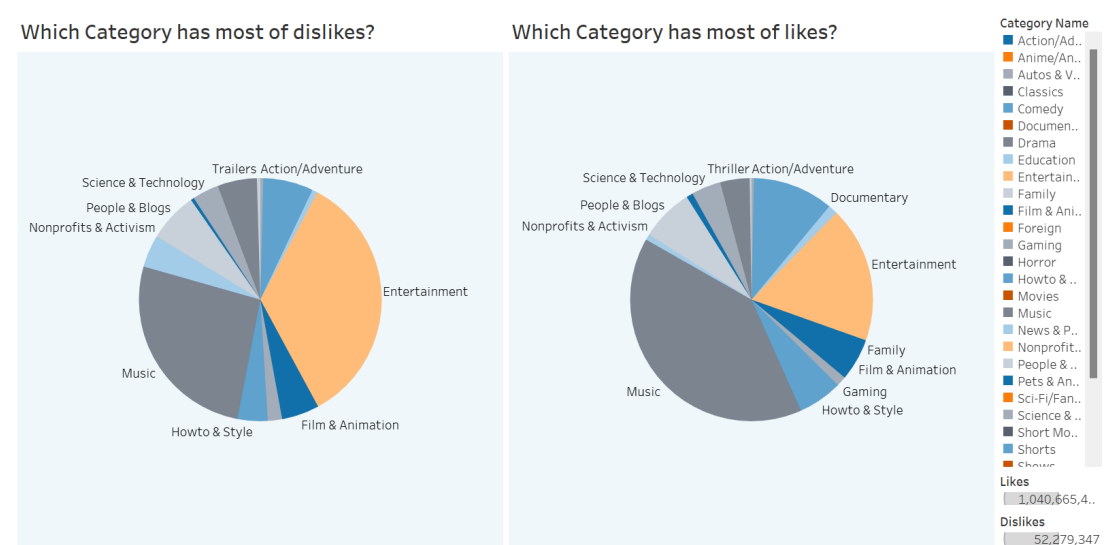
Summary: we can see in this line chart how the average views change over the years, after 2016 there was a jump in average views, exceeding 1200K views.

Link:

https://public.tableau.com/views/Book2_17135580237840/Dashboard3?:language=en-US&publish=yes&:sid=&:display_count=n&:origin=viz_share_link

Resource: N/A

Which Category do viewers prefer?



Summary: This dashboard shows which category viewers prefer based on the number of likes and dislikes, we can see that music has the highest number of likes and entertainment has the highest number of dislikes.

Link:

https://public.tableau.com/views/Book3_17135582001360/Dashboard2?:language=en-US&publish=yes&:sid=&:display_count=n&:origin=viz_share_link

Resource: N/A