

Credit Card Transaction Report

Revenue

55M

Transaction
Amount

45M


Interest

7.84M

Transaction
Count

656K

Card_Category	Sum of Revenue	Sum of Total_Trans_Amt	Sum of Interest_Earned
Blue	46139398	36957875	64,95,887.74
Gold	2454072	2024078	3,73,784.16
Platinum	1135608	953314	1,61,629.05
Silver	5586332	4586746	8,12,081.28
Total	55315410	44522013	78,43,382.23

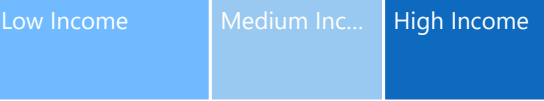
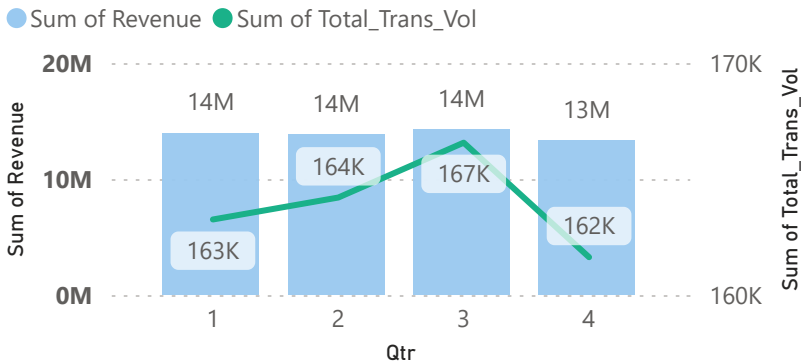


Week_Start_Date

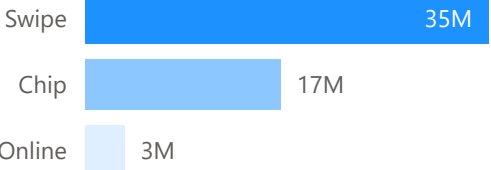
All



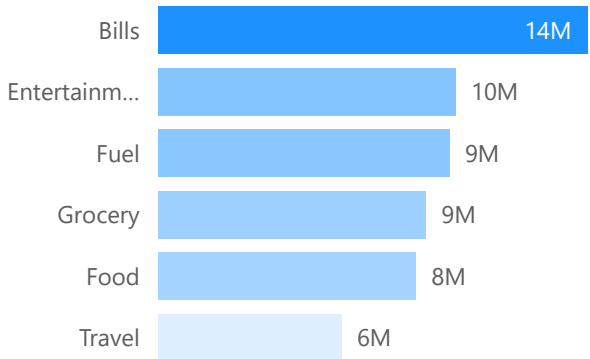
QTR Revenue and Total_Trans_Vol



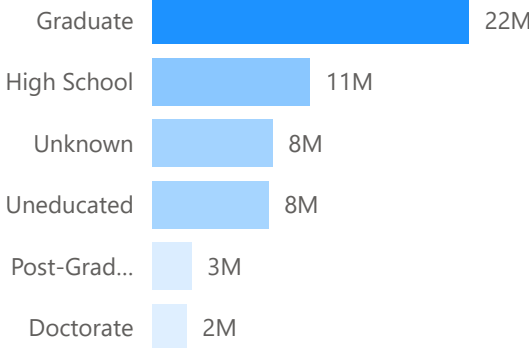
Revenue by Use Chip



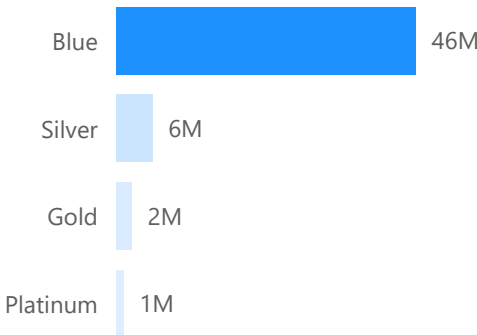
Revenue by Expenditure Type



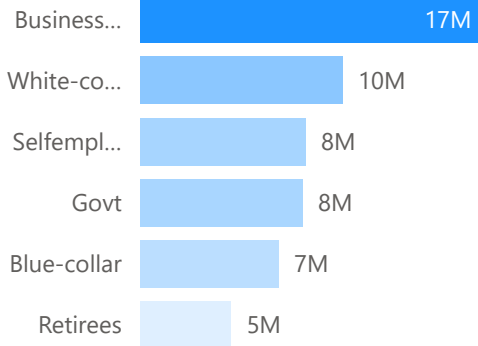
Revenue by Education Level



Revenue by Card Category



Revenue by Customer Job



Credit Card Customer Report

Revenue

55M

Income

576M

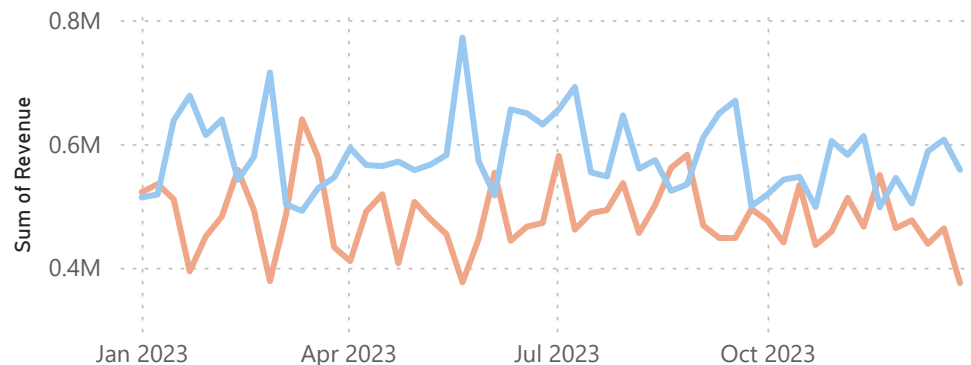
Interest

7.84M

CSS

3.19

Revenue by Week



Week_Start_Date

All

Swipe

Online

Chip

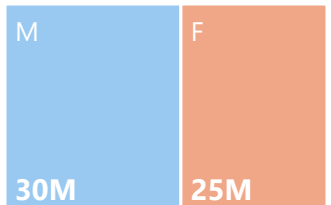
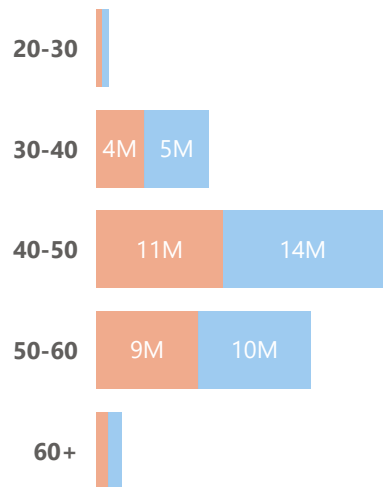
Silver

Blue

Gold

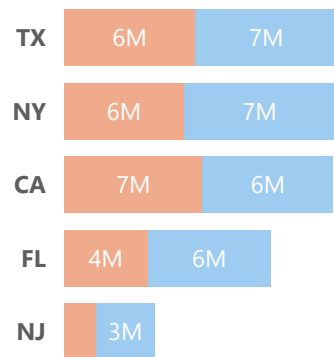
Platinum

Revenue by Age Group

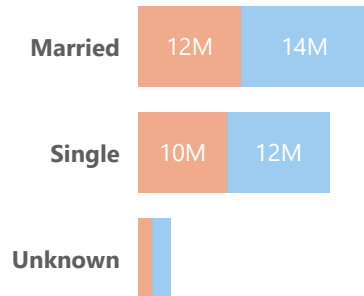


Customer_Job	Sum of Revenue	Sum of Income	Sum of Interest_Earned
Blue-collar	6904279	72262158	9,52,800.57
Businessman	17387832	186959919	25,39,390.31
Govt	8111701	88773989	11,60,016.37
Retirees	4535184	48675030	6,30,359.24
Total	55315410	575914439	78,43,382.23

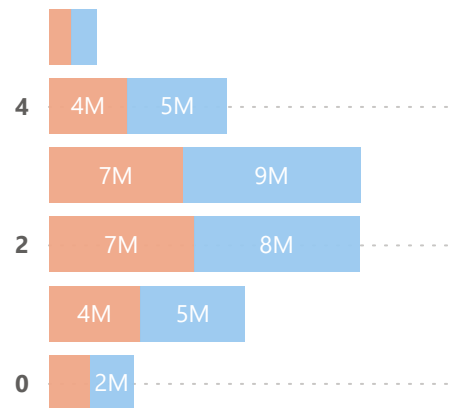
Top 5 States



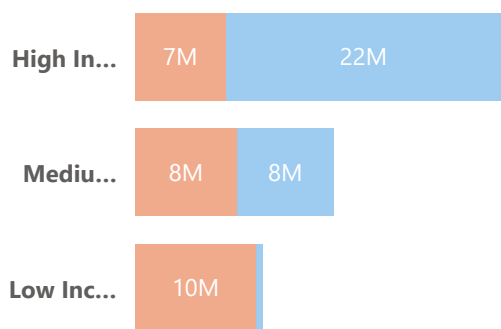
Revenue By Marital Status



Revenue by Dependent



Revenue by Income Group



Revenue by Education Level

