



Total_Sales

769M



Total_Quantity

19K



Transactions

4K



Average

40K



Mobile Model

All

Payment Method

All

Brand

All

Day Name

All

January

February

March

April

May

June

July

August

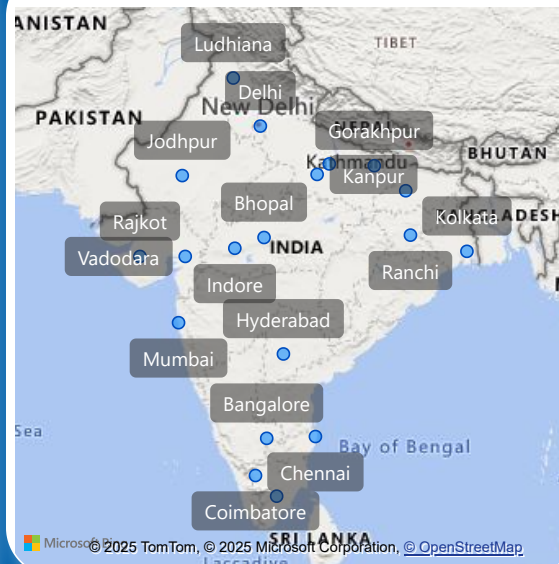
September

October

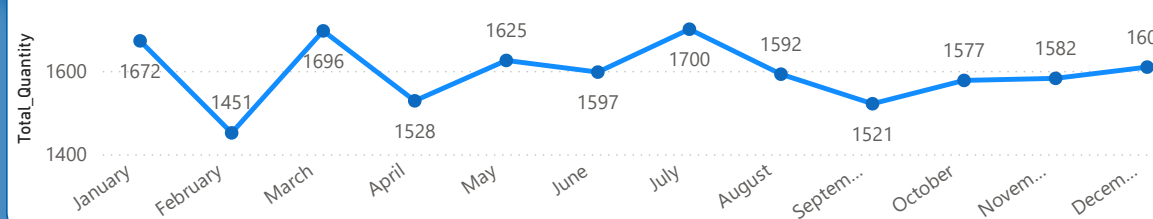
November

December

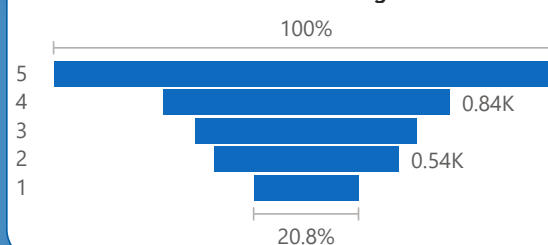
Total Sales by City



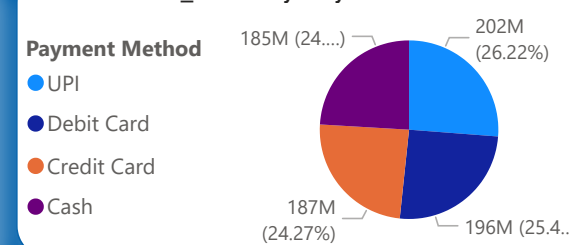
Total_Quantity by Month



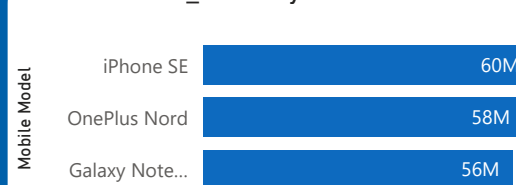
Customer Ratings



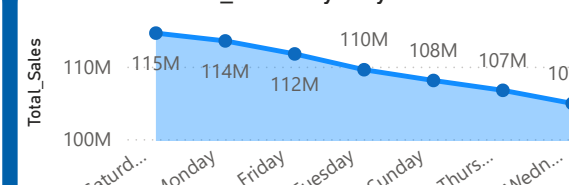
Total_Sales by Payment Method



Total_Sales by Mobile Model



Total_Sales by Day Name



Brand	Total_Sales	Total_Quantity	Transactions
Apple	161615730	3932	783
Samsung	160038055	3923	775
OnePlus	153719439	3830	768
Vivo	150078428	3801	766
Xiaomi	143753337	3664	743