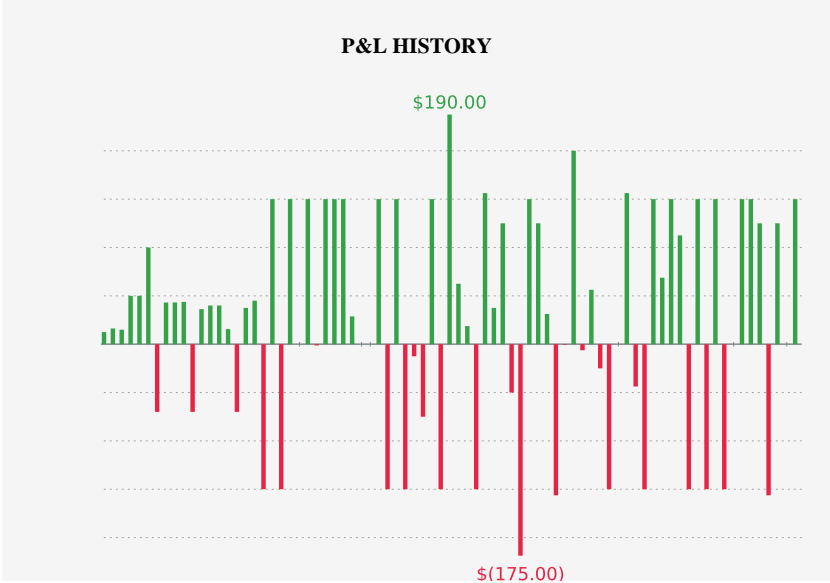


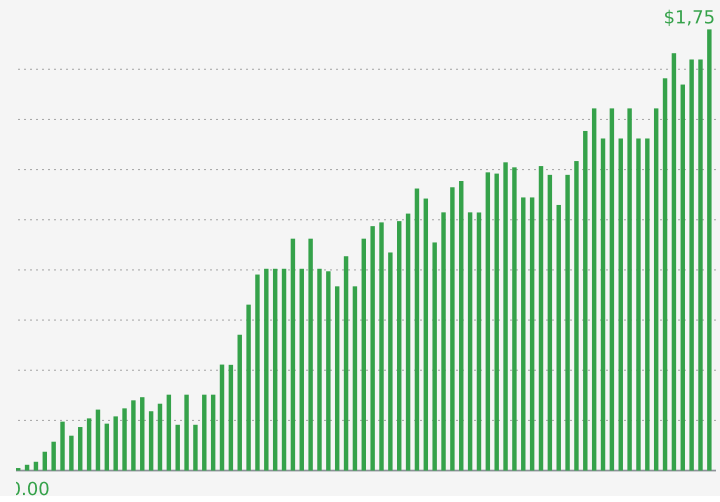
ALL TRADES	
Gross P/L	\$1,759.00
# of Trades	79
# of Contracts	188
Avg. Trade Time	47sec
Longest Trade Time	7min 22sec
% Profitable Trades	60.76%
Expectancy	\$22.27
Trade Fees & Comm.	\$(323.74)
Total P/L	\$1,435.26

PROFIT TRADES	
Total Profit	\$3,843.50
# of Winning Trades	48
# of Winning Contracts	58
Largest Winning Trade	\$190.00
Avg. Winning Trade	\$80.07
Std. Dev. Winning Trade	\$47.17
Avg. Winning Trade Time	51sec
Longest Winning Trade Time	7min 22sec
Max Run-up	\$1,438.34
Max Run-up, from	01/17/2025 17:48:45
Max Run-up, to	01/24/2025 18:21:06

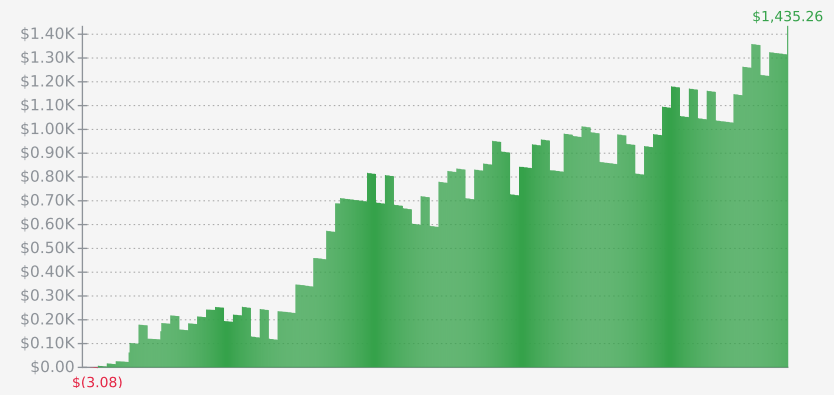
LOSING TRADES	
Total Loss	\$(2,084.50)
# of Losing Trades	25
# of Losing Contracts	29
Largest Losing Trade	\$(175.00)
Avg. Losing Trade	\$(83.38)
Std. Dev. Losing Trade	\$50.13
Avg. Losing Trade Time	39sec
Longest Losing Trade Time	6min 2sec
Max Drawdown	\$(229.04)
Max Drawdown, from	01/23/2025 18:09:18
Max Drawdown, to	01/23/2025 18:35:44



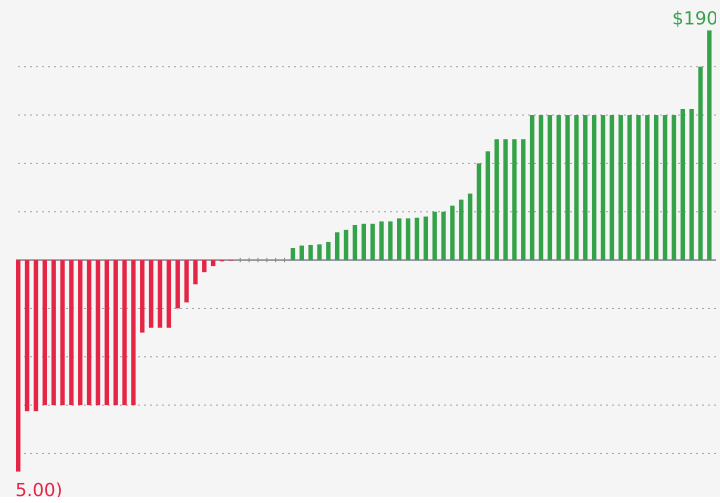
**P&L HISTORY (CUMULATIVE WITHOUT FEES)**



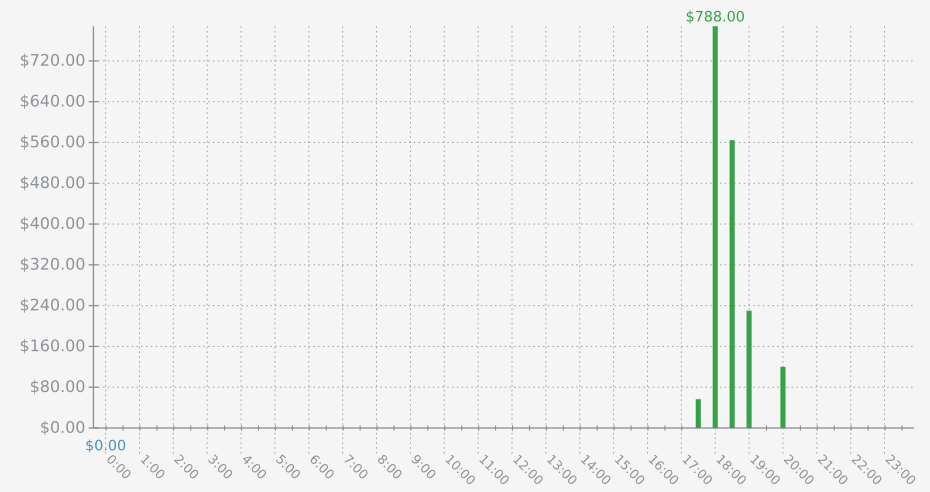
**P&L HISTORY (CUMULATIVE WITH FEES)**



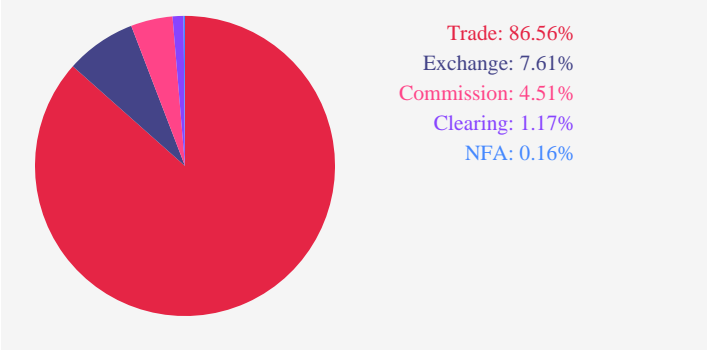
**P&L DISTRIBUTION**



**P&L PER TIME OF DAY**



GROSS LOSS BREAKDOWN (LOSS TRADES, TRADE FEES & COMM.)



## TRADES

Symbol	Qty	Buy Price	Buy Time	Duration	Sell Time	Sell Price	P&L
MNQH5	2	21529.50	01/17/2025 17:48:38	7sec	01/17/2025 17:48:45	21532.00	\$10.00
MNQH5	2	21519.00	01/17/2025 17:54:16	58sec	01/17/2025 17:55:14	21522.25	\$13.00
MNQH5	2	21539.50	01/17/2025 17:57:48	1min 35sec	01/17/2025 17:56:12	21542.50	\$12.00
MNQH5	1	21528.25	01/17/2025 18:02:58	13sec	01/17/2025 18:02:44	21548.25	\$40.00
MNQH5	1	21528.25	01/17/2025 18:02:58	12sec	01/17/2025 18:02:45	21548.25	\$40.00
MNQH5	2	21559.75	01/17/2025 18:05:29	31sec	01/17/2025 18:06:00	21579.75	\$80.00
MNQH5	2	21520.50	01/17/2025 18:23:52	50sec	01/17/2025 18:23:01	21506.50	\$(56.00)
MNQH5	1	21503.50	01/17/2025 18:26:11	1min 42sec	01/17/2025 18:24:28	21520.75	\$34.50
MNQH5	1	21503.50	01/17/2025 18:26:11	1min 42sec	01/17/2025 18:24:28	21520.75	\$34.50
MNQH5	2	21494.75	01/17/2025 18:28:06	19sec	01/17/2025 18:28:25	21503.50	\$35.00
MNQH5	2	21527.25	01/17/2025 18:29:05	6sec	01/17/2025 18:28:58	21513.25	\$(56.00)
MNQH5	2	21527.75	01/17/2025 18:29:12	59sec	01/17/2025 18:30:11	21535.00	\$29.00
MNQH5	2	21523.25	01/17/2025 18:30:56	22sec	01/17/2025 18:31:19	21531.25	\$32.00
MNQH5	2	21566.25	01/17/2025 18:41:23	15sec	01/17/2025 18:41:07	21574.25	\$32.00
MYMH5	1	43897	01/21/2025 17:37:50	3min 13sec	01/21/2025 17:41:04	43922	\$12.50
MNQH5	2	21647.25	01/21/2025 17:47:30	17sec	01/21/2025 17:47:13	21633.25	\$(56.00)
MNQH5	2	21587.25	01/21/2025 18:02:36	58sec	01/21/2025 18:03:35	21594.75	\$30.00
MNQH5	2	21605.75	01/21/2025 18:05:57	13sec	01/21/2025 18:06:11	21614.75	\$36.00
NQH5	1	21620.25	01/21/2025 18:09:44	7sec	01/21/2025 18:09:51	21614.25	\$(120.00)
NQH5	1	21612.50	01/21/2025 18:10:04	3sec	01/21/2025 18:10:08	21618.50	\$120.00

Symbol	Qty	Buy Price	Buy Time	Duration	Sell Time	Sell Price	P&L
NQH5	1	21582.25	01/21/2025 18:11:46	7sec	01/21/2025 18:11:53	21576.25	\$(120.00)
NQH5	1	21559.75	01/21/2025 18:12:02	3sec	01/21/2025 18:11:59	21565.75	\$120.00
MNQH5	2	21564.25	01/21/2025 18:16:58	38sec	01/21/2025 18:16:20	21564.25	\$0.00
NQH5	1	21590.00	01/21/2025 18:18:07	5sec	01/21/2025 18:18:12	21596.00	\$120.00
MNQH5	2	21637.00	01/21/2025 18:30:50	49sec	01/21/2025 18:30:01	21636.75	\$(1.00)
NQH5	1	21626.25	01/21/2025 18:31:54	16sec	01/21/2025 18:32:10	21632.25	\$120.00
NQH5	1	21598.75	01/21/2025 18:47:09	7sec	01/21/2025 18:47:17	21604.75	\$120.00
NQH5	1	21610.00	01/21/2025 18:47:36	7sec	01/21/2025 18:47:43	21616.00	\$120.00
MNQH5	1	21622.75	01/21/2025 18:41:05	7min 22sec	01/21/2025 18:48:27	21634.25	\$23.00
NQH5	1	22069.50	01/22/2025 19:52:51	33sec	01/22/2025 19:53:25	22069.50	\$0.00
NQH5	1	22071.50	01/22/2025 19:54:16	23sec	01/22/2025 19:53:53	22071.50	\$0.00
NQH5	1	22075.25	01/22/2025 19:56:40	4min 23sec	01/22/2025 20:01:03	22081.25	\$120.00
NQH5	1	21888.50	01/23/2025 17:37:56	3sec	01/23/2025 17:38:00	21882.50	\$(120.00)
NQH5	1	21884.50	01/23/2025 17:38:14	12sec	01/23/2025 17:38:27	21890.50	\$120.00
NQH5	1	21899.50	01/23/2025 17:39:22	20sec	01/23/2025 17:39:01	21893.50	\$(120.00)
NQH5	1	21909.00	01/23/2025 17:40:01	58sec	01/23/2025 17:40:59	21908.50	\$(10.00)
NQH5	1	21908.00	01/23/2025 17:41:49	23sec	01/23/2025 17:41:26	21905.00	\$(60.00)
NQH5	1	21899.00	01/23/2025 17:42:36	32sec	01/23/2025 17:43:08	21905.00	\$120.00
NQH5	1	21910.50	01/23/2025 17:47:27	26sec	01/23/2025 17:47:01	21904.50	\$(120.00)
NQH5	1	21899.50	01/23/2025 17:53:08	5min 28sec	01/23/2025 17:47:40	21909.00	\$190.00
NQH5	1	21900.75	01/23/2025 17:53:59	20sec	01/23/2025 17:53:38	21903.25	\$50.00
NQH5	1	21899.00	01/23/2025 17:59:50	33sec	01/23/2025 17:59:17	21899.75	\$15.00
NQH5	1	21878.00	01/23/2025 18:06:05	12sec	01/23/2025 18:06:18	21872.00	\$(120.00)

Symbol	Qty	Buy Price	Buy Time	Duration	Sell Time	Sell Price	P&L
NQH5	1	21871.00	01/23/2025 18:06:21	21sec	01/23/2025 18:06:42	21877.25	\$125.00
NQH5	1	21892.75	01/23/2025 18:07:16	15sec	01/23/2025 18:07:31	21894.25	\$30.00
NQH5	1	21882.50	01/23/2025 18:08:14	1min 4sec	01/23/2025 18:09:18	21887.50	\$100.00
NQH5	1	21918.50	01/23/2025 18:34:35	14sec	01/23/2025 18:34:20	21916.50	\$(40.00)
NQH5	1	21922.25	01/23/2025 18:34:48	40sec	01/23/2025 18:35:28	21913.50	\$(175.00)
NQH5	1	21915.00	01/23/2025 18:35:34	9sec	01/23/2025 18:35:44	21921.00	\$120.00
NQH5	1	21921.00	01/23/2025 18:36:57	8sec	01/23/2025 18:37:05	21926.00	\$100.00
NQH5	1	21931.00	01/23/2025 18:37:40	26sec	01/23/2025 18:38:07	21932.25	\$25.00
NQH5	1	21924.75	01/23/2025 18:41:03	57sec	01/23/2025 18:42:01	21918.50	\$(125.00)
MNQH5	1	21918.75	01/23/2025 18:35:58	6min 2sec	01/23/2025 18:42:01	21918.50	\$(0.50)
NQH5	1	21918.25	01/23/2025 18:44:09	1min 20sec	01/23/2025 18:45:30	21926.25	\$160.00
NQH5	1	21934.25	01/23/2025 18:47:17	16sec	01/23/2025 18:47:34	21934.00	\$(5.00)
NQH5	1	21930.50	01/23/2025 18:47:44	22sec	01/23/2025 18:48:06	21932.75	\$45.00
NQH5	1	21939.25	01/23/2025 18:48:24	36sec	01/23/2025 18:49:00	21938.25	\$(20.00)
NQH5	1	21936.50	01/23/2025 18:49:51	28sec	01/23/2025 18:50:19	21930.50	\$(120.00)
NQH5	1	21928.75	01/23/2025 18:50:34	2min 31sec	01/23/2025 18:53:05	21928.75	\$0.00
NQH5	1	21928.25	01/23/2025 18:55:01	1min 24sec	01/23/2025 18:53:37	21934.50	\$125.00
NQH5	1	21921.00	01/23/2025 19:09:30	37sec	01/23/2025 19:08:52	21919.25	\$(35.00)
NQH5	1	21922.25	01/23/2025 19:09:43	12sec	01/23/2025 19:09:56	21916.25	\$(120.00)
NQH5	1	21907.50	01/23/2025 19:11:40		01/23/2025 19:11:40	21913.50	\$120.00
NQH5	1	21909.00	01/23/2025 19:12:12	7sec	01/23/2025 19:12:04	21911.75	\$55.00
NQH5	1	21916.75	01/23/2025 19:12:52	3sec	01/23/2025 19:12:49	21922.75	\$120.00
NQH5	1	21922.75	01/23/2025 19:18:26	14sec	01/23/2025 19:18:41	21927.25	\$90.00

Symbol	Qty	Buy Price	Buy Time	Duration	Sell Time	Sell Price	P&L
NQH5	1	22035.00	01/24/2025 17:43:17	31sec	01/24/2025 17:43:49	22029.00	\$(120.00)
NQH5	1	22021.75	01/24/2025 17:43:56	14sec	01/24/2025 17:44:10	22027.75	\$120.00
NQH5	1	22067.75	01/24/2025 17:53:39	23sec	01/24/2025 17:54:02	22061.75	\$(120.00)
NQH5	1	22059.75	01/24/2025 17:55:18	9sec	01/24/2025 17:55:09	22065.75	\$120.00
NQH5	1	22028.25	01/24/2025 18:04:10	9sec	01/24/2025 18:04:19	22022.25	\$(120.00)
NQH5	1	22020.25	01/24/2025 18:04:22	20sec	01/24/2025 18:04:42	22020.25	\$0.00
NQH5	1	22021.25	01/24/2025 18:04:51	4sec	01/24/2025 18:04:56	22027.25	\$120.00
NQH5	1	22025.75	01/24/2025 18:08:32	27sec	01/24/2025 18:08:04	22031.75	\$120.00
NQH5	1	22008.00	01/24/2025 18:15:23	6sec	01/24/2025 18:15:17	22013.00	\$100.00
NQH5	1	22004.50	01/24/2025 18:15:50	23sec	01/24/2025 18:16:14	21998.25	\$(125.00)
NQH5	1	22004.50	01/24/2025 18:16:20	44sec	01/24/2025 18:17:04	22009.50	\$100.00
NQH5	1	22003.75	01/24/2025 18:17:55	13sec	01/24/2025 18:18:09	22003.75	\$0.00
NQH5	1	21989.75	01/24/2025 18:21:06	8sec	01/24/2025 18:20:58	21995.75	\$120.00