



WALLMART SALES DASHBOARD

16M

Sum of Revenue

0.8M

Sum of Profit

45K

Sum of StockQty

45K

Sum of StockQty

1.8K%

Average of Disco...

0.2K

Average of Shippin...

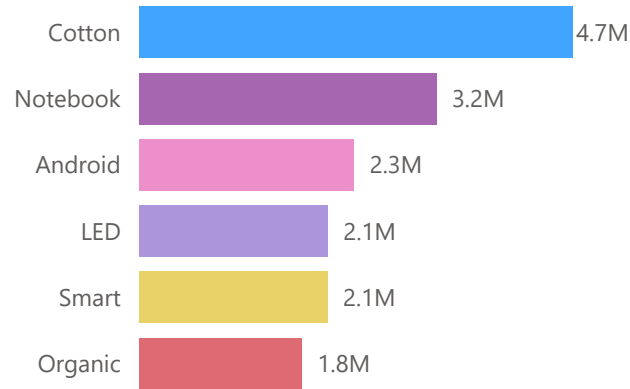
16M

Sum of Revenue

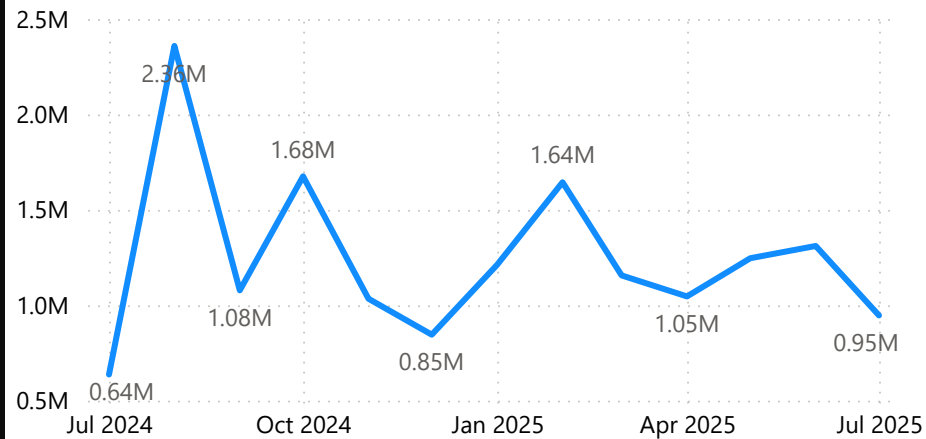
Gender
☐ Female
☐ Male

OrderStatus
All

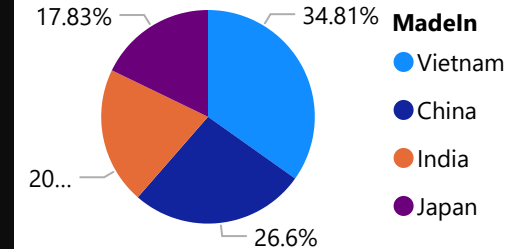
Sum of Revenue by SubCategory



Sum of Revenue by Year, Quarter and Month

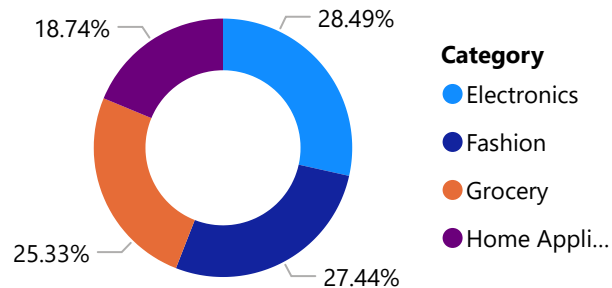


Sum of Revenue by Madeln

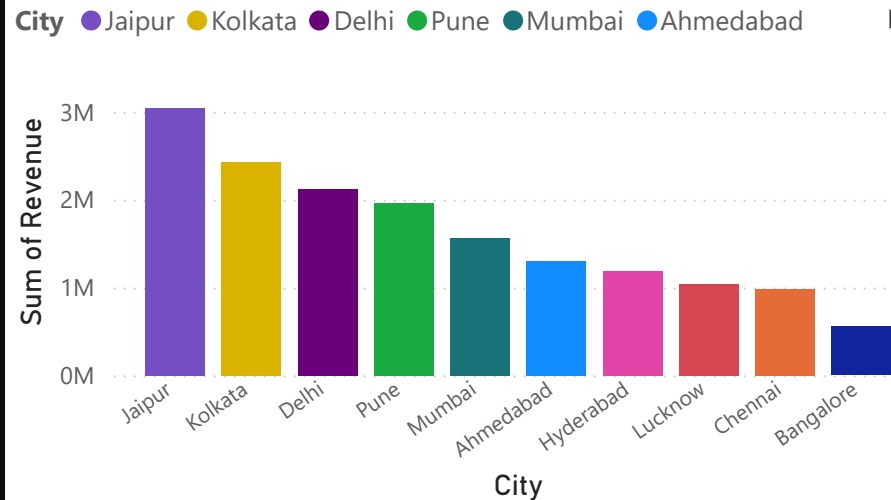


PaymentMode
☐ Cash on Delivery
☐ Credit Card
☐ Debit Card
☐ Net Banking
☐ UPI

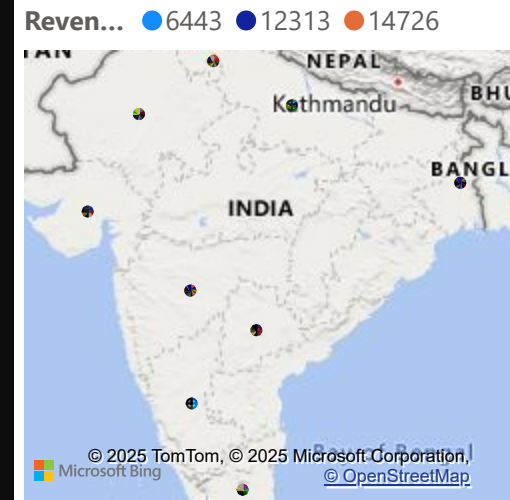
Sum of Revenue by Category



Sum of Revenue by City and City



State and Revenue



Occupation
☐ Business
☐ Doctor
☐ Engineer
☐ Student
☐ Teacher

StoreType
☐
☐ Franchise
☐ Outlet
☐ Retail