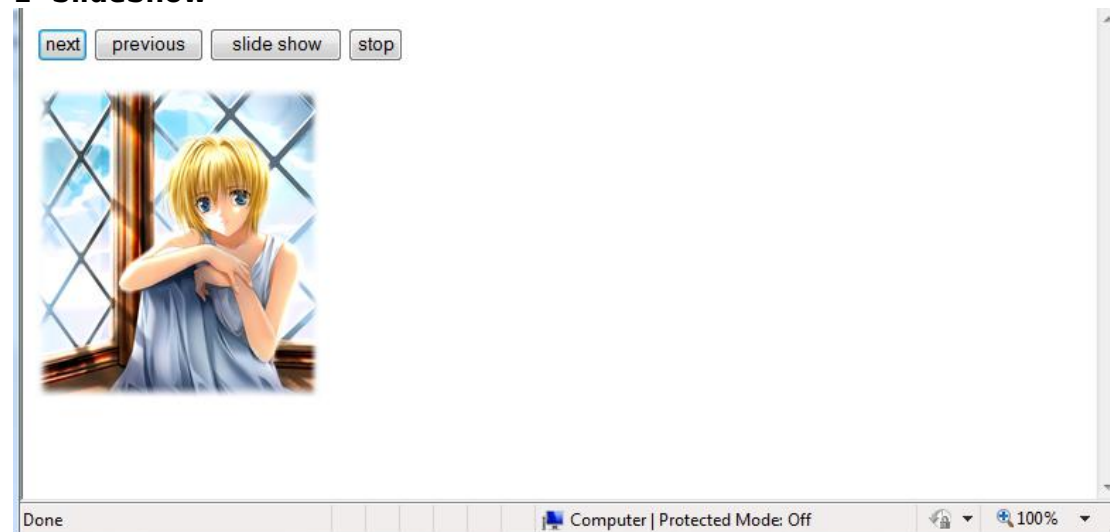


1- SlideShow



Next button: will navigate to next image

Previous button: will navigate to previous image

Slideshow: start sliding images

Stop: will stop slideshow action

2- Complete the Student form demo to achieve the following requirements.

Department: ☐ SD ☐ OS ☒ EL

StudentName

StudentGrade

Sort

Filter

Eman	0	
Ahmed	90	
Mona	50	

All validations should be with error messages not alerts



- 1- StudentName should not be empty, should not be repeated in table and always added to the table with first letter capitalized.
- 2- StudentGrade should be between 0:100 and use input text not number
- 3- Add filter dropDown List to filter table by Failed students (Grade<60) and success students (Grade>60)
- 4- Add Sort dropDown List to sort table by Name or by Grade

Note : Every logical Error seen will cost you -5 grades (so test your code carefully)

BONUS:
To Do List



To Do Organizer

Add

Done	Task	Delete
<input type="checkbox"/>	Practise JS More	
<input type="checkbox"/>	Go to Gym	

To Do Organizer

Add

Done	Task	Delete
<input checked="" type="checkbox"/>	Study Js Course	
<input type="checkbox"/>	Practise JS More	
<input type="checkbox"/>	Go to Gym	