

Amazon Sales Data Dashboard

34...

Sum of Orders

Sum of Amount by Occupation, State and Gender

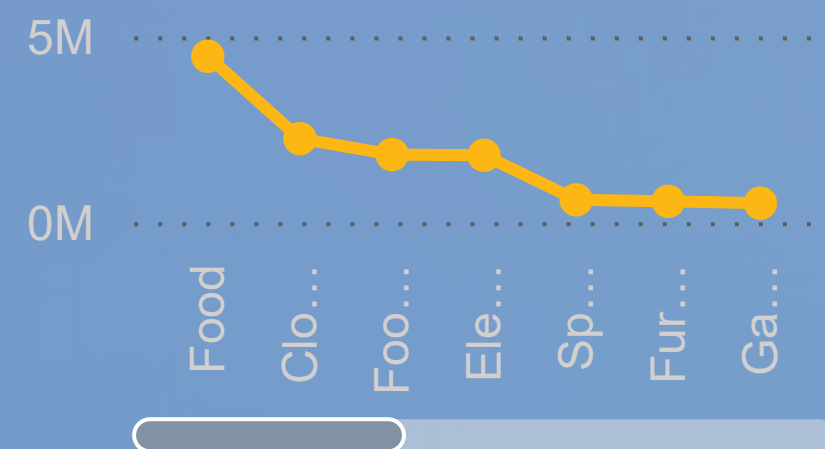
Uttar Prad...	Maharashtra		Delhi	Madh...	Hary...	B...
F	F	M	F	F	Kerala	
M	Karnataka	M	Andhra Pr...	Hima...	Gujarat	

Sum of Orders and Count of Gender by Occupation

3455✓

Count: 1400 (+145.28%)

Sum of Amount by Product_Category



Gender

M

Sum of Orders

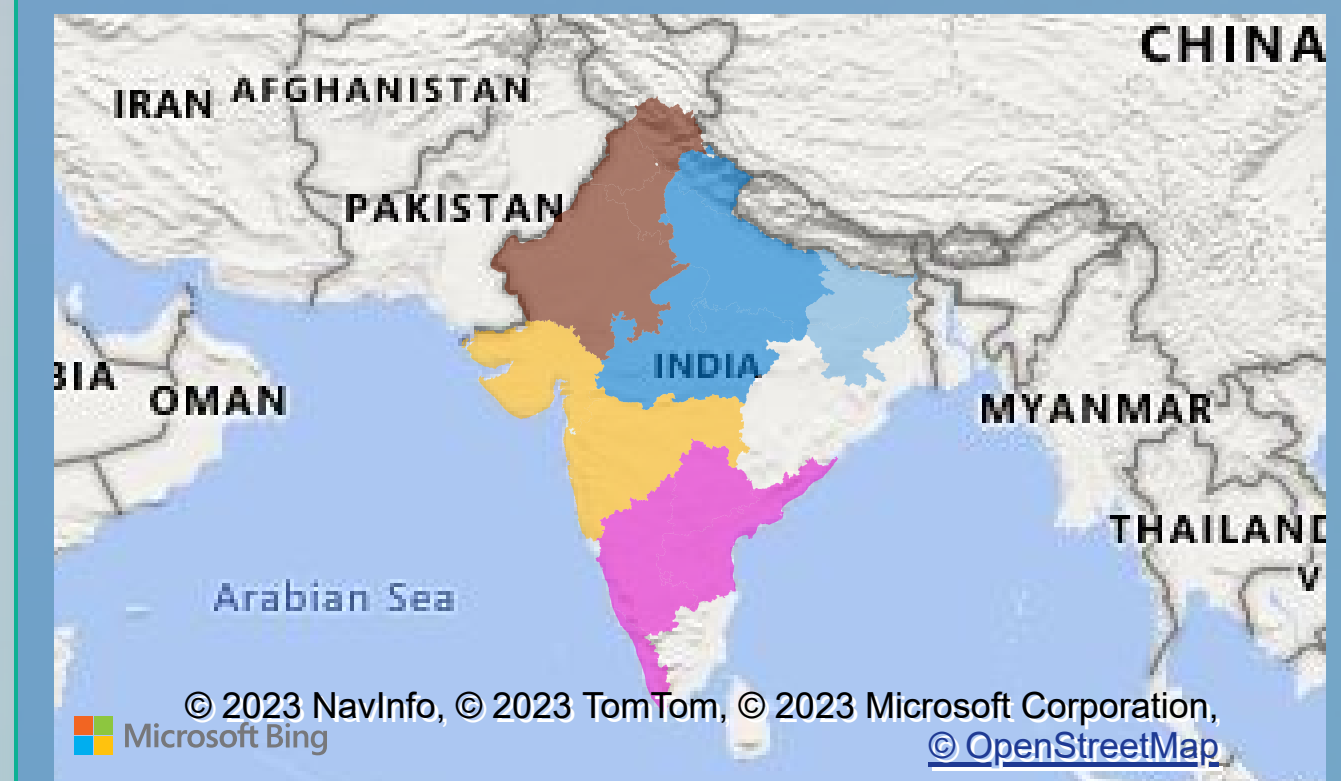
F
2403

50K

Sum of Age

State and Zone

Zone ● Central ● Eastern ● Northern ● Southern ▶



Sum of Orders by Product_Category

Prod...

● Clo...

● Food

● Ele...

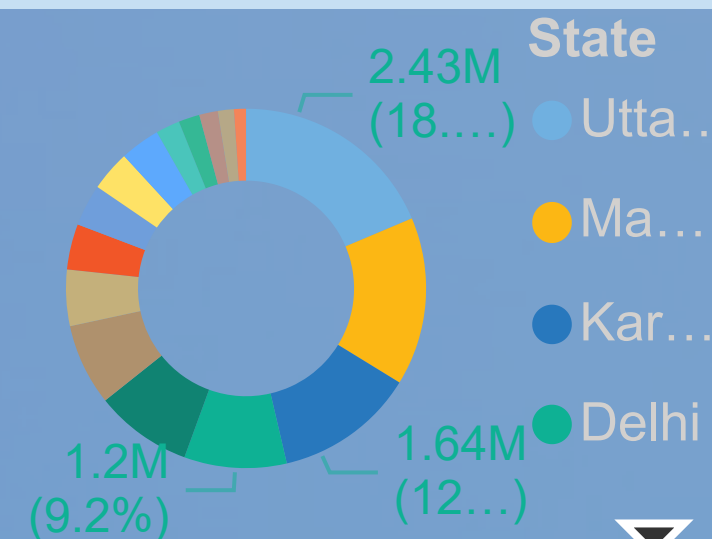
● Fo...

● Sp...

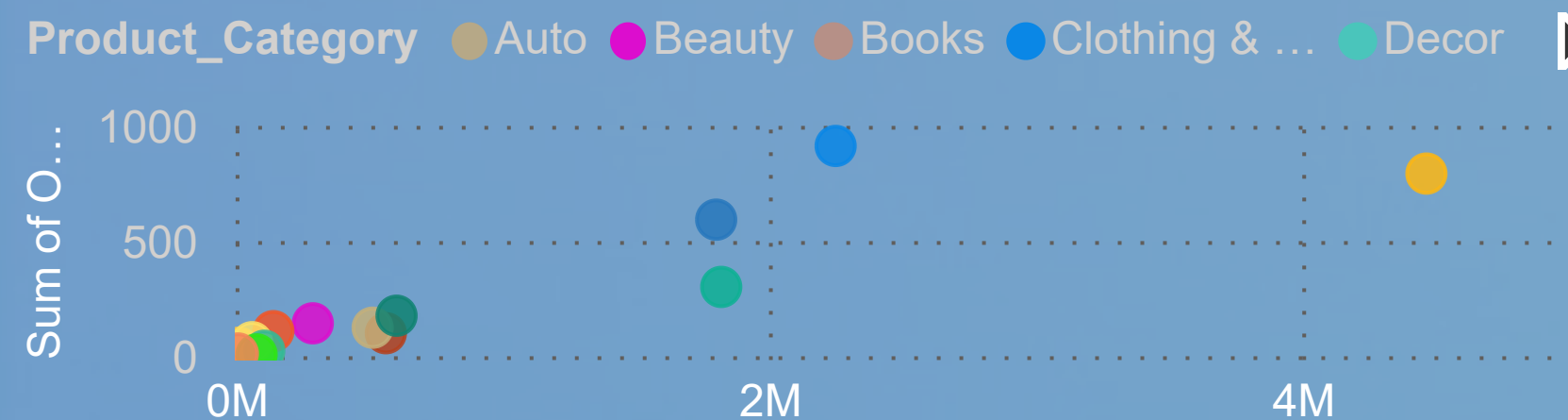
● Be...



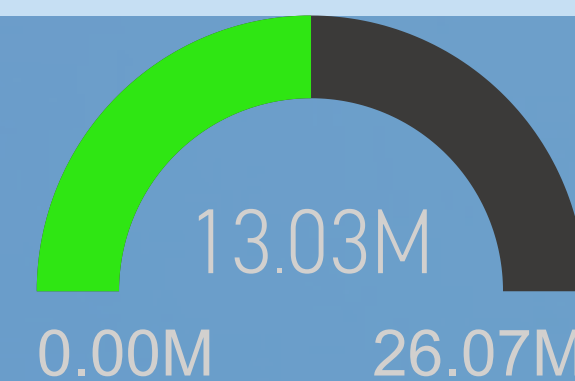
Sum of Amount by State



Sum of Amount and Sum of Orders by Occupation and Product_Category



Sum of Amount



Age Group Healthcare Total

0-17	122	122
55+	139	139
51-55	241	241
46-50	317	317
18-25	567	567
Total	3455	3455

Sum of Orders by State and Gender

Gender ● F ● M



Healthcare in Gender made up 68.80% of Sum of Amount.

Sum of Amount for F and M diverged the most when the Occupation was Healthcare,

Cust_name Occupation State

Aarushi	Healthcare	Karn
Aarushi	Healthcare	Uttar
Aastha	Healthcare	Uttar
Aayush	Healthcare	Delhi
Aayushi	Healthcare	Hary