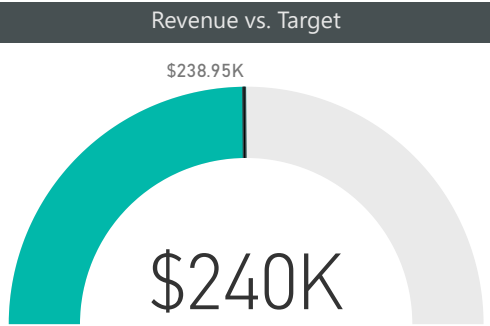
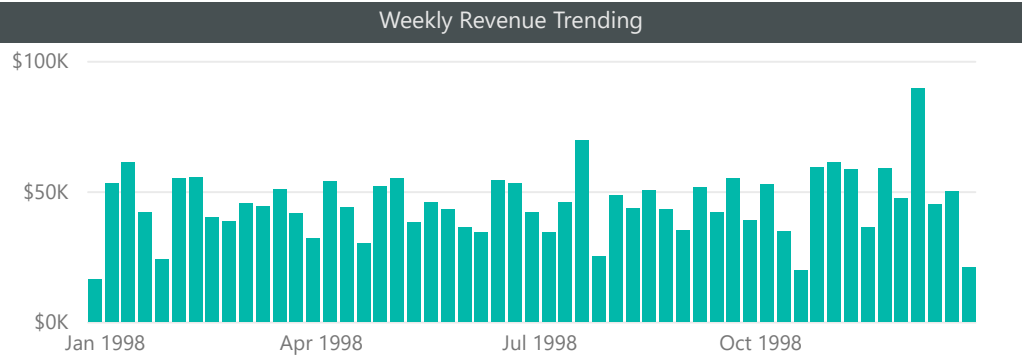
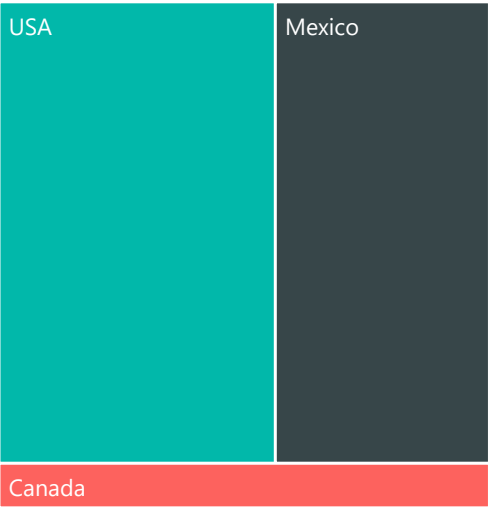


Product Brand	Total Transactions	Total Profit	Profit Margin	Return Rate
Hermanos	10,684	\$43,506	58.64%	0.47%
Ebony	10,476	\$40,708	59.81%	0.48%
Tell Tale	10,224	\$39,964	58.05%	0.50%
Tri-State	10,198	\$39,960	58.91%	0.55%
High Top	9,880	\$39,621	60.42%	0.50%
Nationeel	8,816	\$37,234	60.44%	0.59%
Best Choice	8,436	\$36,709	60.64%	0.40%
Horatio	8,390	\$35,474	58.42%	0.63%
Fort West	8,216	\$31,668	59.80%	0.49%
Fast	8,194	\$32,938	61.03%	0.54%
Sunset	7,906	\$28,036	60.45%	0.52%
Carrington	7,782	\$29,766	59.52%	0.39%
Red Wing	7,740	\$31,739	59.36%	0.53%
Big Time	7,632	\$31,120	60.20%	0.52%
Cormorant	7,488	\$31,499	61.60%	0.43%
Imagine	7,268	\$30,205	61.40%	0.53%
Super	7,236	\$27,736	60.59%	0.48%
Denny	7,168	\$32,030	58.02%	0.50%
High Quality	7,154	\$32,278	59.98%	0.57%
Golden	7,100	\$26,511	58.72%	0.44%
BBB Best	7,028	\$25,983	62.12%	0.40%
PigTail	6,934	\$23,235	60.68%	0.52%
Plato	6,704	\$25,497	63.55%	0.53%
Landslide	6,540	\$21,294	58.65%	0.49%
CDR	6,156	\$24,124	58.98%	0.55%
Better	5,646	\$18,359	61.15%	0.53%
Carlson	5,128	\$21,068	61.20%	0.49%
Pleasant	5,128	\$20,374	60.18%	0.46%
Just Right	5,116	\$18,567	59.54%	0.42%
Bravo	4,968	\$22,053	59.15%	0.41%
Total	2,27,336	\$8,99,253	59.94%	0.50%

- Select all
- (Blank)
- Canada
- Mexico

©2025 OSM ©2025 TomTom [Feedback](#)



store_country	Total Revenue	Total Transactions	Total Returns	Total Profit
Canada	\$19,258	2,918	42	\$11,596
Mexico	\$97,244	14,700	198	\$57,951
USA	\$1,23,820	19,032	256	\$73,818
Total	\$2,40,322	36,650	496	\$1,43,365