

Filter by City

Filter By Room Type

All

Elite

Revenue

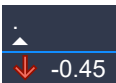
11.53M

RevPAR

3.09K

DSRN

934.00



↓ -0.04

↓ -0.04

Occupancy %

50.11%

ADR

13.17K

Realisation %

100.00%

↓ -0.1

↑ 0.00

→ 0.00

May 22

Jun 22

W 23

W 24

W 25

W 26

W 27

% Revenue by category



Trend by Key Metrics

● RevPAR ● ADR ● Occupancy %

10K

5K

W 23

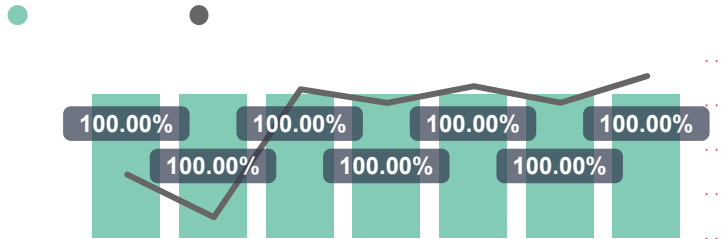
40%

20%

0%

3,087.17 50.11% 13,166.30 100.00%

Realisation % and ADR by Platform



booking_platform

property_id	First property_name	First city	Revenue	RevPAR	Occupancy %	ADR	DSRN	DBRN	DURN	Realisation %	Average Ratio
16558	Atliq Grands	Delhi	0M	3,780	54.55%	13,306	22	6.25	6	100.00%	
16559	Atliq Exotica	Mumbai	1M	4,105	61.59%	16,029	41	10.50	11	100.00%	
16560	Atliq City	Delhi	0M	2,261	44.85%	12,810	34	6.00	6	100.00%	
16561	Atliq Blu	Delhi	0M	4,029	59.38%	12,894	24	7.50	8	100.00%	
16562	Atliq Bay	Delhi	1M	3,091	47.09%	12,969	43	10.25	10	100.00%	
16563	Atliq Palace	Delhi	1M	3,838	57.24%	12,964	38	11.25	11	100.00%	
17558	Atliq Grands	Mumbai	1M	3,840	45.50%	15,675	50	12.25	12	100.00%	
17559	Atliq Exotica	Mumbai	0M	3,089	58.97%	16,065	39	7.50	8	100.00%	
17560	Atliq City	Mumbai	1M	3,052	43.89%	16,155	45	8.50	9	100.00%	
17561	Atliq Blu	Mumbai	0M	2,816	55.56%	15,594	36	6.50	7	100.00%	
17562	Atliq Bay	Mumbai	0M	2,219	35.83%	15,660	30	4.25	4	100.00%	
17563	Atliq Palace	Mumbai	1M	4,460	58.52%	15,698	44	12.50	13	100.00%	
17564	Atliq Seasons	Mumbai	1M	3,567	42.50%	15,853	40	9.00	9	100.00%	
18558	Atliq Grands	Hyderabad	0M	1,920	45.83%	9,216	30	6.25	6	100.00%	
18559	Atliq Exotica	Hyderabad	0M	1,928	40.91%	9,425	44	9.00	9	100.00%	
18560	Atliq City	Hyderabad	0M	2,122	57.50%	9,122	40	10.75	11	100.00%	
Total	Atliq Bay	Bangalore	12M	3,087	50.11%	13,166	934	219.00	219	100.00%	

Filter by p...

Filter by ...

Filter by ...

Filter by ...

Select or add data

Property by Key Metrics

16559	Atliq Exotica	Mumbai	4	65.92%
17559	Atliq Exotica	Mumbai	4	66.10%
16563	Atliq Palace	Delhi	4	66.40%
19562	Atliq Bay	Bangalore	4	65.81%
17561	Atliq Blu	Mumbai	4	66.28%
18562	Atliq Bay	Hyderabad	4	65.87%
17564	Atliq Seasons	Mumbai	2	44.62%
19559	Atliq Exotica	Bangalore	3	53.83%
16560	Atliq City	Delhi	3	53.70%
18561	Atliq Blu	Hyderabad	4	65.60%
17562	Atliq Bay	Mumbai	2	44.84%
18558	Atliq Grands	Hyderabad	3	53.45%
16558	Atliq Grands	Delhi	4	65.91%



AtliQ Hospitality Dashboard



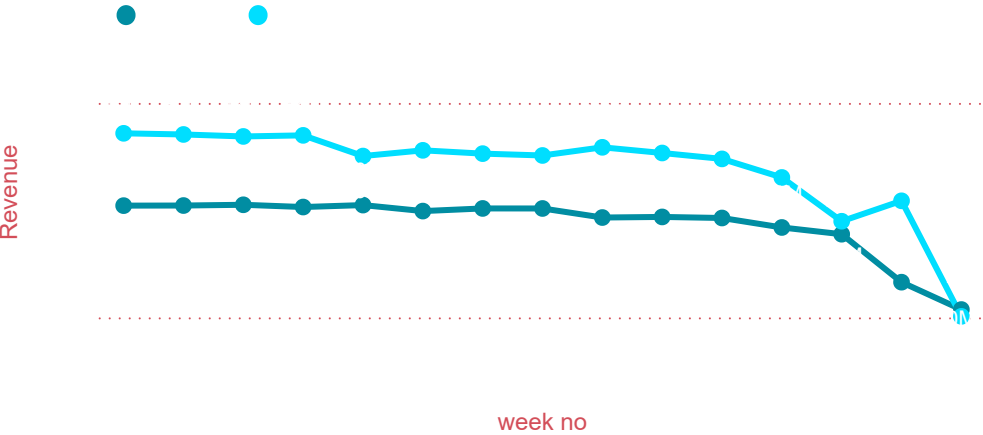
Booking % by Room class

Room class	Booking %
Elite	37
Standard	29
Premium	23
Presidential	12


Revenue by property name

Property name	Revenue (M)
Atliq Exotica	158
Atliq Palace	150
Atliq Bay	143
Atliq Blu	128
Atliq Seasons	128
Atliq City	106
Atliq Grands	33

Revenue by week no and category



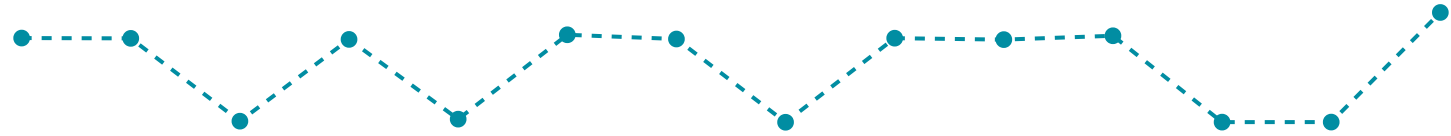
RevPAR by week no



DSRN by week no



Occupancy % by week no





Realisation % by week no

