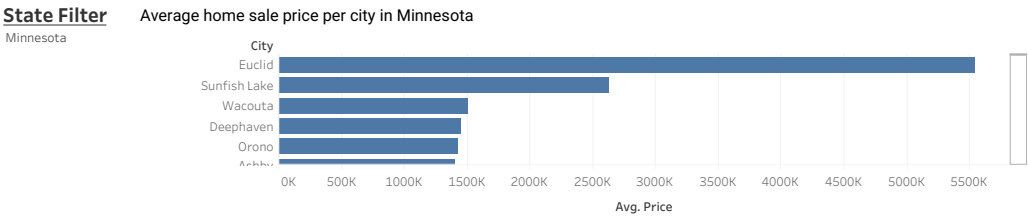


US Real Estate Data

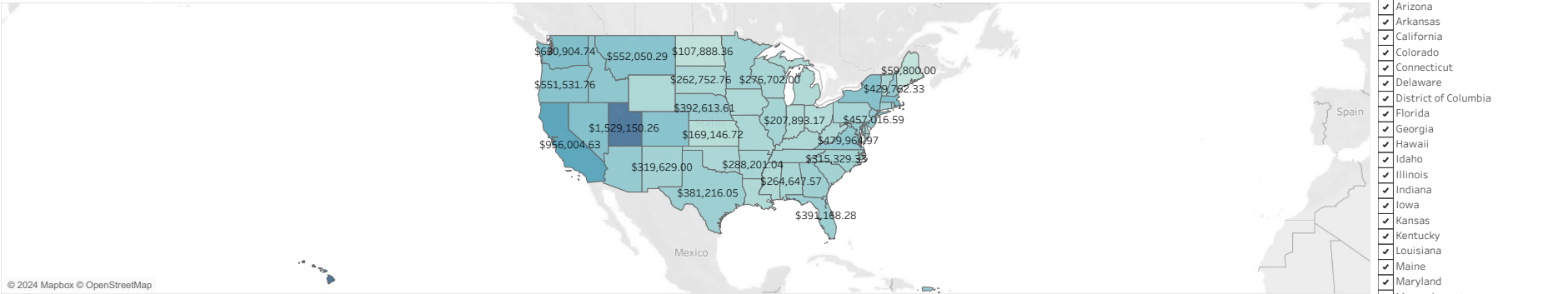
Average home sales
across the US

Total value of homes
sold per year

Average Sales Total in Minnesota
\$334,493



Average Sale Price per state



\$630,904.74

\$552,050.29

\$107,888.36

\$262,752.75

\$276,702.00

\$59,800.00

\$429,762.33

\$551,531.76

\$392,613.61

\$207,893.17

\$457,016.59

\$956,004.63

\$1,529,150.26

\$169,146.72

\$479,964.97

\$319,629.00

\$288,201.04

\$315,329.33

\$381,216.05

\$264,647.57

\$391,158.28

Spain

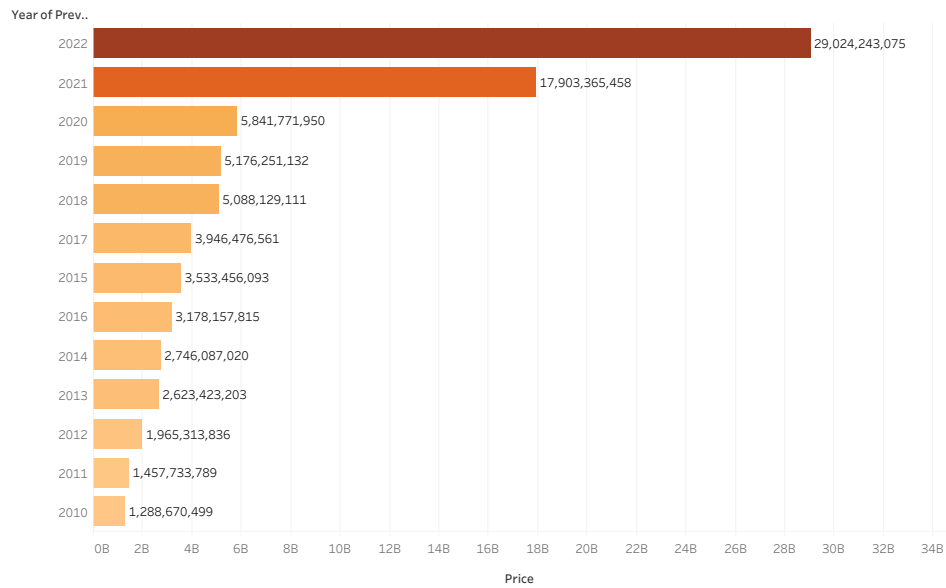
Mexico

© 2024 Mapbox © OpenStreetMap

US Real Estate Data

Average home sales across the US	Total value of homes sold per year
-------------------------------------	---------------------------------------

Total home sale value by year



Total home sale value by year (excluding covid)

