

Blowaud.com

Blockchain Wallets Audit

[Sign in](#)

[Log in](#)

Clickable – leads to main page

Pop ups with appropriate fields

Header and footer for all pages

Search button

Wallet/ICO Address/Name

Button

Leads to About page

Behind this link will be email

I need to be able to change addresses
Shall be present on all pages

Blockchain Wallets Analytics

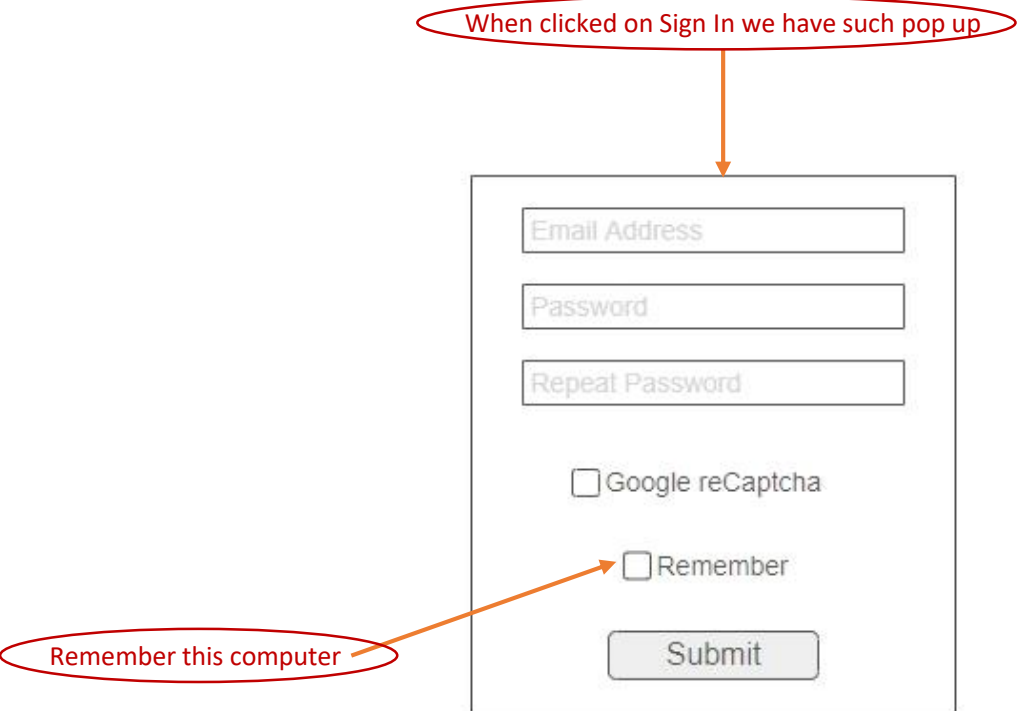
[About](#)

[Contact](#)

Tips

ETH 0x00000000000000000000000000000000
BTC 0x00000000000000000000000000000000

When clicked on Sign In we have such pop up



Email Address

Password

Repeat Password

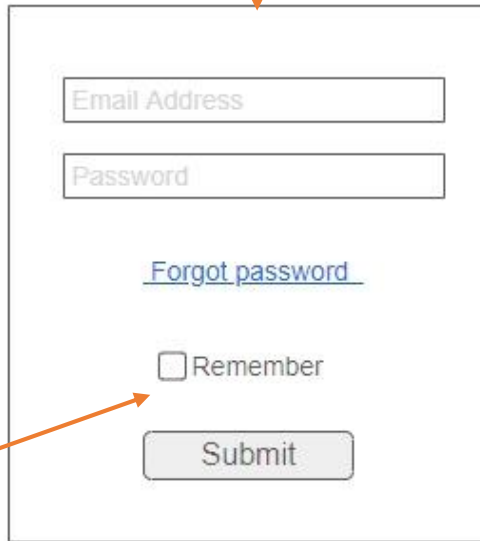
☐ Google reCaptcha

☐ Remember

Submit

Remember this computer

When clicked on Log In we have such pop up



A login popup form with a white background and a thin grey border. It contains two input fields: 'Email Address' and 'Password'. Below the password field is a blue link for 'Forgot password'. Underneath is a checkbox labeled 'Remember'. At the bottom is a grey 'Submit' button.

Email Address

Password

[Forgot password](#)

☐ Remember

Submit

Remember this computer

Blowaud.com

Blockchain Wallets Audit

[Watchlist](#)

[Log out](#)

~~[Account](#)~~

Only this has to be changed when logged in
This will redirect user to Watchlist page.

Button

Blockchain Wallets Analytics

[About](#)

[Contact](#)

Wallet Address



When user clicks it adds to watchlist and notifications pop up is opened. If not logged in, show pop up with "Please log in"

0x00

Wallets addresses are clickable and will redirect user to appropriate wallet.

ETH: 123

Tokens

Drop down with all tokens that this wallet holds

Tokens are clickable and will redirect user to appropriate smart contract address.

▼ TxHash	▼ From	▼ To	▼ What	▼ Quantity	▼ Date/Time	▼ Success
0x949dfd...	0x000000...	0x000000...	CAT	12	12.12.12 12:25:35	<input type="checkbox"/>
0x949dfd...	0x000000...	0x000000...	CAT	12	12.12.12 12:25:35	<input checked="" type="checkbox"/>
0x949dfd...	0x000000...	0x000000...	CAT	12	12.12.12 12:20:35	<input checked="" type="checkbox"/>
0x949dfd...	0x000000...	0x000000...	CAT	12	12.12.12 12:16:35	<input checked="" type="checkbox"/>
0x949dfd...	0x000000...	0x000000...	CAT	12	12.12.12 12:15:35	<input checked="" type="checkbox"/>
0x949dfd...	0x000000...	0x000000...	CAT	12	12.12.12 12:09:35	<input checked="" type="checkbox"/>
0x949dfd...	0x000000...	0x000000...	CAT	12	12.12.12 12:00:35	<input checked="" type="checkbox"/>

Wallet Address ☆


0x00

ETH: 123

When clicked dropdown list shows with all tokens (tickers) and their quantity. Opened list shall be over table with transactions.

Tokens	
OCN	100,000
OMG	100
FOTA	0.126

▼ TxHash	▼ From	▼ To	▼ What	▼ Quantity	▼ Date/Time	▼ Success
0x949dfd...	0x000000...	0x000000...	CAT	12	12.12.12 12:25:35	<input type="checkbox"/>
0x949dfd...	0x000000...	0x000000...	CAT	12	12.12.12 12:25:35	<input checked="" type="checkbox"/>
0x949dfd...	0x000000...	0x000000...	CAT	12	12.12.12 12:20:35	<input checked="" type="checkbox"/>
0x949dfd...	0x000000...	0x000000...	CAT	12	12.12.12 12:16:35	<input checked="" type="checkbox"/>
0x949dfd...	0x000000...	0x000000...	CAT	12	12.12.12 12:15:35	<input checked="" type="checkbox"/>
0x949dfd...	0x000000...	0x000000...	CAT	12	12.12.12 12:09:35	<input checked="" type="checkbox"/>
0x949dfd...	0x000000...	0x000000...	CAT	12	12.12.12 12:00:35	<input checked="" type="checkbox"/>

Wallet Address 
0x0000000000000000

ETH: 123

Tokens 

Notifications

☒ Without notifications

☐ When is sent

☐ When anything was sent from this wallet

☐ When of was sent

☐ When is received

☐ When of was received

Submit

▼ TxHash		Quantity	▼ Date/Time	▼ Success
0x949dfd...		2	12.12.12 12:25:35	<input type="checkbox"/>
0x949dfd...		2	12.12.12 12:25:35	<input checked="" type="checkbox"/>
0x949dfd...		2	12.12.12 12:20:35	<input checked="" type="checkbox"/>
0x949dfd...		2	12.12.12 12:16:35	<input checked="" type="checkbox"/>
0x949dfd...		2	12.12.12 12:15:35	<input checked="" type="checkbox"/>
0x949dfd...	0x000000...	12	12.12.12 12:09:35	<input checked="" type="checkbox"/>
0x949dfd...	0x000000...	12	12.12.12 12:00:35	<input checked="" type="checkbox"/>

Shall be checkboxes, so user could choose a couple of options. But if "Without notifications" is chosen, then other are disabled and vice versa.

Blowaud.com

Blockchain Wallets Audit

[Sign in](#)[Log in](#)

When user clicks it adds to watchlist and notifications pop up is opened. If not logged in, show pop up with "Please log in"

Smart Contract Address



0x00

Name

Ticker

Created

Date Time

Quantity

1000000

Wallets

10000

Transactions

25694669

[Website link](#)

I need to be able manually to add link

Two tabs. Wallets addresses are clickable and will redirect user to appropriate wallet.

Transactions		Wallets			
▼ TxHash	▼ From	▼ To	▼ Quantity	▼ Date/Time	▼ Success
0x949dfd...	0x000000...	0x000000...	12	12.12.12 12:25:35	<input type="checkbox"/>
0x949dfd...	0x000000...	0x000000...	12	12.12.12 12:20:35	<input checked="" type="checkbox"/>
0x949dfd...	0x000000...	0x000000...	12	12.12.12 12:18:35	<input checked="" type="checkbox"/>
0x949dfd...	0x000000...	0x000000...	12	12.12.12 12:17:35	<input checked="" type="checkbox"/>
0x949dfd...	0x000000...	0x000000...	12	12.12.12 12:10:35	<input checked="" type="checkbox"/>
0x949dfd...	0x000000...	0x000000...	12	12.12.12 12:05:35	<input checked="" type="checkbox"/>
0x949dfd...	0x000000...	0x000000...	12	12.12.12 12:00:35	<input checked="" type="checkbox"/>

Blockchain Wallets Analytics

[About](#)[Contact](#)

Smart Contract Address ☆

0x00

Name
Created
Quantity

Ticker
Date Time
1000000

Wallets 10000
Transactions 25694669
[Website link](#)

Sort by date,time

from to

Transactions		Wallets				
Wallet Address	Quantity	Tokens Sent	Tokens Received	Transactions Number		
				General	Sent	Received

Sort by date, time appears when wallets tab is active. When button clicked in the table below we shall see only results according to that timeframe

Sort by min/max number. Wallets addresses are clickable and will redirect user to appropriate wallet.

Have to be centered. Shall be checkboxes, so user could choose a couple of options. But if "Without notifications" is chosen, then other are disabled and vice versa.

sa.
0x000

Wallets	10000
Transactions	25694669
Website link	

	▼ Date/Time	▼ Success
	12.12.12 12:25:35	<input type="checkbox"/>
	12.12.12 12:20:35	<input checked="" type="checkbox"/>
	12.12.12 12:18:35	<input checked="" type="checkbox"/>
	12.12.12 12:17:35	<input checked="" type="checkbox"/>
	12.12.12 12:10:35	<input checked="" type="checkbox"/>
	12.12.12 12:05:35	<input checked="" type="checkbox"/>
	12.12.12 12:00:35	<input checked="" type="checkbox"/>

Watchlist

Blowaud.com

Blockchain Wallets Audit

Wallets and smart contract addresses are clickable and will redirect user to appropriate wallet or smart contract.

Has to be on the upper right corner

[Home](#) [Log out](#)

When starred address does some action that is checked in notifications popup such red dot (but smaller) appears near appropriate address and in browser sound (let's choose some default) is played

▼ Wallets	▼ Smart Contracts
0x97D312c5BD52F5Bdcf4311Ba36aAc30784906294	0xF3e014fE81267870624132ef3A646B8E83853a96
0x97D312c5BD52F5Bdcf4311Ba36aAc30784906294	0xF3e014fE81267870624132ef3A646B8E83853a96
0x97D312c5BD52F5Bdcf4311Ba36aAc30784906294	0xF3e014fE81267870624132ef3A646B8E83853a96
0x97D312c5BD52F5Bdcf4311Ba36aAc30784906294	0xF3e014fE81267870624132ef3A646B8E83853a96
0x97D312c5BD52F5Bdcf4311Ba36aAc30784906294	0xF3e014fE81267870624132ef3A646B8E83853a96
0x97D312c5BD52F5Bdcf4311Ba36aAc30784906294	0xF3e014fE81267870624132ef3A646B8E83853a96
0x97D312c5BD52F5Bdcf4311Ba36aAc30784906294	0xF3e014fE81267870624132ef3A646B8E83853a96
0x97D312c5BD52F5Bdcf4311Ba36aAc30784906294	0xF3e014fE81267870624132ef3A646B8E83853a96
0x97D312c5BD52F5Bdcf4311Ba36aAc30784906294	0xF3e014fE81267870624132ef3A646B8E83853a96
0x97D312c5BD52F5Bdcf4311Ba36aAc30784906294	0xF3e014fE81267870624132ef3A646B8E83853a96
0x97D312c5BD52F5Bdcf4311Ba36aAc30784906294	0xF3e014fE81267870624132ef3A646B8E83853a96
0x97D312c5BD52F5Bdcf4311Ba36aAc30784906294	0xF3e014fE81267870624132ef3A646B8E83853a96

Blockchain Wallets Analytics

[About](#)

[Contact](#)