

PIZZA SALES REPORT

JAN 2015 - DEC 2015

PIZZA CATEGORY

All

MONTH

1/1/2015

12/31/2015



\$817.86K

TOTAL REVENUE



\$38.31

AVG ORDER VALUE



21.35K

TOTAL ORDERS



49.57K

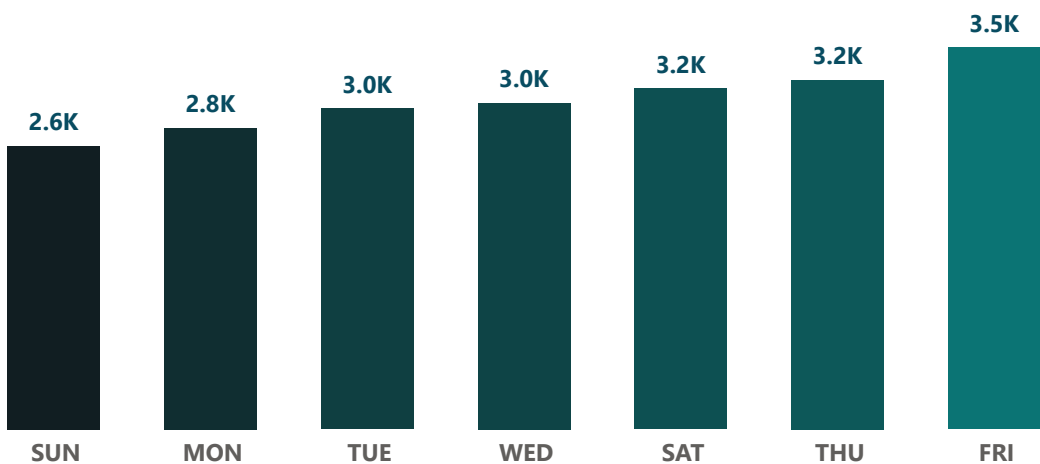
TOTAL SOLD

Clear all slicers

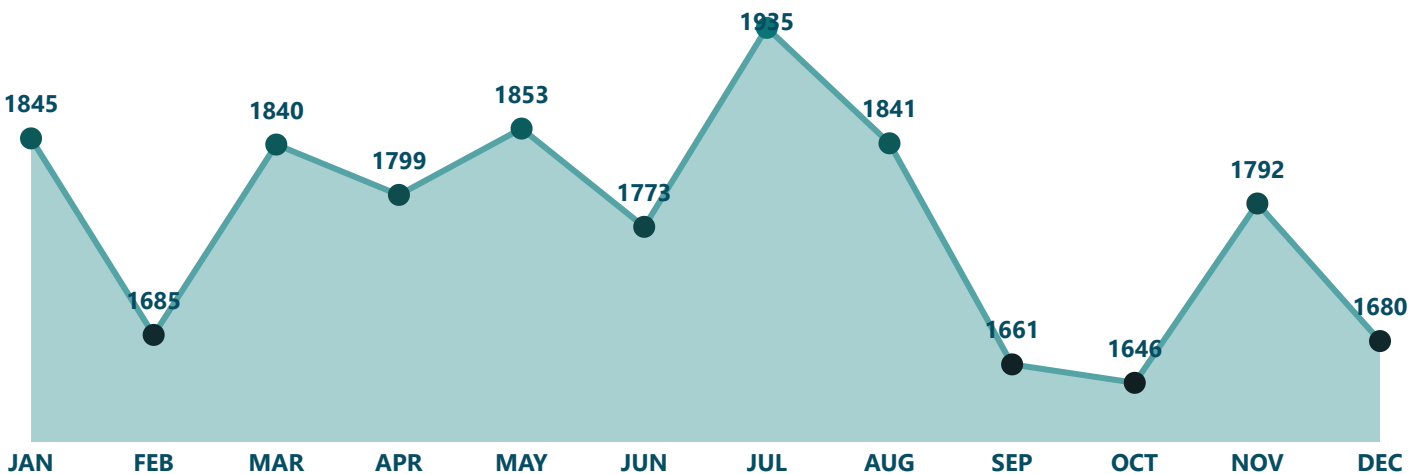
HOME

REPORT

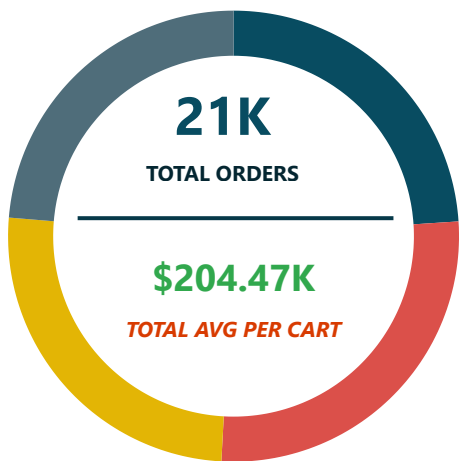
DAILY TREND FOR ORDER



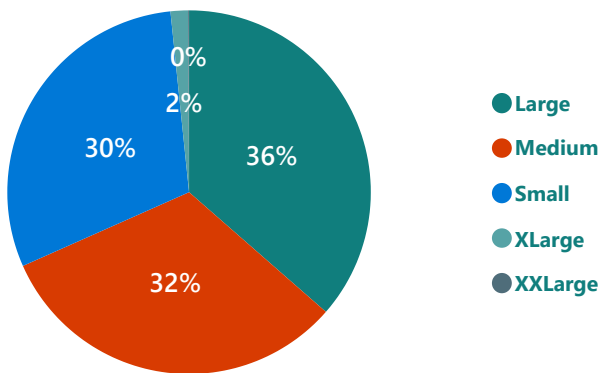
MONTHLY TREND FOR TOTAL ORDER



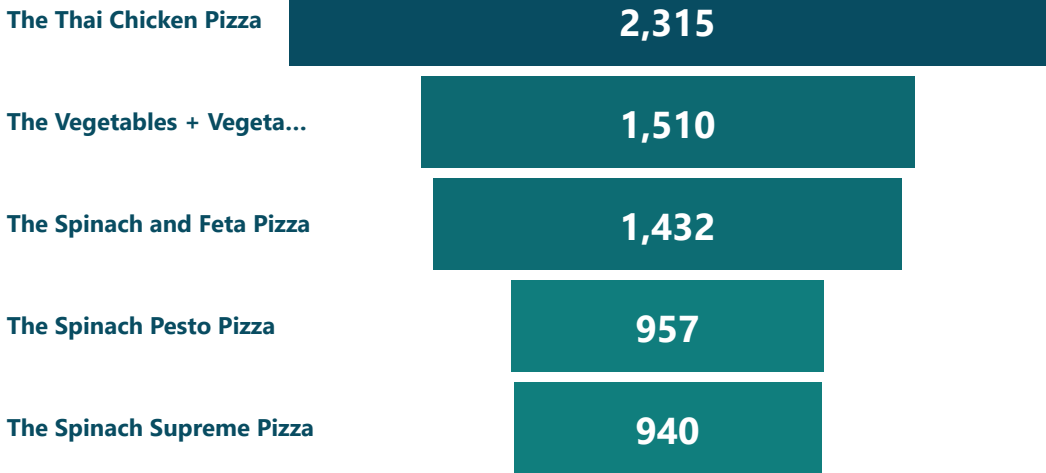
TOTAL SALE BY CATEGORIES



TOTAL SALE BY SIZE



TOP 5 BEST SELLING PIZZA



PIZZA SALES REPORT

JAN 2015 - DEC 2015

PIZZA CATEGORY

All

MONTH

1/1/2015

12/31/2015



\$817.86K

TOTAL REVENUE



\$38.31

AVG ORDER VALUE



21.35K

TOTAL ORDERS



49.57K

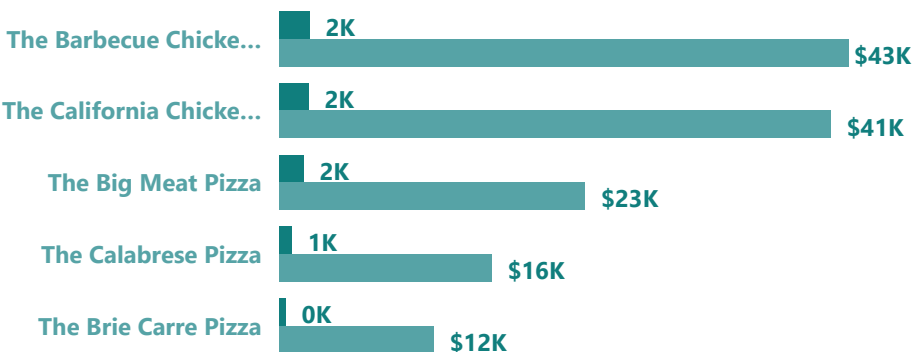
TOTAL SOLD

Clear all slicers

HOME

REPORT

BELOW 5 PIZZA SALE BY TOTAL REVENUE



BEST TIME FOR SALES



RUSH HOUR

TIME OF THE DAY Friday Monday Saturday Sunday Thursday Tuesday Wednesday

EVENING ORDER	4698	3173	4749	3468	3635	3386	3385
AFTERNOON ORDER	3029	2732	2398	2220	3224	2944	2886
MORNING ORDER	379	464	208	229	464	423	526
Total	8106	6369	7355	5917	7323	6753	6797

REPORT OF THE ANALYSIS

BEST MONTH OF THE YEAR

THEY WAS MAXIMUM ORDER ON THE MONTH OF JANUARY AND JULY

BEST DAYS OF THE WEEK

ORDERS ARE IN HIGHER NUMBERS ON WEEKEND FRIDAY AND SATURDAY

BUSIEST TIME OF THE DAY

THE BUSIEST TIME OF THE DAY IS IN THE EVENING. MORE SALES WAS MADE DOING THIS TIME

BEST PIZZA OF THE YEAR

THE PIZZA WITH THE HIGHEST SALES IS THE THAI CHICKEN PIZZA WITH TOTAL NUMBER OF 2,313 IN THE PARTICULAR YEAR