

HR Analysis

Avg. WSI %

33.84

Avg. Time to Hire - Days

35

Avg. Cost per Hire - USD

1.18K

Avg. Turnover %

18.21

Avg. Training Completion %

89.13

EmploymentType

- ☐ Contractor
- ☐ Permanent
- ☐ Temporary

JobLevel

- ☐ Junior
- ☐ Managerial
- ☐ Mid-level
- ☐ Senior

Gender

- ☐ Female
- ☐ Male

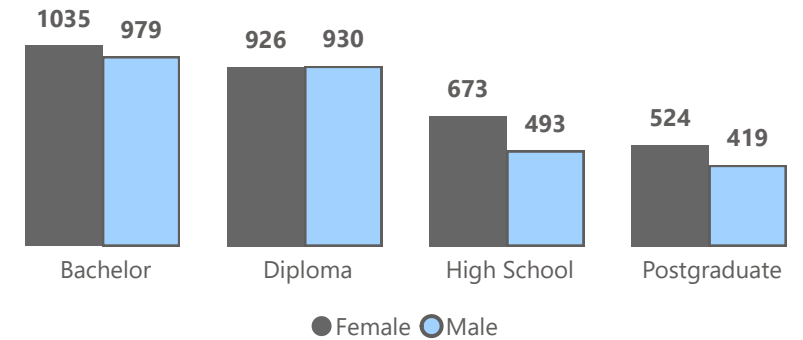
Department

All

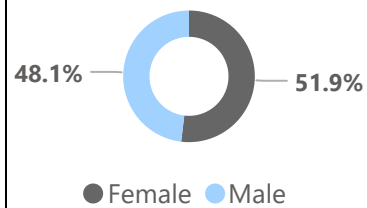
Avg. of Turnover by Department



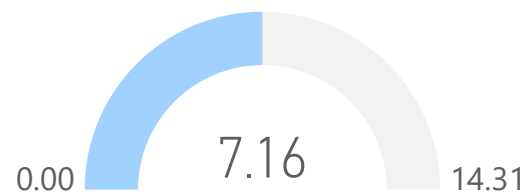
Absence Days by Education Level and Gender



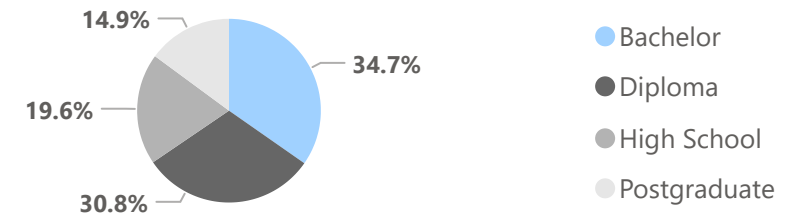
Gender Distribution



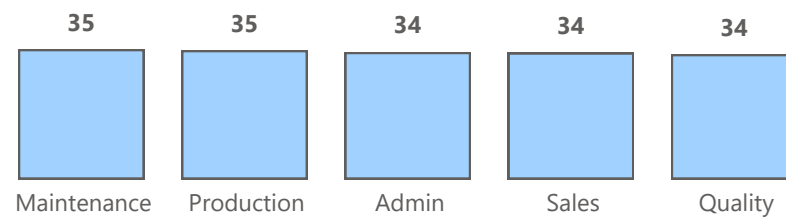
Avg. Engagement Score



Education Level Distribution



Avg. Time to Hire - Days by Department



Avg. Performance Score per Department

