

Nintendo®

Data from 01/01/2023 to 12/31/2024
Last Update: 01/29/2025

Region

- ☐ Selecionar tudo
- ☐ English
- ☐ Japanese
- ☐ Portuguese

E-commerce

- ☐ Selecionar tudo
- ☐ DigitalStore
- ☐ GameShop
- ☐ PlayWorld

#1 Best-Selling Game

New Super Mario Bros.



Total Products Sold

99

Total Sales

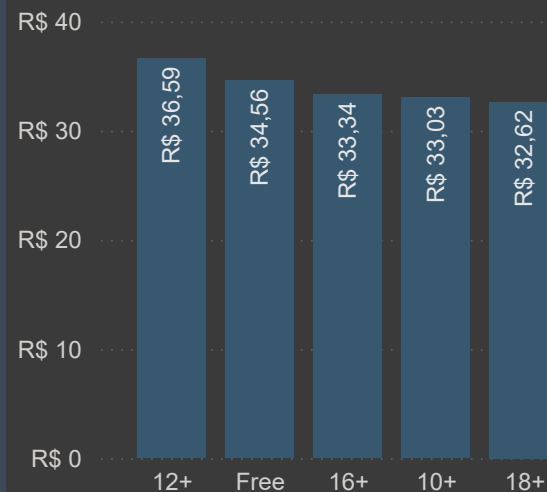
3,38 Mil

Total Sales by E-commerce

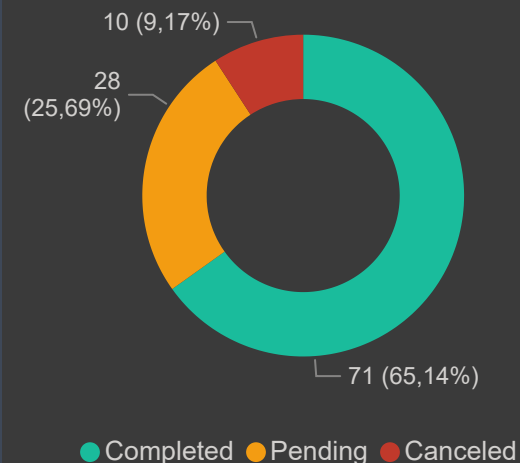
GameShop	37
PlayWorld	36
DigitalStore	26

Game Name	Soma de Stock Quantity	Soma de Total Price
New Super Mario Bros.	859	R\$ 31.425,92
The Legend of Zelda: Ocarina of Time 3D	779	R\$ 22.642,64
Pokémon Y	758	R\$ 20.091
Mario Kart DS	684	R\$ 27.926,15
Animal Crossing: New Leaf	631	R\$ 18.418,38
DOOM	578	R\$ 25.318,67
Pokémon Pearl	577	R\$ 22.027,17
Pokémon X	524	R\$ 20.399,04
Cuphead	501	R\$ 20.231,55
The Legend of Zelda: Breath of the Wild	448	R\$ 21.187,49
Dark Souls: Remastered	378	R\$ 19.233,36
Total	11341	R\$ 411.239,81

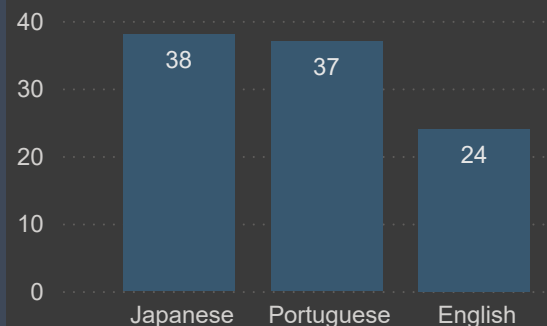
Average price by Age Rating



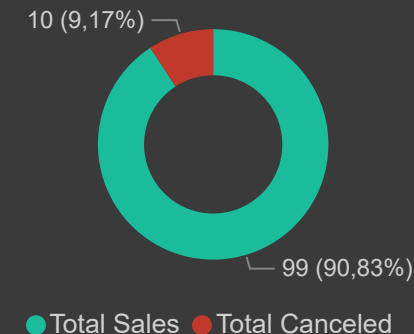
Total Operations by Order Status



Total Sales by Region



Total Sales x Total Canceled



Batch	Batch Frequency	Batch Pending Orders	Batch Completed Orders	Batch Total Stock
047	38	14	20	4
115	36	6	28	3
202	35	8	23	3
Total	109	28	71	10

Total Price by Publisher

